Project	IEEE 802.16 Broadband Wireless Access Working Group http://ieee802.org/16 >
Title	Terminology Change for H-ARQ MAP
Date Submitted	2004-08-20
Source(s)	Geunhwi Lim, Yong Change, Hong Sung Chang, JungWon Kim, TaeWon Kim Samsung Electronics Co. Ltd. geunhwi.lim@samsung.com
Re:	
Abstract	Terminology Change for H-ARQ MAP
Purpose	Adoption of proposed changes into P802.16d /D5-2004
Notice	This document has been prepared to assist IEEE 802.16. It is offered as a basis for discussion and is not binding on the contributing individual(s) or organization(s). The material in this document is subject to change in form and content after further study. The contributor(s) reserve(s) the right to add, amend or withdraw material contained herein.
Release	The contributor grants a free, irrevocable license to the IEEE to incorporate material contained in this contribution, and any modifications thereof, in the creation of an IEEE Standards publication; to copyright in the IEEE's name any IEEE Standards publication even though it may include portions of this contribution; and at the IEEE's sole discretion to permit others to reproduce in whole or in part the resulting IEEE Standards publication. The contributor also acknowledges and accepts that this contribution may be made public by IEEE 802.16.
Patent Policy and Procedures	The contributor is familiar with the IEEE 802.16 Patent Policy and Procedures (Version 1.0) http://ieee802.org/16/ipr/patents/policy.html , including the statement "IEEE standards may include the known use of patent(s), including patent applications, if there is technical justification in the opinion of the standards-developing committee and provided the IEEE receives assurance from the patent holder that it will license applicants under reasonable terms and conditions for the purpose of implementing the standard."
	Early disclosure to the Working Group of patent information that might be relevant to the standard is essential to reduce the possibility for delays in the development process and increase the likelihood that the draft publication will be approved for publication. Please notify the Chair <mailto:r.b.marks@ieee.org> as early as possible, in written or electronic form, of any patents (granted or under application) that may cover technology that is under consideration by or has been approved by IEEE 802.16. The Chair will disclose this notification via the IEEE 802.16 web site http://ieee802.org/16/ipr/patents/notices>.</mailto:r.b.marks@ieee.org>

1 Introduction

1.1 Problem

Several terms used in the H-ARQ MAP specification does not have consistency. This will lead a reader to a miss understanding of the spec. Here, we propose text changes to correct this.

1.2 Remedy

Table 1 Suggested Name Convention

Old Term	New Term
Normal subchannel	Diversity
H-ARQ MAP message	Compact MAP message
H-ARQ Compact xxx	Compact xxx
Compact DL-MAP IE for normal subchannel	Diversity Compact DL-MAP IE
Compact DL-MAP IE for band AMC	Band AMC Compact DL-MAP IE
Compact DL-MAP IE for safety	Safety Compact DL-MAP IE
Compact DL-MAP IE for DIUC	DIUC Compact DL-MAP IE
Compact DL-MAP IE format for H-ARQ ACK Bitmap	H-ARQ ACK Bitmap Compact DL-MAP IE
Compact DL-MAP IE for extension	Extension Compact DL-MAP IE
Compact UL-MAP IE for normal subchannel	Diversity Compact UL-MAP IE
Compact UL-MAP IE for band AMC	Band AMC Compact UL-MAP IE
Compact UL-MAP IE for safety	Safety Compact UL-MAP IE
Compact UL-MAP IE for UIUC	UIUC Compact UL-MAP IE
Compact UL-MAP IE for H-ARQ Region allocation	H-ARQ ACK Region Compact UL-MAP IE
Compact UL-MAP IE for CQICH Region allocation	CQICH Region Compact UL-MAP IE
Compact UL-MAP IE for extension	Extension Compact UL-MAP IE
DL-MAP Type	Type
UL-MAP Type	Type
No. Subchannels	Duration
Subchannels	Slots
Compact DL-MAP Type	Compact DL-MAP IE Type
Compact UL-MAP Type	Compact UL-MAP IE Type

2 Proposed Text

6.3.2.3.43 H-ARQ Compact MAP message

This section describes the H-ARQ Compact MAP message, which is designed for H-ARQ enabled SS. This IE shall only be used by a BS supporting H-ARQ, for SS supporting H-ARQ.

6.3.2.3.43.1 H-ARQ Compact MAP message format

The H-ARQ Compact MAP message format is presented in Table 86. This message includes Compact DL/ULMAP_IE and defines the access information for the downlink and uplink burst of H-ARQ enabled SS. This message shall be sent without a generic MAC header.

BS may broadcast multiple H-ARQ Compact MAP messages using multiple burst after the MAP message. Each HARQ MAP message should have a different modulation and coding rate. If the frame contains DCD or UCD message following the MAP message, the H-ARQ MAP should follow DCD or UCD message.

The DL-MAP_IEs in the MAP message describe the location and coding and modulation schemes of the bursts. The order of DLMAP_IEs in the MAP message and the bursts for H-ARQ Compact MAP messages is determined by the coding and modulation scheme of the burst. The burst for H-ARQ Compact MAP message with lower rate coding and modulation should be placed before other bursts for H-ARQ Compact MAP message.

The presence of the H-ARQ Compact MAP message format is indicated by the contents of the three most significant bits of the first data byte of a burst. These bytes overlay the HT and EC bits of a generic MAC header. When these bits are both set to 1 (an invalid combination for a standard header) and followed by 1 bits of 1, the Compact DL-MAP format is present.

Table 86—H-ARQ Compact MAP message format

Syntax	Size	Notes
H-ARQ MAP message format() {		
H-ARQ MAP Indicator = 111	3 bits	Set to 0b111
H-ARQ_UL-MAP appended	1 bit	
CRC appended	1 bit	
Map message length	9 bits	Length of H-ARQ MAP in bytes
DL IE count	6 bits	Number of DL IE in the burst
for (i=0; i < DL IE count; i++){		
Compact DL-MAP IE()	variable	
}		
If (Compact_UL-MAP appended ==1){		
while (map data remains) {		
Compact DL UL-MAP IE()	variable	
}		
}		
if !(byte boundary) {		
Padding nibble	4 bits	
}		
}		

H-ARQ MAP Indicator

The value of 0b111 means this message is a H-ARQ Compact MAP message

Compact UL-MAP appended

A value of 1 indicates a compact Compact UL-MAP is appended to the current compact Compact DL-MAP data structure CRC appended

A value of one indicates a CRC-32 value is appended to the end of the H-ARQ MAP data. The CRC is computed across all bytes of the H-ARQ MAP starting with the byte containing the H-ARQ MAP indicator through the last byte of the map as specified by the Map message length field. The

CRC calculation is the same as that used for standard MAC messages. A value of zero indicates that no CRC is appended.

MAP message length

This value specifies the length of the H-ARQ Compact MAP message beginning with the byte containing the H-ARQ MAP indicator and ending with the last byte of the H-ARQ Compact MAP message. The length includes the computed 32-bit CRC value if the CRC appended indicator is on.

DL IE count

This field holds the number of IE entries in the following list of DL-MAP IEs.

Table 87 and Table 88 represent the types of compact DL/UL MAP.

Table 87—Compact_DL-MAP IE Types

Compact DL-MAP IE Type	Description
0	Normal subchannel Diversity
1	Band AMC
2	Safety
3	DIUC
4	Format_Configuration_IE
5	H-ARQ_ACK_BITMAP_IE
6	reserved
7	Extension

Table 88—Compact_UL-MAP IE Types

Compact UL-MAP IE Type	Description
0	Normal subchannel Diversity
1	Band AMC
2	Safety
3	UIUC
4	H-ARQ_Region_IE
5	CQI_Region_IE
6	reserved
7	Extension

6.3.2.3.43.2 Format Configuration

Table 89 represents the format of Format_Configuration_IE that configures CID type, safety pattern, maximum logical bands and frame structure. The format should be set to default value at the start of each frame.

Table 89—Format configuration IE

Syntax	Size	Notes
Compact_DL-MAP_IE() {		
DL-MAP Type = 4	3 bits	Format_Configuration_IE
New Format Indication	1 bit	0 = Use the format configured by the latest Format_Configuration_IE 1 = New format
if (New Format Indication == 1) {		
CID Type	2 bits	00 = Normal CID 01 = RCID11 (default) 10 = RCID7 11 = RCID3
Safety Pattern	10 <u>5</u> bits	
Subchannel type for Band AMC		See Band AMC specification (8.4.6.3). 00 = Default type (default) 01 = 1x6 type 10 = 2x3 type 11 = 3x2 type
Max Logical Bands	2 bits	0 = 3 bands,

		1 = 6 bands,
		2 = 12 bands (default)
		3 = 24 bands
No. Symbols for Broadcast	4 <u>5</u> bits	No. Symbol, (default = 0)
No. Symbols for DL Band AMC	4 <u>6</u> bits	No. Symbol, (default = 0)
No. Symbols for UL Band AMC	4 <u>6</u> bits	No. Symbol, (default = 0)
}		
}		

New Format Indication

If this value set to 0, the format should be configured by the latest Format Configuration_IE in the previous frames. Otherwise, whole parameters in Format Configuration IE should be configured.

The configured parameters are valid for the following Compact_DL/UL_MAP_IE Compact DL/UL-MAP_IE. At the start of each frame all parameters are set to default values.

CID Type

This value specifies CID type used in the Compact_DL/UL-MAP_IE.

Safety Pattern

If this value is less than 16, the number of safety bins is 12 and the indices of allocated bins for safety are 16m+x, where x is the value of Safety Pattern and m=0...11. If this value is not less than 16, the number of safety bins is 24 and the indices of allocated bins for safety are 16m+x and 16m+(x'+8), where x'=x-16 and m=0...11.

Subchannel Type for Band AMC

This value specifies the subchannel type for Band AMC subchannel. See related PHY specification.

No. Symbols for Broadcast

This specifies the number of symbols allocated for Broadcast subchannel.

No. Symbols for DL Band AMC

This specifies the number of symbols allocated for DL Band AMC subchannel. The other DL symbols excluding the symbols for Broadcast and DL Band are allocated for the DL Normal subchannel Diversity.

No. Symbols for UL Band AMC

This specifies the number of symbols allocated for UL Band AMC subchannel. The other UL symbols excluding the symbols for UL Band are allocated for the UL Normal subchannel Diversity.

Max Logical Bands

This value specifies the maximum number of logical bands for Band AMC. The size of 3 fields (No. Selected Bands, Band BITMAP and Band Index) in the DL/UL-MAP_IE for Bands AMC depends on this value. Table 90 represents the fields in the DL/UL-MAP_IE and specific values.

Table 90—Field length for Band AMC MAP_IE

Logical Bands	24 Bands	12 Bands	6 Bands	3 Bands
Max Logical Bands	11	10	01	00
Nb-Band (# of bits for No.	4 bits	4 bits	4 bits	0 bits
Selected Bands)				
Nb-BITMAP (# of bits for	24 bits	12 bits	8 bits	4 bits
Band BITMAP)				
Nb-Index (# of bits for	8 bits	4 bits	4 bits	0 bits
Band Index)				

6.3.2.3.43.3 Reduced CID

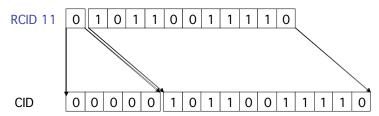
Figure 91 presents the format of reduced CID. BS may use reduced CID instead of basic CID or multicast CID to reduce the size of HARQ MAP message. The type of reduced CID is determined by BS considering the range of basic CIDs of SS connected with the BS and specified by the RCID_Type field of the Format Configuration IE.

The reduced CID is composed of 1 bit of prefix and n-bits of LSB of CID of SS. The prefix is set to 1 for the broadcast CID or multicast CID and set to 0 for basic CID. The reduced CID can not be used instead of transport CID, primary management CID or secondary management CID.

Figure 22 shows the decoding of reduced CID when the RCID Type is set to 3.

RDC11, RCID11

Prefix = 0, basic CID



Prefix = 1, Multicast or Broadcast CID

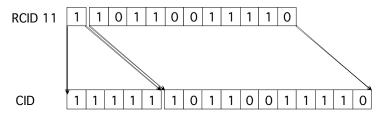


Table 91—RCID_IE format

rable 91—ROID_IL IOIIIIat	G.	3.T
Syntax	Size	Notes
RCID_IE () {		
if $(RCID_Type == 0)$ {		RCID_Type is specified in Format_Configuration IE
CID	16 bits	Normal CID
} else {		
Prefix	1 bit	For multicast, AAS, Padding & broadcast burst temporary disable RCID
$if (Prefix == 1){$		
RCID 11	11 bits	11 LSB of Multicast, AAS or Broadcast CID
} else {		
if $(RCID_Type == 1)$ {		
RCID 11	11 bits	11 LSB of Basic CID
} else if (RCID_Type == 2) {		
RCID 7	7 bits	7 LSB of Basic CID
} else if (RCID_Type == 3) {		
RCID 3	3 bits	3 LSB of Basic CID
}		
}		
}		
}		

CID

Normal 16 bits CID

Prefix

A value of one indicates that 11 bits RCID for broadcast and multicast follows the prefix. Otherwise, the n-bits RCID for basic CID follows the prefix. The value of n is determined by the RCID_Type field in Format_Configuration_IE.

RCID_n

n-bits LSB of CID

6.3.2.3.43.4 H-ARQ control IE

The format of HARQ_Control_IE HARQ Control_IE, which includes encoding/decoding information for HARQ enabled DL/UL bursts, is presented in Table 92. This IE shall be located in the compact DL/UL MAP_IE.

Table 92—H-ARQ_Control IE format

Syntax	Size	Notes
H-ARQ_Control_IE ()		
Prefix	1 bit	0 = Temporary disable H-ARQ
		1 = enable H-ARQ
if (Prefix $== 1$) {		
AI_SN	1 bit	H-ARQ ID Seq. No
SPID	2 bits	Subpacket ID
ACID	4 bits	H-ARQ CH ID
} else {		
reserved	3 bits	Shall be set to zero
}		
}		

Prefix

Indicates whether H-ARQ is enabled or not.

AI SN

Defines ARQ H-ARQ Identifier Sequence Number. This is toggled between '0' and '1' on successfully transmitting each encoder packet with the same ARQ H-ARQ channel.

SPID

Defines SubPacket ID, which is used to identify the four subpackets generated from an encoder packet.

ACID

Defines H-ARQ Channel ID, which is used to identify H-ARQ channels. Each connection can have multiple HARQ channels, each of which may have an encoder packet transaction pending.

6.3.2.3.43.5 CQICH Control IE

The format of COICH Control IE is presented in Table 93.

Table 93—H-ARQ CQICH Control IE format

Syntax	Size	Notes
CQICH Control IE () {	Size	TVOICS
CQICH indicator	1 bit	If the indicator is set to 1, the CQICH_Control IE follows.
if (CQICH indicator $== 1$) {		
Allocation Index	6 bits	Index to the channel in a frame the CQI report should be transmitted by the SS.
Period (p)	2 bits	A CQI feedback is transmitted on the CQI channels indexed by the (CQI Channel Index) by the SS in every $2p$ frames.
Frame offset	3 bits	The MSS starts reporting at the frame of which the number has the same 3 LSB as the specified frame offset. If the Current frame is specified, the MSS should start reporting in 8 frames
Duration (d)	4 bits	A CQI feedback is transmitted on the CQI channels indexed by the (CQI Channel Index) by the SS for 2(<i>d-1</i>) frames. If d is 0b0000, the CQICH is deallocated. If d is 0b1111, the MSS should report until the BS command for the MSS to stop.
} else {		
reserved	3 bits	Shall be set to zero
}		
}		

Allocation Index

It indicates its position from the start of the CQICH region.

Period

It informs the SS of the period of CQI reports.

Frame offset

It informs the SS of when to start. The SS starts reporting at the frame of which the number has the same 3 LSB as the specified frame offset. If the current frame is specified, the SS should start reporting in 8 frames.

Duration

It indicates when the SS should stop reporting unless the CQICH allocation is refreshed beforehand. If duration d == 0b0000, the BS is intended to de-allocate the CQICH. If d == 0b1111, the CQICH is allocated indefinitely and the SS should report until the BS commands the SS to stop, which happens it receives another MAP_IE with d =0b0000.

6.3.2.3.43.6 Compact DL-MAP IE

6.3.2.3.43.6.1 Diversity Compact DL-MAP IE for normal subchannel

The format of Compact DL MAP IE for normal subchannel is presented in Table 94.

Table 94—H-ARQ Diversity Compact DL-MAP IE format for normal subchannel

Syntax	Size	Notes
Compact_DL-MAP_IE () {		
DL-MAP Type =0	3 bits	
UL-MAP IE append	1 bit	
RCID_IE	variable	
NEP code	4 bits	Code of encoder packet bits (see 8.4.9.2.3.5)
NSCH code	4 bits	Code of allocated subchannels slots (see
		8.4.9.2.3.5)
H-ARQ_Control_IE	variable	
CQICH_Control_IE	variable	
if (UL-MAP <a append"="" href="mailto:IE">IE append) {		
NEP code for UL	4 bits	
NSCH code for UL	4 bits	
H-ARQ_Control_IE for UL	variable	
}		
}		

DL-MAP Type

This value specifies the type of the compact DL-MAP IE. A value of 0 indicates the Normal Subchannel.

UL-MAP IE append

A value of 1 indicates the uplink access information is appended to the end of the DL-MAP IE.

RCID IE

Represent the assignment of the IE.

NEP code, NSCH code

The combination of *NEP* code and *NSCH* code indicates the number of allocated subchannels slots and scheme of coding and modulation for the DL burst.

NEP code for UL, NSCH code for UL

The combination of NEP code and NSCH code indicates the number of allocated subchannels slots and scheme of coding and modulation for the UL burst

6.3.2.3.43.6.2 Band AMC Compact DL-MAP IE for Band AMC Subchannel

The format of Compact DL-MAP IE for Band AMC Subchannel is presented in Table 95.

Table 95—H-ARQ Band AMC Compact_DL-MAP IE format for band AMC

Size	Notes	
3 bits		
1 bit	Shall be set to zero	
variable		
4 bits	Code of encoder packet bits (see 8.4.9.2.3.5)	
4 bits	Code of allocated subchannels slots (see 8.4.9.2.3.5)	
Nb-Band bits	Number of bands, 0 = use BITMAP instead	
Nb-BITMAP bits	n-th LSB is 1 if n-th band is selected	
Nb-Index bits	Band selection.	
2 bits	Indicates the subchannel allocation mode. 00 = same number of subchannels slots for the selected bands 01 = different number of subchannels slots for the selected bands 10 = total number of subchannels slots for the selected bands determined by NSCH code and NEP code 11 = reserved	
2 bits	Shall be set to zero	
8 bits		
	If Nband is 0, band count is the number of '1' in Band BITMAP. Otherwise band count is Nband.	
8 bits		
variable		
variable		
	3 bits 1 bit variable 4 bits 4 bits Nb-Band bits Nb-BITMAP bits Nb-Index bits 2 bits 8 bits 8 bits	

DL-MAP Type

This value specifies the type of the compact Compact DL-MAP IE. A value of 1 indicates the Band AMC Subchannel.

RCID IE

Represent the assignment of the IE.

NEP code, NSCH code

The combination of *NEP* code and *NSCH* code indicates the number of allocated subchannels slots and scheme of coding and modulation for the DL burst.

Nband

Indicates the number of bands selected for the burst. If this value is set to 0, the Band BITMAP is used to indicate the number and the position of selected bands instead. The number of the maximum logical bands determines the length of this field.

Band BITMAP

This BITMAP is valid when Nband is 0. The n-th LSB of the Band BITMAP is set to 1 when the nth logical band is selected for the burst. If the number of the maximum logical bands is 12 then the length of the Band BITMAP is 12 bits. The band count is set to the number of '1's in the Band BITMAP. The number of the maximum logical bands determines the length of this field.

Band Index

This value indexes the selected band offset and is valid when Nband is larger than 0. The number of the maximum logical bands determines the length of this field.

Allocation Mode

This value indicates the subchannel allocation mode in the selected bands. The value is set to binary 00 when the same numbers of <u>subchannels slots</u> are allocated in the selected bands by the following field 'No. Subchannels <u>Duration</u>'. The value is set to 01 when different numbers of <u>subchannels slots</u> are allocated in each selected bands by the following fields "No. Subchannels <u>Duration</u>". The value is set to 10 when the total number of <u>subchannels slots</u> allocated in the selected bands is defined by *NSCH* code and *NEP* code. The <u>subchannels slots</u> fill from the bands with lowest index. The allocation mode variant is shown in Figure 23.

No. Subchannels Duration

This value indicates the number of subchannels slots allocated for this burst.

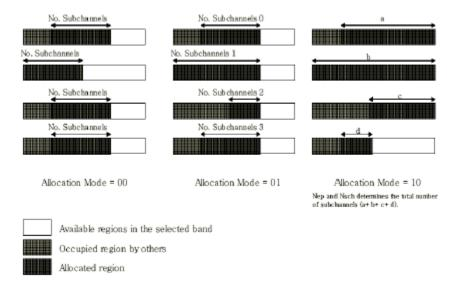


Figure 23—Subchannel allocation modes of Compact DL-MAP_IE for Band AMC

6.3.2.3.43.6.3 Safety Compact DL-MAP IE for safety subchannel

The format of Compact DL MAP IE for safety subchannel is presented in Table 96.

Table 96—H-ARQ Safety Compact_DL-MAP IE format for safety

Syntax	Size	Notes
Compact_DL-MAP_IE () {		
DL-MAP Type =2	3 bits	
UL-MAP IE append	1 bit	
RCID_IE	variable	
NEP code	4 bits	Code of encoder packet bits (see 8.4.9.2.3.5)
NSCH code	4 bits	Code of allocated subchannels slots (see 8.4.9.2.3.5)
BIN offset	8 bits	
H-ARQ_Control_IE	variable	
CQICH_Control_IE	variable	
if (UL-MAP IE_append) {		
NEP code for UL	4 bits	Code of encoder packet bits (see 8.4.9.2.3.5)
NSCH code for UL	4 bits	Code of allocated subchannels slots (see 8.4.9.2.3.5)
BIN offset for UL	8 bits	
H-ARQ_Control_IE for UL	variable	
}		
}		

DL-MAP Type

This value specifies the type of the compact Compact DL-MAP IE. A value of 2 indicates the Safety Subchannel.

RCID_IE

Represent the assignment of the IE.

NEP code, NSCH code

The combination of *NEP* code and *NSCH* code indicates the number of allocated subchannels slots and scheme of coding and modulation for the DL burst.

BIN Offset

The offset of the BIN allocated for this DL burst. See appropriate specification.

NEP code for UL, NSCH code for UL

The combination of *NEP* code and *NSCH* code indicates the number of allocated subchannels slots and scheme of coding and modulation for the UL burst.

BIN Offset for UL

The offset of the BIN allocated for this UL burst. See appropriate specification.

6.3.2.3.43.6.4 DIUC Compact DL-MAP IE for DIUC subchannel

The format of Compact DL MAP IE for DIUC subchannel is presented in Table 97.

Table 97—H-ARQ DIUC Compact_DL-MAP IE format for DIUC subchannel

Syntax	Size	Notes
Compact_DL-MAP_IE () {		
DL-MAP Type =3	3 bits	
reserved	1 bit	Shall be set to zero
DIUC	4 bits	
RCID_IE	variable	
No. Subchannels Duration	8 bits	The number of subchannels slots allocated by the
		IE
}		

DL-MAP Type

This value specifies the type of the compact Compact DL-MAP IE. A value of 3 indicates the DIUC type.

DIUC

This value indicates the usage of this burst.

RCID IE

Represent the assignment of the IE.

No. Subchannels Duration

This value indicates the number of subchannels slots allocated by the IE.

6.3.2.3.43.6.5 H-ARQ ACK BITMAP Compact DL-MAP IE for H-ARQ ACK BITMAP

The H-ARQ_ACK_Bitmap information for the H-ARQ enabled UL bursts is delivered through the Compact_DL-MAP_IE as shown in Table 98. The bit position in the bitmap is determined by the order of the H-ARQ enabled UL bursts in the UL-MAP. The frame offset between the UL burst and the H-ARQACK-BITMAP is specified by "H-ARQ_ACK_Delay for UL Burst" field in the DCD message.

For example, when a SS transmits a H-ARQ enabled burst at i-th frame and the burst is j-th H-ARQ enabled burst in the MAP, the SS should receive H-ARQ ACK at j-th bit of the BITMAP which is sent by the BS at i+(frame offset)-th frame.

Table 98—H-ARQ H-ARQ ACK BITMAP Compact_DL-MAP IE format for H-ARQ BITMAP

Syntax	Size	Notes
Compact_DL-MAP_IE () {		
DL-MAP Type =5	3 bits	
Reserved	1 bit	Shall be set to zero
BITMAP Length	4 bits	Length in Bytes
BITMAP	variable	
}		

Defines the type of Compact DL-MAP. If the type value is 5, the Compact DL-MAP is for H-ARQACK-BITMAP.

BITMAP Length

Specifies the length of the following BITMAP field.

BITMAP

Includes H-ARQ ACK information for H-ARQ enabled UL bursts. The size of BITMAP should be equal or larger than the number of H-ARQ enabled UL-bursts.

6.3.2.3.43.6.6 Extension Compact DL-MAP IE for extension

The format of Compact DL-MAP IE for extension is presented in Table 99.

Table 99—H-ARQ Extension Compact_DL-MAP IE format for extension

Syntax	Size	Notes
Compact_DL-MAP_IE() {		
DL-MAP Type =7	3 bits	
DL-MAP sub-type	5 bits	Extension sub type
Length	4 bits	Length of the IE in Bytes
Payload	variable	Sub-type dependent payload
}		

DL-MAP Type

This value specifies the type of the compact DL-MAP IE. A value of 7 indicates the extension type.

DL-MAP Sub-Type

This value specifies the sub-type of the **compact** Compact DL-MAP IE.

Length

This indicates the length of this IE in Bytes. If a SS can't recognize the DL-MAP Sub-Type, it skips the IE.

Payload

The payload depends on the value of DL-MAP Sub-Type. The length of payload is Length -1 Bytes.

6.3.2.3.43.7 UL-MAP IE

6.3.2.3.43.7.1 Diversity Compact UL-MAP IE for normal subchannel

The format of Compact UL MAP IE for normal subchannel is presented in Table 100.

Table 100—H-ARQ Diversity Compact UL-MAP IE format for normal subchannel

Syntax	Size	Notes
Compact_UL-MAP_IE() {		
UL-MAP Type =0	3 bits	
reserved	1 bit	Shall be set to zero
RCID_IE	variable	
NEP code	4 bits	Code of encoder packet bits (see 8.4.9.2.3.5)
NSCH code	4 bits	Code of allocated subchannels slots (see
		8.4.9.2.3.5)
H-ARQ_Control_IE	variable	
}		

UL-MAP Type

This value specifies the type of the compact UL-MAP IE. A value of 0 indicates the Normal Subchannel. RCID IE

Represent the assignment of the IE.

NEP code, NSCH code

The combination of *NEP* code and *NSCH* code indicates the number of allocated <u>subchannels</u> <u>slots</u> and scheme of coding and modulation for the UL burst.

6.3.2.3.43.7.2 Band AMC Compact UL-MAP IE for Band AMC Subchannel

The format of Compact UL-MAP IE for Band AMC Subchannel is presented in Table 101.

Table 101—H-ARQ Band AMC Compact_UL-MAP IE format for band AMC

Syntax	Size	Notes	
Compact_UL-MAP_IE () {			
UL-MAP Type =band	3 bits		
reserved	1 bit	Shall be set to zero	
RCID_IE	variable		
NEP code	4 bits	Code of encoder packet bits (see 8.4.9.2.3.5)	
NSCH code	4 bits	Code of allocated subchannels slots (see 8.4.9.2.3.5)	
Nband	Nb-Band bits	Indicates the number of selected bands. 0 = BITMAP indicates the number and offset of selected bands	
if (Nband == 0) {			
Band BITMAP	Nb-BITMAP bits	n-th LSB is 1 if n-th band is selected	
} else {			
for (i=0;i< Nband; i++)			
Band Index	Nb-Index bits	Band selection.	
}			
Allocation Mode	2 bits	Indicates the subchannel allocation mode. 00 = same number of subchannels slots for the selected bands 01 = different number of subchannels slots for the selected bands 10 = total number of subchannels slots for the selected bands determined by NSCH code 11 = reserved	
reserved	2 bits	Shall be set to zero	
if (Allocation Mode == 00){			
No. Subchannels Duration	8 bits		
} else if (Allocation Mode == 1){			
for (i=0;i< band count; i++)		If Nband is 0, band count is the number of '1' in Band BITMAP. Otherwise band count is Nband.	
No. Subchannels Duration	8 bits		
}			
H-ARQ_Control_IE	variable		
}			

UL-MAP Type

This value specifies the type of the compact Compact UL-MAP IE. A value of 1 indicates the Band AMC Subchannel.

RCID IE

Represent the assignment of the IE.

NEP code, NSCH code

The combination of *NEP* code and *NSCH* code indicates the number of allocated subchannels slots and scheme of coding and modulation for the UL burst.

Nband

Indicates the number of bands selected for the burst. If this value is set to 0, the Band BITMAP is used to indicate the number and the position of selected bands instead. The number of the maximum logical bands determines the length of this field.

Band BITMAP

This BITMAP is valid when Nband is 0. The n-th LSB of the Band BITMAP is set to 1 when the nth logical band is selected for the burst. If the number of the maximum logical bands is 12 then the length of the Band BITMAP is 12 bits. The band count is set to the number of '1's in the Band BITMAP. The number of the maximum logical bands determines the length of this field.

Band Index

This value indexes the selected band offset and is valid when Nband is larger than 0. The number of the maximum logical bands determines the length of this field.

Allocation Mode

This value indicates the subchannel allocation mode in the selected bands. The value is set to binary 00 when the same numbers of <u>subchannels slots</u> are allocated in the selected bands by the following field 'No. Subchannels <u>Duration</u>'. The value is set to 01 when different numbers of <u>subchannels slots</u> are allocated in each selected bands by the following fields "No. Subchannels <u>Duration</u>". The value is set to 10 when the total number of <u>subchannels slots</u> allocated in the selected bands is defined by *NSCH* code and *NEP* code. The <u>subchannels slots</u> fill from the bands with lowest index. The allocation mode variant is shown in Figure 23.

No. Subchannels-Duration

This value indicates the number of subchannels slots allocated for this burst.

6.3.2.3.43.7.3 Safety Compact UL-MAP IE for safety subchannel

The format of Compact UL MAP IE for safety subchannel is presented in Table 96.

Table 102—H-ARQ Safety Compact_UL-MAP IE format for safety

Syntax	Size	Notes
Compact_UL-MAP_IE() {		
UL-MAP Type =2	3 bits	
reserved	1 bit	Shall be set to zero
RCID_IE	variable	
NEP code	4 bits	Code of encoder packet bits (see 8.4.9.2.3.5)
NSCH code	4 bits	Code of allocated subchannels slots (see
		8.4.9.2.3.5)
BIN offset	8 bits	
H-ARQ_Control_IE	variable	
}		

UL-MAP Type

This value specifies the type of the compact Compact UL-MAP IE. A value of 2 indicates the Safety Subchannel.

RCID IE

Represent the assignment of the IE.

NEP code, NSCH code

The combination of *NEP* code and *NSCH* code indicates the number of allocated subchannels slots and scheme of coding and modulation for the UL burst.

BIN Offset

The offset of the BIN allocated for this UL burst.

6.3.2.3.43.7.4 UIUC Compact UL-MAP IE for UIUC subchannel

The format of Compact UL MAP IE for UIUC subchannel is presented in Table 97.

Table 103—H-ARQ UIUC Compact_UL-MAP IE format for UIUC subchannel

Syntax	Size	Notes
Compact_UL-MAP_IE() {		
UL-MAP Type =4	3 bits	

reserved	1 bit	Shall be set to zero
UIUC	4 bits	
RCID_IE	variable	
No. Subchannels Duration	8 bits	The number of subchannels allocated by the
		IE .
}		

UL-MAP Type

This value specifies the type of the compact UL-MAP IE. A value of 3 indicates the UIUC type.

This value indicates the usage of this burst.

RCID IE

Represent the assignment of the IE.

No. Subchannels Duration

This value indicates the number of subchannels slots allocated by the IE.

6.3.2.3.43.7.5 H-ARQ ACK Region Compact UL-MAP IE for H-ARQ Region allocation

The H-ARQ ACK region information is delivered through the Compact_UL-MAP_IE as shown in Table 104. SS sends ACK information for H-ARQ enabled DL bursts in the H-ARQ region specified by the IE.

The subchannels in the H-ARQ region are divided into two half-subchannels. The first half-subchannel is composed of first, third and fifth tiles and the second half-subchannel is composed of second, fourth and sixth tiles. In the H-ARQ Region, the 2n-th half-subchannel is the first half-subchannel and the (2n+1)-th half-subchannel is the second half-subchannel of the n-th subchannel.

The H-ARQ enabled SS that receives H-ARQ DL burst at i-th frame should transmit ACK signal through the half-subchannel in the H-ARQ region at (i+j)-th frame. The frame offset 'j' is defined by the "H-ARQ ACK Delay for DL Burst" field in the UCD message. The half-subchannel offset in the H-ARQ Region is determined by the order of H-ARQ enabled DL burst in the H-ARQ MAP. For example, when a SS receives a H-ARQ enabled burst at i-th frame and the burst is n-th H-ARQ enabled burst in the H-ARQ MAP, the SS should transmit H-ARQ ACK at n-th half-subchannel in H-ARQ Region that is allocated by the BS at the (i+j)-th frame.

Table 104—H-ARQ H-ARQ ACK Region Compact UL-MAP IE format for H-ARQ Region allocation

Syntax	Size	Notes
Compact_UL-MAP_IE () {		
UL-MAP Type =4	3 bits	
H-ARQ Region Change Indication	1 bit	0: no region change 1: region changed
if (H-ARQ Region Change Indication == 1) {		
OFDMA Symbol offset	8 bits	
Subchannel offset	8 bits	
No. OFDMA Symbols	8 bits	
No. Subchannels	8 bits	
}		
}		

UL-MAP Type

Defines the type of Compact UL-MAP. If the type value is 4, the Compact UL-MAP is for H-ARQ Region allocation.

H-ARQ Region Change Indication

Indicates whether the region for H-ARQ ACK is changed or not.

OFDMA Symbol offset Subchannel offset No. OFDMA Symbols No. Subchannels Specify the start symbol offset, the start subchannel offset, the number of allocated symbols and the number of subchannels for the H-ARQ acknowledgement region respectively.

6.3.2.3.43.7.6 CQl Region Compact UL-MAP IE for CQl Region allocation

The CQI region information is delivered through the Compact_UL-MAP_IE as shown in Table 105. SS sends CQI report in CQI region.

Table 105—H-ARQ CQI Region Compact UL-MAP IE format for CQI Region allocation

Syntax	Size	Notes
Compact_UL-MAP_IE() {		
UL-MAP Type =5	3 bits	
CQI Region Change Indication	1 bit	0: no region change 1: region changed
if (CQI Region Change Indication == 1) {		
OFDMA Symbol offset	8 bits	
Subchannel offset	8 bits	
No. OFDMA Symbols	8 bits	
No. Subchannels	8 bits	
}		
}		

UL-MAP Type

Defines the type of Compact UL-MAP. If the type value is 5, the Compact UL-MAP is for CQI Region allocation.

CQI Region Change Indication

Indicates whether the region for CQI is changed or not.

OFDMA Symbol offset

Subchannel offset

No. OFDMA Symbols

No. Subchannels

Specify the start symbol offset, the start subchannel offset, the number of allocated symbols and the number of subchannels for the CQI report region respectively.

6.3.2.3.43.7.7 Extension Compact UL-MAP IE for extension

The format of Compact UL MAP IE for extension is presented in Table 106.

Table 106—H-ARQ Extension Compact_UL-MAP IE format for extension

Syntax	Size	Notes
Compact_UL-MAP_IE() {		
UL-MAP Type =7	3 bits	
UL-MAP sub-type	5 bits	Extension sub type
Length	4 bits	Length of the IE in Bytes
Payload	variable	Sub-type dependent payload
}		

UL-MAP Type

This value specifies the type of the compact UL-MAP IE. A value of 7 indicates the extension type.

UL-MAP Sub-Type

This value specifies the sub-type of the compact UL-MAP IE.

Length

This indicates the length of this IE in Bytes. If a SS can't recognize the UL-MAP Sub-Type, it skips the IE.

Payload

The payload depends on the value of UL-MAP Sub-Type. The length of payload is Length -1 bytes.