Project	IEEE 802.16 Broadband Wireless Access Working Group <http: 16="" ieee802.org=""></http:>
Title	Fixes for Network Entry Flow Charts
Date Submitted	2007-02-25
Source(s)	Nadav Lavi et alVoice: +97236457834Alvarion Ltd.Fax: [Fax Number][Address Line 1][mailto:Nadav.lavi@alvarion.com][Address Line 2]
Re:	IEEE Std 802.16-2004/Cor2/D2
Abstract	Fixes for Network Entry Flow Charts in 802.16-2004/Cor2/D1
Purpose	For the review in 802.16 Maint TG
Notice	This document has been prepared to assist IEEE 802.16. It is offered as a basis for discussion and is not binding on the contributing individual(s) or organization(s). The material in this document is subject to change in form and content after further study. The contributor(s) reserve(s) the right to add, amend or withdraw material contained herein.
Release	The contributor grants a free, irrevocable license to the IEEE to incorporate material contained in this contribution, and any modifications thereof, in the creation of an IEEE Standards publication; to copyright in the IEEE's name any IEEE Standards publication even though it may include portions of this contribution; and at the IEEE's sole discretion to permit others to reproduce in whole or in part the resulting IEEE Standards publication. The contributor also acknowledges and accepts that this contribution may be made public by IEEE 802.16.
Patent Policy and Procedures	The contributor is familiar with the IEEE 802.16 Patent Policy and Procedures < <u>http://ieee802.org/16/ipr/patents/policy.html></u> , including the statement "IEEE standards may include the known use of patent(s), including patent applications, provided the IEEE receives assurance from the patent holder or applicant with respect to patents essential for compliance with both mandatory and optional portions of the standard." Early disclosure to the Working Group of patent information that might be relevant to the standard is essential to reduce the possibility for delays in the development process and increase the likelihood that the draft publication will be approved for publication. Please notify the Chair < <u>mailto:chair@wirelessman.org></u> as early as possible, in written or electronic form, if patented technology (or technology under patent application) might be incorporated into a draft standard being developed within the IEEE 802.16 Working Group. The Chair will disclose this notification via the IEEE 802.16 web site < <u>http://ieee802.org/16/ipr/patents/notices></u> .

Fixes for Network Entry Flow Charts

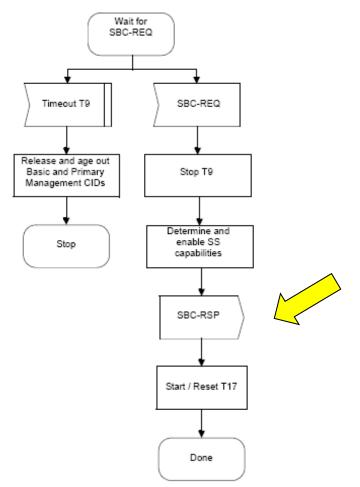
Nadav Lavi, Vladimir Yanover, Yonah Lasker Alvarion Ltd. Kevin Nguyen BECEEM Communication Inc. Maggi Giovanni Siemens Lei Wang, Erik Colban Nextwave Yerang Hur Posdata

Problem definition

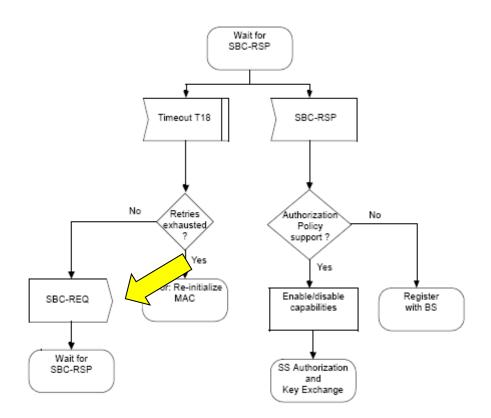
The following problems were identified in SBC and REG transactions:

There is an unclear definition of how to handle expiration of T9 in the BS side in SBC transaction, and expiration of T17 in the BS side in REG transaction. The condition for "Release and age-out connections" is unclear and not well defined. In addition, this action is local to the BS and thus remains unknown to the SS. We suggest that the BS would send unsolicited RNG-RSP message with Abort instruction when these timers expire. The current Network Entry flow chart cannot handle retransmission, either due to processing delays or message drop. After the BS transmits a response message, it will proceed directly to the next state in the Network Entry flow and thus cannot handle a retransmission of request by the SS; this would cause the Network Entry procedure to end in failure. For example, the following flow chart (Figure 67 in 802.16e-2005) shows that BS sends SBC-RSP.

There is an ambiguity as to whether or not the BS must send an RNG-RSP message with status success when there are no corrections, or if it can just send a CDMA_Allocation_IE.



If the SS does not receive SBC-RSP within T18 timeout, it will retransmit the SBC-REQ (Figure 66).



However after sending SBC-RSP, the BS proceeds directly to the registration step. The corresponding flow chart (Figure 70) does not contain any state where a retransmission of SBC-REQ can be received and processed. This is just an example of one single scenario. Similar failures can be identified for other steps in the entire Network Entry flow.

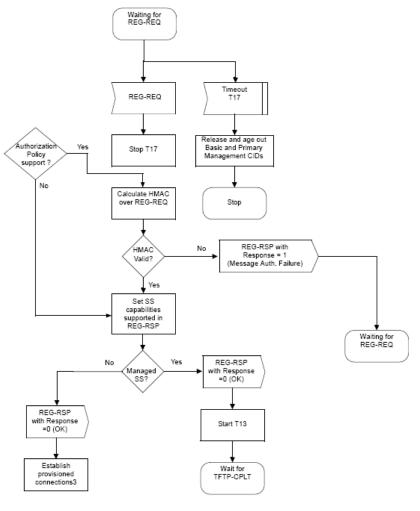


Figure 70—Registration—BS

We suggest the Network Entry process be specified using 1) Network Entry state machine, and 2) set of actions/procedures of handling the Network Entry messages. This will provide a clearer definition of the network entry procedure as well as the handling of error/failure conditions.

Suggested remedy:

In 802.16-2004/Cor2/D2, replace Figure 67 in 6.3.9.7 with the following Figure 67a and 67b:

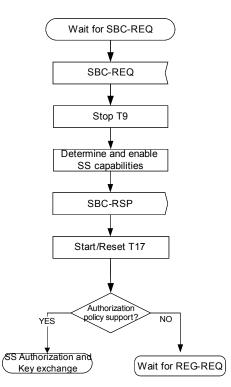


Figure 67a-Handle SBC-REQ first reception, BS side.

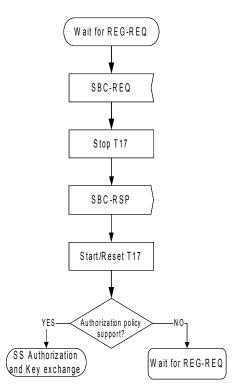


Figure 67b-Handle SBC-REQ retransmission, BS side.

In 802.16-2004/Cor2/D2, remove Figure 68 in Section 6.3.9.9

In 802.16-2004/Cor2/D2, replace Figure 69 in 6.3.9.9 with the following figure:

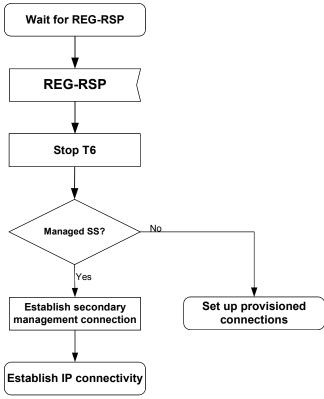
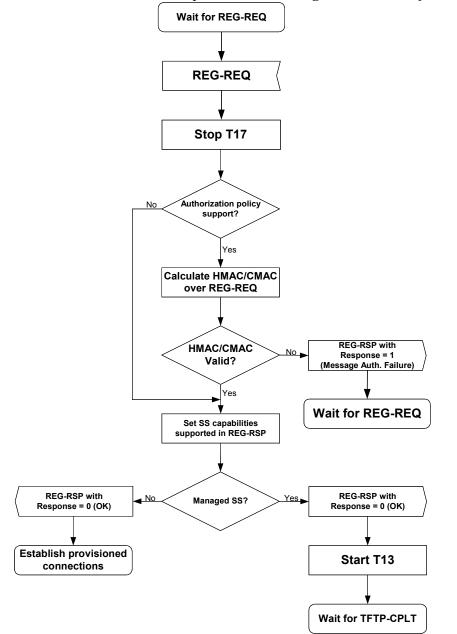


Figure 69 – Handle REG-RSP, SS side.



In 802.16-2004/Cor2/D2, replace in 6.3.9.9 Figure 70 with the following Figure 70a and Figure 70b:

Figure 70a – Handle REG-REQ first reception (BS side).

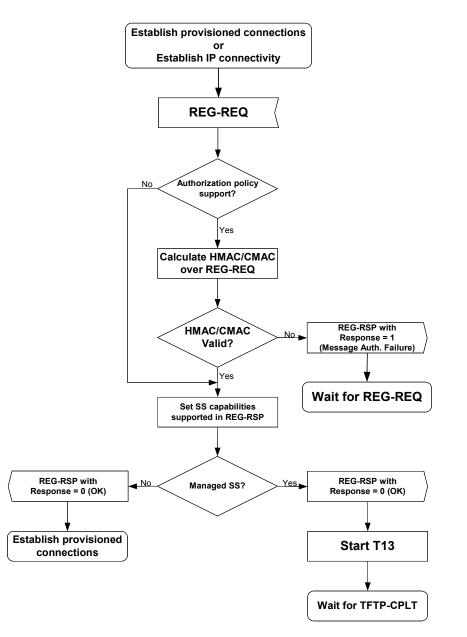


Figure 70b – Handle REG-REQ retransmission (BS side).

In 802.16-2004/Cor2/D2, Replace Figure 66 in 6.3.9.7 with the following figure:

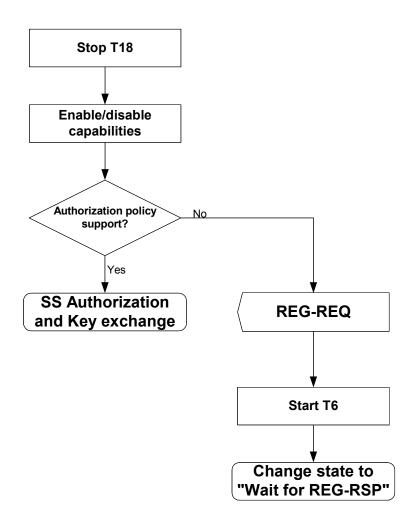


Figure 66 – Handle SBC-RSP, SS side.

In 802.16-2004/Cor2/D2, Section 6.3.10.3.1 page 117, add the following bullet in line 37: When the BS receives an initial-ranging CDMA code that requires no corrections results in sending an RNG-RSP message with success status, the BS shall provide BW allocation for the SS using the CDMA_Allocation_IE to send an RNG-REQ message. Sending RNG-RSP message with status "Success" is optional. In 802.16-2004/Cor2/D2, replace Figure 87 with the following Figure 87a, Figure 87b and Figure 87c:

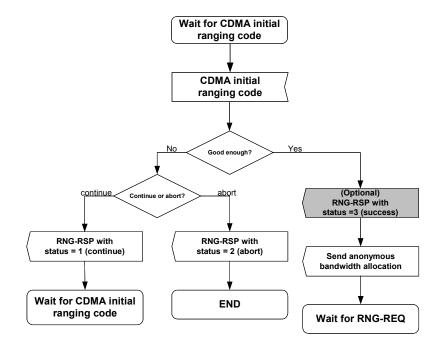


Figure 87a – Handle CDMA Initial Ranging Code at BS

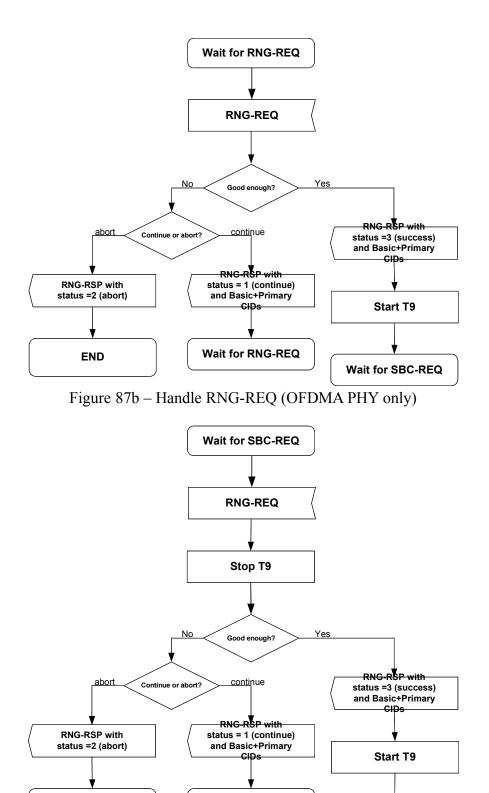


Figure 87c – Handle RNG-REQ retransmission (OFDMA PHY only)

END

Wait for RNG-REQ

Wait for SBC-REQ

In 802.16-2004/Cor2/D2, add the following text at the end of Section 6.3.9.9, and change Figure 70a with the following Figure 70c:

The following Figure describes the NW entry process on BS side. The transitions and states that are marked with asterisks (*) apply only to OFDMA PHY.

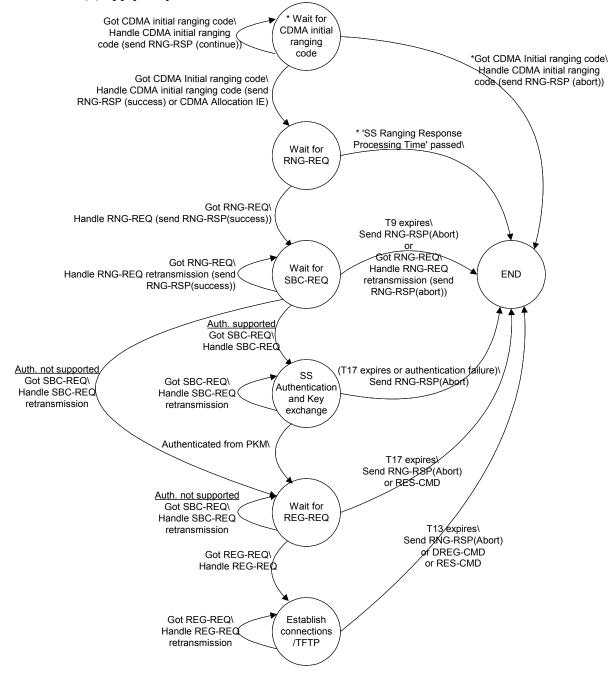


Figure 70c - Network entry state-machine BS side

In 802.16-2004/Cor2/D2, add the following text at the end of Section 6.3.9.9, and change Figure 70b with the following Figures70d:

The following Figure describes the Ranging procedure within the NW entry process on MS side. The transitions and states that are marked with asterisks (*) apply only to OFDMA PHY.

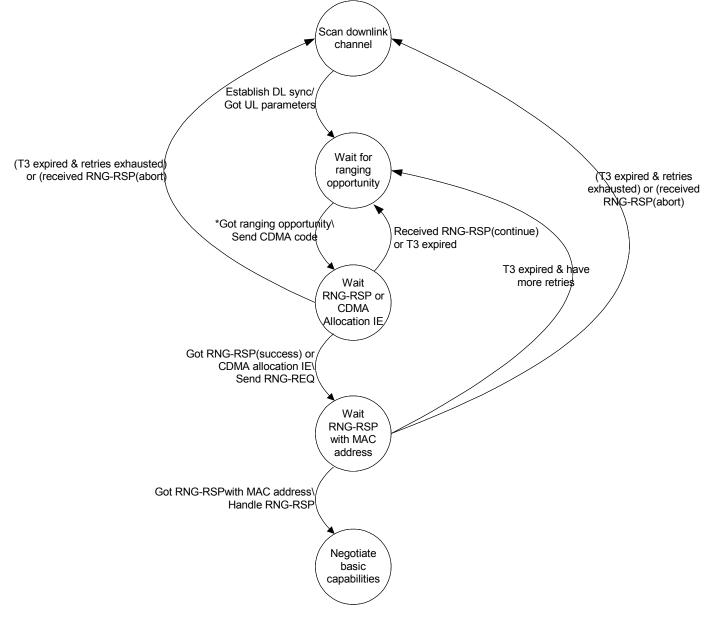


Figure 70d – Network entry state-machine SS side

In 802.16-2004/Cor2/D2, add the following text at the end of Section 6.3.9.9, and add the following Figure 70e:

The following Figure describes the Ranging procedure within the NW entry process on MS side. The transitions and states that are marked with asterisks (*) apply only to OFDMA PHY.

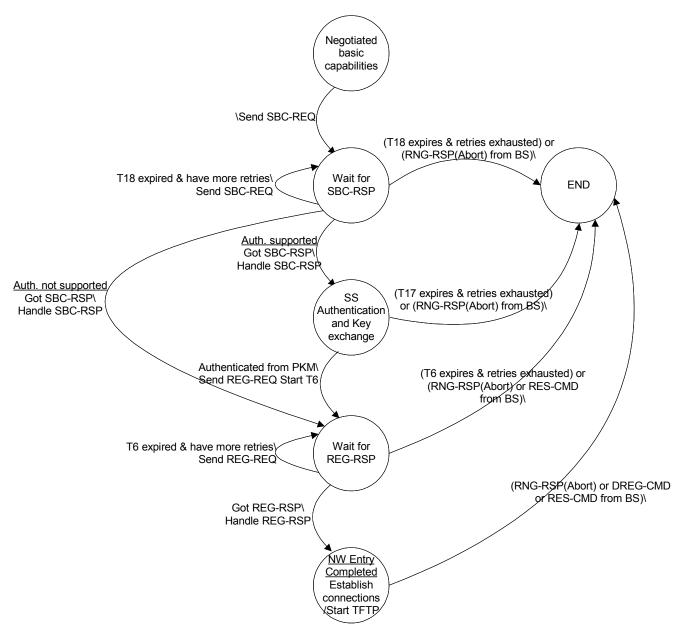


Figure 70e - Network entry state-machine SS side