Project	IEEE 802.16 Broadband Wireless A	ccess Working Group http://ieee802.org/16>		
Title	Proposal for BS Related NRM Definitions			
Date Submitted	2006-01-12			
Source(s)	Zou Lan Wu Jian Jun Huawei Technologies. ChenYanbiao Xu Ling HangCancan ZTE Corporation	Voice: +86-21-68644808-24657 Fax: +86-21-50898375 Mailto: zlan@huawei.com Voice: +86-755-26773000-6833 mailto: xu.ling@zte.com.cn		
Re:	Contribution to IEEE 802.16i			
Abstract	This contribution proposed the BS NRM Definition of 802.16i			
Purpose	Adoption			
Notice	the contributing individual(s) or organization(s	E 802.16. It is offered as a basis for discussion and is not binding on s). The material in this document is subject to change in form and eserve(s) the right to add, amend or withdraw material contained		
Release	The contributor grants a free, irrevocable licen and any modifications thereof, in the creation of any IEEE Standards publication even though it discretion to permit others to reproduce in who	se to the IEEE to incorporate material contained in this contribution, of an IEEE Standards publication; to copyright in the IEEE's name t may include portions of this contribution; and at the IEEE's sole ole or in part the resulting IEEE Standards publication. The t this contribution may be made public by IEEE 802.16.		
Patent Policy and Procedures				

Proposal for BS Related Objects NRM Definitions

Huawei Technologies. ZTE Corporation

Introduction

This contribution proposes to add BS related objects NRM definitions.

Proposed Text

15.1.1 Information entities imported and local labels:

Table 450—Information entities imported and local labels

Label reference Local label				
information object class, ManagedElement	ManagedElement			
information object class, ManagedElement	ManagedFunction			
information object class, Managed unction	SubNetwork			
information object class, Cubitetwork	Top			
information object class, Top	BS			
Information object class, BS Function	BSFunction			
information object class, BSI dilction	ExternalBSFunction			
information object class, External Struction	BSRelation			
Information object class, Barciation	PagingGroup			
Information object class, Faging Group	CommonFunction			
Information object class, CommonPunction	MSFunction			
information object class, MS-unction	ExternalBSFunction			
information object class, External Scuriction	BSRelation			
Information object class, BSRelation Information object class, PacketCSMngtFunction	PacketCSMngtFunction			
Information object class, Packetosimigranicion Information object class, ClassifierRule	ClassifierRule			
	ProvisionedSS			
Information object class, ProvisionedSS	PHSRule			
Information object class, PHSRule Information object class, SSProvisionedForSF	SSProvisionedForSF			
Information object class, ServiceClass	ServiceClass			
Information object class, Service class Information object class, SecurityMngFunction	SecurityMngFunction			
Information object class, SecurityMingFunction Information object class, PKMBase	PKMBase			
Information object class, PKMBase Information object class, PKMTEK				
	PKMTEK SSPKMAuth			
Information object class, SSPKMAuth				
Information object class, CryptoSuite	CryptoSuite			
Information object class, PHYMngFunction	PHYMngFunction LICE Properties			
Information object class, UCDBurstProfile	UCDBurstProfile			
Information object class, DCDBurstProfile	DCDBurstProfile			
Information object class, PowerCtrl	PowerCtrl			
Information object class, DownLinkChannel	DownLinkChannel			
Information object class, UplinkChannel	UplinkChannel			
Information object class, CPSMngFunction	CPSMngFunction			
Information object class, BasicCapabilities	BasicCapabilities			
Information object class, PowerSavingClass	PowerSavingClass			
Information object class, MBSZone	MBSZone			
Information object class, MBSServiceFlow	MBSServiceFlow			
Information object class, RegistedMS	RegistedMS			
Information object class, IdleModeMS	IdleModeMS			
Information object class, SleepModeMS	SleepModeMS			

15.1.2 Class diagram

15.1.2.1 Attributes and relationships

The naming and containment for the protocol neutral network management models of the 802.16 standard are shown in the following figures. They are split in several figures only for a readability purpose.




Figure x.1 General View

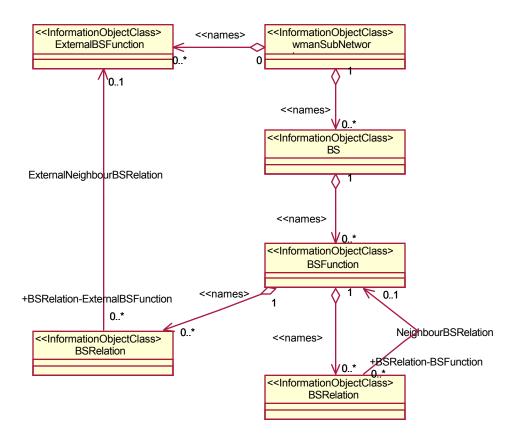


Figure X.2 Segment view Neighbouring BS NRM Containment/Naming Diagram




Figure X.3 Segment view PacketCs NRM Containment/Naming Diagram




Figure X.4 Segment view SecurityMng NRM Containment/Naming Diagram




Figure X.5 Segment view CPSMngMng NRM Containment/Naming Diagram

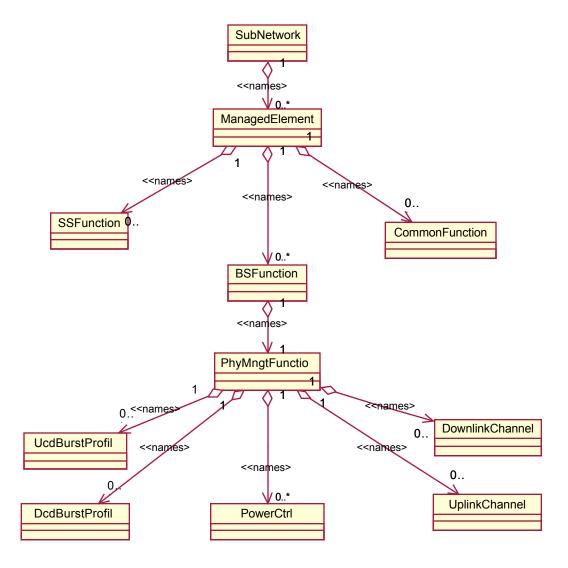


Figure X.6 Segment view PhyMng NRM Containment/Naming Diagram

15.1.2.2 Inheritance

The inheritance diagram show below is. is based on 802.16e and 802.16-2004. This diagram establishes the context of the IOC and shows ME's as inventory items and MF's as the functions that perform functions in the 802.16 network.




Figure X Inheritance Diagram

15.1.3 Information object classes definition

15.1.3.1 IOC BSFunction

15.1.3.1.1 Definition

This IOC represents a WMAN base station. It is derived from ManagedFunction.

15.1.3.1.2 Attributes

Attributes of BSFunction

Attribute name	Visibility	Support Qualifier	Read Qualifier	Write Qualifier
OperatorID	+	M	M	M
BSID	+	M	M	M
HandoverSupportedType	+	M	M	M
SystemResourceRetainTime	+	M	M	M
HOOptimizationMSTimer	+	M	M	M
MSHORetransmissionTimer	+	M	M	M
MobilitySupportedIndication	+	M	M	M
MSHOConnectionProcessTime	+	М	M	М
MSHOTEKProcessTime	+	М	M	М
ULPermutationBase	+	М	M	М
DLPermutationBase	+	М	M	М
PreambleIndex	+	М	M	М
SegmentNumber	+	M	M	M
	Ī			

15.1.3.2 IOC ExternalBSFunction

15.1.3.2.1 Definition

This IOC represents a WMAN base station which belongs to the other subnetwork. It is derived from ManagedFunction.

15.1.3.2.2 Attributes

Attributes of ExternalBSFunction

Attribute name	Visibility	Support Qualifier	Read Qualifier	Write Qualifier
ExternalBSId	+	M	M	-
FAIndex	+	M	M	M
BSEIRP	+	M	M	M
SchedulingServiceSupported	+	M	M	M
HOProcessOptimization	+	M	M	M
Bandwidth	+	M	M	M
FFTSize	+	M	M	M
CyclePrefix	+	M	M	M
FramDurationCode	+	M	M	M
ULPermutationBase	+	M	M	M
DLPermutationBase	+	M	M	M
SegmentNumber	+	M	M	M
PreambleIndex	+	M	M	M

15.1.3.3 IOC BSRelation

15.1.3.3.1 Definition

This IOC represents the relation between two neighbor WMAN base stations. It is derived from ManagedFunction.

15.1.3.3.2 Attributes

Attributes of BSRelation

Attribute name	Visibility	Support Qualifier	Read Qualifier	Write Qualifier
BSRelationId	+	M	M	-
adjacentBS	+	M	M	M
FAIndex	+	M	M	M
BSEIRP	+	M	M	M
SchedulingServiceSupported	+	M	M	M
HOProcessOptimization	+	M	M	M
Bandwidth	+	M	M	M
FFTSize	+	M	M	M
CyclePrefix	+	M	M	M
FramDurationCode	+	M	M	M
ULPermutationBase	+	M	M	M
DLPermutationBase	+	M	M	M
SegmentNumber	+	M	M	M
PreambleIndex	+	M	M	M

15.1.3.4 IOC PagingGroup

15.1.3.4.1 Definition

This IOC represents the BS related paging group information. It is derived from ManagedFunction.

15.1.3.4.2 Attributes

Attributes of PagingGroup

Attribute name	Visibility	Support Qualifier	Read Qualifier	Write Qualifier
PagingControlId	+	M	M	M
PagingGroupId	+	M	M	M
MgmtResourceHoldingTimer	+	M	M	M
T46Timer	+	M	M	M
PagingRetryCount	+	M	M	M
REQDuration	+	M	M	M
MACHashSkipThreshold	+	M	M	M
BsCDMATransmissionOpportunityAssignment	+	M	M	M
PagingResponseWindow	+	M	M	M
IdleModeTimer	+	M	M	M
IdleModeSystemTimer	+	M	M	M
PagingIntervalLength	+	M	M	M
PagingCycle	+	M	M	M

15.1.4 Information relationships definition

15.1.4.1 ExternalNeighbourBSRelation

15.1.4.1.1 Definition

This represents a unidirectional relation from BSRelation to the ExternalBSFunction. The role of the relation shall be mapped to a reference attribute, named adjacentBS, of the IOC.

15.1.4.1.2 Roles

Roles of the relation ExternalNeighbourBSRelation

Name	Definition
BSRelation - External BSF unction	This role (when present) represents BSRelation capability to identify one
	ExternalBSFunction. When this role is present, the BSRelation.adjacentBS shall
	contain one ExternalBS DN.

15.1.4.1.3 Constraints

This role (for a particular BSRelation) shall be present if the NeighbourBSRelation of this particular BSRelation is absent. This role shall be absent if the NeighbourBSRelation of this particular BSRelation is present.

15.1.4.1 NeighbourBSRelation

15.1.4.1.1 Definition

This represents the unidirectional relation from the BSRelation to BSFunction. The role of the relation shall be mapped to a reference attribute, named adjacentBS, of the IOC.

15.1.4.1.2 Roles

Roles of the relation NeighbourBSRelation

Name	Definition	
BSRelation — BSFunction	This role (when present) represents BSRelation capability to identify one BSFunction.	
	When this role is present, the BSRelation.adjacentBS shall contain one BS DN.	

15.1.4.1.3 Constraints

This role (for a particular BSRelation) shall be present if the ExternalNeighbourBSRelation of this particular BSRelation is absent. This role shall be absent if the ExternalNeighbourBSRelation of this particular BSRelation is present.

15.1.5 Notifications

15.1.6 Information attributes definition

15.1.6.1 Definition and legal values

The following table defines the attributes that are present in several Information Object Classes (IOCs) of the present document.

Attribute Name	Definition	Legal Values
OperatorID	Operator Identifier	
BSID	BS Identifier	
HandoverSupportedType	The Handover supported field indicates what type(s) of HO the BS and the MS support.	Type: Enumerated value Range: (MDHO/FBSS HO not supported(0), FBSS/MDHO DLRF combining supported(1), MDHO DL soft combining supported monitoring single MAP from anchor BS(2), MDHO DL soft combining supported monitoring MAPS from active BSs(3))
SystemResourceRetainTime	The Resource_Retain_Time is the duration for MS s connection information that will be retained in serving BS. BS shall start Resource_Retain_Time timer at MS notification of pending HO attempt through MOB_HO-IND or by detecting an MS drop. The unit of this value is 100 milliseconds.	
HOOptimizationMSTimer	the duration in frames MS shall wait until receipt of the next unsolicited network reentry MAC management message as indicated in the HO Process Optimization element of the RNG-RSP message.	
MSHORetransmissionTimer	After a MS transmits MOB_MSHO-REQ to initiate a handover process, it shall start MS Handover Retransmission Timer and shall not transmit another MOB_MSHO-REQ until the expiration of the MS Handover Retransmission Timer.	
MobilitySupportedIndication	The Mobility features supported field indicates whether or not the MS supports mobility modes.	Type: Enumerated value Range :(Handover Support(0), Sleep-mode Support(1), Idle-mode Support(2))
MSHOConnectionProcessTime	Time in ms the MS needs to process information on connections provided in RNGRSP or REG-RSP message during HO	
MSHOTEKProcessTime	Time in ms the MS needs to completely process TEK information during HO	
ULPermutationBase	Uplink subcarrier allocation	
DLPermutationBase	Downlink subcarrier allocation	
PreambleIndex	Downlink synchronization by MS	
SegmentNumber	An unique segment identifier	
T. L	External BS Identifier	
ExternalBSId	Frequency Assignment Index	
FAIndex BSEIRP	Neighbour BS EIRP	
HOProcessOptimization	Identifies re-entry process management messages that may be omitted during the current HO attempt due to the availability of MS service and operational context information, and the MS service and operational status post-HO completion.	

SchedulingServiceSupported	Indicate neighbouring BS scheduling service type.	Type: Enumerated value Range: (Non-real-time Polling Service(0), Real-time Polling Service(0), Extended real-time Polling Service(0), Unsolicited Grant Service(0), Best Effort(3))
Bandwidth	Indicate neighbouring BS bandwidth.	
FFTSize	Indicate neighbouring BS FFT size	
CyclePrefix	indicate neighbouring BS Cycle Prefix	
FramDurationCode	Indicate neighbouring BS Frame duration code	
ULPermutationBase	Indicate neighbouring BS uplink permutation base.	
DLPermutationBase	Indicate neighbouring BS uplink permutation base.	
SegmentNumber	Indicate neighbouring BS segment number.	
PreambleIndex	Indicate neighbouring BS preamble index.	
BSRelationId		
adjacentBS	It carries the DN of the BS or the ExternalBS.	
PagingControlId	indicate paging controller identifier connected by BS	
PagingGroupId	indicate the paging group identifier assigned to BS by network	
MgmtResourceHoldingTimer	Time the BS maintain connection information with the MS after the BS send DREG-CMD to the MS	
T46Timer	Time the BS waits for DREGREQ in case of unsolicited Idle Mode initiation from BS	
PagingRetryCount	Number of retries on paging transmission. If the BS does not receive RNG-REQ from the MS until this value decreases to zero, it determines that the MS is unavailable.	
REQDuration	Waiting value for the DREG-REQ message retransmission(measured in frames)	
MACHashSkipThreshold	Maximum number of successive MOB_PAG-ADV messages that may be sent from a BS without individual notification for an MS for which BS is allowed to skip MS MAC address Hash when the Action Code for the MS is 0b00,'No Action Required'.	
BsCDMATransmissionOpportunityAssignment	The CDMA code and transmission opportunity assignment field indicates the assigned code and transmission opportunity for a MS who is paged to use over dedicated CDMA ranging region	
PagingResponseWindow	The Page-Response Window indicates the Page-Response window for a MS who is paged to transmit the assigned code for CDMA ranging channel.	
IdleModeTimer	MS timed interval to conduct Location Update. Set timer to MS Idle Mode Timeout capabilities setting. Timer recycles on successful Idle Mode Location Update.	Range: (12865536)
IdleModeSystemTimer	For BS acting as Paging Controller, timed interval to receive notification of MS Idle Mode Location Update. Set timer to MS Idle Mode Timeout. Timer recycles on successful Idle Mode Location Update.	Range: (12865536)
PagingIntervalLength	time duration of Paging Interval of the BS	Range: (25)

PagingCycle	Cycle in which the paging message is	
	transmitted within the paging group.	