Project	IEEE 802.16 Broadband Wireless Access Working Group < <u>http://ieee802.org/16</u> >				
Title	DL HARQ method for user-transparent relaying				
Date Submitted	2006-11-16				
Source(s)	Junichi Suga Fujitsu Laboratories Ltd. Kamikodanaka 4-1-1, Kawasaki, 211-8588, Japan	Voice: +81 44 754 2811 Fax: +81 44 754 2786 Email: suga.junichi@jp.fujitsu.com			
	Michiharu Nakamura Fujitsu Laboratories LTD. 5-5, Hikarinooka Yokosuka, Japan. 239-0847	Voice: +81-46-839-5371 Fax: +81-46-839-5560 Email: michi@labs.fujitsu.com			
	Aik Chindapol Yishen Sun Jimmy Chui Siemens Corporate Research Princeton, NJ, USA	Voice: +1 609 734 3364 Fax: +1 609 734 6565 Email: aik.chindapol@siemens.com			
Re:	This contribution is response to call for technical proposal (IEEE 802.16j-06/027)				
Abstract	This contribution proposes the method of DL HARQ processing for user-transparent relying.				
Purpose	For discussion and approval of inclusion of the proposed text into the P802.16j baseline document.				
Notice	This document has been prepared to assist IEEE 802.16. It is offered as a basis for discussion and is not binding on the contributing individual(s) or organization(s). The material in this document is subject to change in form and content after further study. The contributor(s) reserve(s) the right to add, amend or withdraw material contained herein.				
Release	The contributor grants a free, irrevocable license to the IEEE to incorporate material contained in this contribution, and any modifications thereof, in the creation of an IEEE Standards publication; to copyright in the IEEE's name any IEEE Standards publication even though it may include portions of this contribution; and at the IEEE's sole discretion to permit others to reproduce in whole or in part the resulting IEEE Standards publication. The contributor also acknowledges and accepts that this contribution may be made public by IEEE 802.16.				
Patent Policy and Procedures	The contributor is familiar with the IEEE 802.16 Patent Policy and Procedure. < <u>http://ieee802.org/16/ipr/patents/policy.html</u> >, including the statement "IEEE standards may include the known use of patent(s), including patent applications, provided the IEEE receiver assurance from the patent holder or applicant with respect to patents essential for compliance with both mandatory and optional portions of the standard." Early disclosure to the Working Group of patent information that might be relevant to the standard is essential to reduce the possibility for delays in the development process and increase the likelihood that the draft publication will be approved for publication. Please notify the Chai < <u>mailto:chair@wirelessman.org</u> > as early as possible, in written or electronic form, if patented				

technology (or technology under patent application) might be incorporated into a draft standard being developed within the IEEE 802.16 Working Group. The Chair will disclose this notification via the IEEE 802.16 web site <a href="http://ieee802.org/16/ipr/patents/notices">http://ieee802.org/16/ipr/patents/notices</a>>.

# **DL HARQ method for user-transparent relaying**

Junichi Suga\*, Michiharu Nakamura\*, Aik Chindapol, Jimmy Chui and Yishen Sun \*Fujitsu Laboratories Ltd., Siemens

### Introduction

This contribution introduces Down Link HARQ processing for transparent type of RS, where the RS does not transmit a preamble, FCH or MAP, and BS receives signal of ACK channel from MS directly. In order to reduce the resource for retransmission of HARQ data, RS retransmits HARQ data instead of MR-BS, if RS has correct HARQ data.

The proposal presented here has the following advantages:

• The proposed DL procedure is transparent to the MS: the MS is not aware of any relaying operations.

 $\cdot$  No further complexity is introduced into the system. Furthermore, HARQ mechanisms (except for the acknowledgments from RS organization) remain the same, since it is transparent to the MS whether the information comes from the RS or the BS.

Whilst the Down Link HARQ processing introduced does require changes to the existing BS specification, it does not require any changes to the MS/SS as described in IEEE Std. 802.16.

## **Proposed method**

### **Transparent relaying**

In transparent relaying system, RS relays only user data. As shown in figure 1, MS receives a preamble, FCH or MAP directly from MR-BS, and receives user data via RS. It is also possible to configure MS to receive data from RS only for HARQ retransmissions. On uplink, MR-BS receives signal of ACK channel from MS directly which is used for control HARQ retransmission.

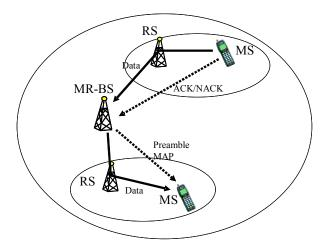


Figure 1 transparent relaying

Figure 2 shows the example of HARQ processing sequence. Since the delay of RS processing is assumed, RS does not relay HARQ data #1 in the same frame where RS receives it. And RS relays HARQ data #1 agreeing to DL MAP for MS sent by MR-BS. MR-BS receives ACK or NACK from MS directly through ACK channel.

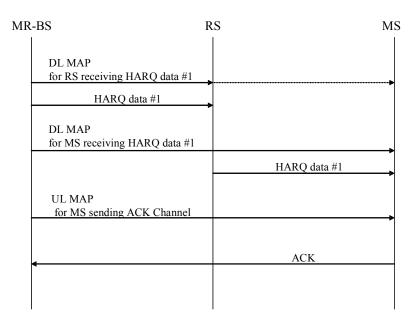
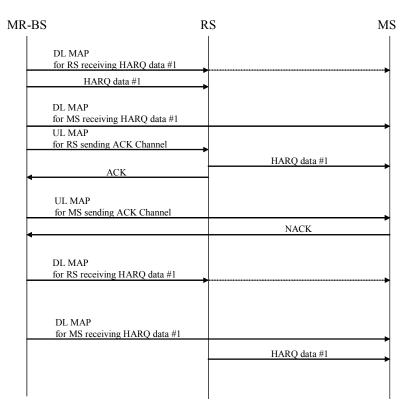


Figure 2 DL HARQ processing

## **Retransmission HARQ data from RS**

When MR-BS receives NACK from MS directly, the retransmission of the related HARQ data is needed. It is assumed that if RS has received HARQ data correctly, the retransmission from RS instead of MR-BS is efficient for radio resource. In this document, RS memorizes correct HARQ data when RS receives it from MR-BS, and RS retransmits HARQ data to MS instead of MR-BS, if needed.



#### Figure 3 Proposed DL HARQ processing

Figure 3 shows the example of retransmission HARQ data from RS. In this proposal, ACK channel for RS is prepared by BS, and when RS receives HARQ data from BS, RS decodes it and replies ACK or NACK through prepared ACK channel to BS. When RS receives correct HARQ data from BS, RS memorizes it for retransmission.

This example shows the case where error is occurred in the link between RS and MS, RS replies ACK to BS, and MS replies NACK to BS. Since RS replies ACK to BS, BS recognizes that RS can retransmit HARQ data, then BS requests for RS by using DL MAP to retransmit HARQ data to MS instead of BS.

While, RS has received error HARQ data from BS may not transmit it to MS to avoid interference to other cell, and replies NACK to BS.

In theis case where the BS transmits data to the MS for the first transmission, the RS can listen it as well. Furthermore, the RS can decode the data received from the BS and forward it to the MS if a retransmission is necessary. The MS combines both received transmissions. Within this scenario, both chase combining (CC) and incremental redundancy (IR) could be implemented. Since it is preferred to have the RS forwarded the data only if it decodes the message correctly, the RS needs to send an acknowledgement back to the BS. If the RS fails to decode the message, the next retransmission will come from the BS directly and the RS can listen again to improve its decoding performance for that packet. This enables the RS to have another opportunity to forward the data to the MS in the case that the MS requires further retransmissions. Figure 4 shows this procedure.

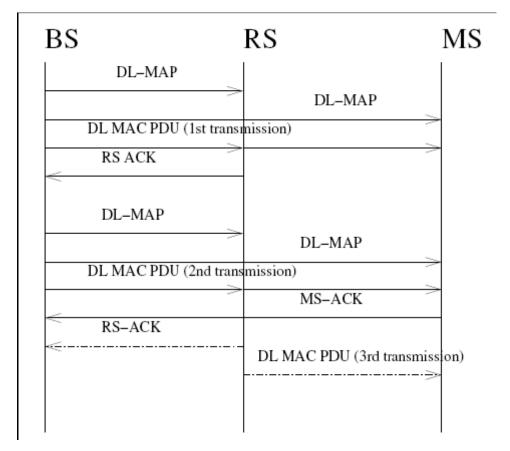


Figure 4 Relay-assisted HARQ where the RS fails to decode the first transmission.

## Specific text changes

Insert the following text at the end of the subclause 6.3.17.2 DL ACK/NAK signaling

For retransmission from MR-BS to RS, a dedicated PHY layer ACK channel is allocated in the R-UL.

Insert a new subclause 6.3.17.4 6.3.17.4 DL HARQ for MR

RS receives HARQ sub-burst from MR-BS for relaying to MS and replies ACK/NAK signal through ACK channel in the R-UL. When the RS receives the HARQ sub-burst correctly, the RS forwards the sub-burst to the MS and memorizes it for preparing to retransmit it. When the RS does not successfully receive the HARQ sub-burst, the RS shall not forward the sub-burst

It is also possible for MR-BS to send the first transmission to the MS directly. In the same time, MR-BS informs the RS about the transmissions it needs to monitor. The RS try to decode the transmission as well.

<u>MR-BS decides whether the MR-BS or RS retransmits the HARQ sub-burst based on the received ACK/NAK information from the RS and MS</u>, <u>When MR-BS receives ACK signal from RS and NAK signal from MS</u>, <u>MR-BS notifies RS to retransmit HARQ sub-burst by using HARQ\_DL MAP\_IE</u>.</u>

<u>This process is transparent to the MS because the MS does not need to know that one transmission comes from the BS or the RS</u>

#### [Insert new subclause 6.3.17.4.1 and add figures] Section 6.3.17.4.1 Operation of relay-assisted HARQ

The HARQ data is sent from MR-BS to RS in relay link and RS relays the data to MS in access link. Alternatively, the RS, having the information on downlink resource allocations sent in DL-MAP for MS monitors the data transmission sent to MS and attempts to decode it. The MR-BS allocates space for the acknowledgment of the RS. Depending on the acknowledgment of the RS, there are two possible cases. In the first case, if the RS replies with an ACK (meaning that the data has been correctly decoded at the RS), within the next frame, the BS will allocate space for the RS to send the HARQ data to the MS and at the same time the BS will allocate the space for the MS to acknowledge the received data. This process is illustrated in Figure 1. In the second case, if the RS replies with NACK (meaning that the RS was not able to decode the data during the first transmission), the BS will repeat the first transmission attempt to both the RS and MS during a second frame. Within this second frame, the BS will allocate the space for the MS to acknowledge the second transmission. This process is illustrated in Figure 2. Additionally, at this point, the BS can also allocate the space for the RS to acknowledge second transmission. This will enable the RS to forward the data to the MS in the case the MS is still not able to decode the data after the second direct transmission from the BS. The process are shown in Figures 1.

MRBS	RS	MS
DL MAP		
for RS receiving HARQ d	ata	
HARQ data #1	<b>──</b> →	
DL MAP		
for MS receiving HARQ of	lata	
UL MAP for RS sending ACk		
	<u>`</u> →	
	HARQ data #1 (fro	m MR-BS or RS)
ACK		
UL MAP for MS sending AC	K	
	NAG	CK
<		
DL MAP for RS receiving HARQ d	ata	
DL MAP		
for MS receiving HARQ	data	
	HARQ	lata #1
MR-BS	RS	MS
DL MAP	11	
for RS receiving HARQ dat		•••••
HARQ data #1	<b></b>	
DL MAP		
for MS receiving HARQ da	ta #1	
UL MAP for RS sending ACK Chann	el	
	HARQ	data #1
ACK		
UL MAP for MS sending ACK Chan	nel	
	NAG	
<	NAV	<u></u>
DL MAP for RS receiving HARQ dat	a #1	
	•	<b>&gt;</b>
DL MAP		
for MS receiving HARQ da	ita #1	
	HARQ	data #1
1	I	

Figure 1. DL Relay-assisted HARQ processing

Insert the following text at the end of the subclause

#### 8.4.5.4.21 HARQ DL MAP IE

When the MR-BS decides to make the RS retransmit HARQ data packet to MS, the MR-BS shall transmit this IE without transmission of the HARQ sub-burst to the RS. Since RS has correct HARQ sub-burst, the information about length of sub-burst in this IE (e.g. duration) is to be zero. RS receives this IE which relates to correct sub-burst memorized by RS and retransmits the sub-burst to MS instead of MR-BS. The MR-BS also transmits the HARQ\_DL\_MAP\_IE to the MS with the correct information about the length and location of HARQ sub-burst that is transmitted by the RS.

Insert the following text at the end of the subclause **8.4.5.4.13 UL ACK Channel** 

This channel shall be supported by RS. RS transmits ACK or NAK feedback for HARQ sub-bursts on the R-DL

Insert the following text at the end of the subclause **8.4.5.4.25 HARQ ACK region allocation IE** 

This IE may be used by MR-BS to define an ACK channel region on the R-UL to include one or more ACK channel(s) for RS.

<u>RS</u> receives HARQ DL sub-burst for relaying to MS at frame *i* shall transmit the ACK/NAK signal through the ACK Channel in the ACKCH region at frame (i+j). The frame offset *j* is defined by the "HARQ ACK Delay for DL Burst" field in the UCD message.

#### Section 6.3.2.3.43.4 HARQ control IE

[Insert new field in table 94 (HARQ control IE format) as indicated:]

Syntax	Size	Notes
RSH	1 bit	0 = RS-assisted HARQ is enabled
		1 = RS-assisted HARQ is disabled

[Insert new subclause 6.3.2.3.43.6.10 and add table:]

Section 6.3.2.3.43.6.10 Compact\_DL-MAP MONITOR IE

The Compact\_DL-MAP MONITOR IE provides the list of CIDs of the MS whose transmissions need to be monitored in the DL part of the current frame and relayed in the next frame to the MS.

Syntax	Size	Notes
Compact_DL-MAP_IE() {		
DL-MAP Type = 7	3 bits	
DL-MAP subtype	5 bits	

Number of CIDs	4 bits	Number of CIDs in the IE
for(i=0; i <number cids;="" i++)="" of="" td="" {<=""><td></td><td></td></number>		
CID(i)	16 bits	The CIDs of the connections that RS shall monitor in the current frame
}		
}		

### References

- C802.16j-06\_132, "Relaying methods proposal for 802.16j"
- C802.16j-06\_266r1, "Relay-Assisted Hybrid ARQ"