Title  Data Relay of RS in Relay System.    Data  07-Nov-2006    Submitted  Source(s)    Sunce(s)  Sungcheol Chang  Voice: +82-42-860-5456    Juhee Kim  Fax: +82-42-861-1966    Chulsik Yoon  scchang@etri.re.kr    juhce@etri.re.kr  juhce@etri.re.kr    Juhe Kim  csyoon@etri.re.kr    ETRI  csyoon@etri.re.kr    161, Gajcong-dong, Yuscong-Gu,  Daajcon, 305-350, Korea    Re:  This is a response to Call for Technical Proposals regarding IEEE Project P802.16j.    Abstract  The document contains technical proposals for IEEE P802.16 that would provide a Data Relay of RS using additional MAP IE().    Purpose  The document is submitted for review by 802.16 Working Group members.    Notice  This document has been prepared to assist IEEE 802.16. It is offered as a basis for discussion and is not binding on the contributor grants a free, irrevocable license to the IEEE to incorporate material contained herein.    Release  The contributor grants a free, irrevocable license to the IEEE Standards publication. The contributor also acknowledges and accepts that this contribution may be made public by IEEE 802.16    Patent  Policy and Procedures  The contributor is familiar with the IEEE 802.16 Paten Policy and Procedures < http://cee802.0rg/16/ipr/patents/policy, fumily-, including the statement "	Project	IEEE 802.16 Broadband Wireless A	ccess Working Group < <u>http://ieee802.org/16</u> >			
Submitted      Source(s)    Sungcheol Chang Juhee Kim    Voice: +82-42-860-5456 Chulsik Yoon      Suchang@etri.re.kr    iuhee@etri.re.kr      iuhee@etri.re.kr    iuhee@etri.re.kr      Bergen    ETRI      Logicong-dong, Yuscong-Gu, Daejeon, 305-350, Korea    Eschang@etri.re.kr      Re:    This is a response to Call for Technical Proposals regarding IEEE Project P802.16j.      Abstract    The document contains technical proposals for IEEE P802.16j that would provide a Data Relay of RS using additional MAP IE().      Purpose    The document is submitted for review by 802.16 Working Group members.      Notice    This document has been prepared to assist IEEE 802.16. It is offered as a basis for discussion and is not binding on the contributing individual(s) or organization(s). The material in this document is subject to change in form and content after further study. The contributor(s) reserve(s) the right to add, amend or withdraw material contained herein.      Release    The contributor grants a free, irrevocable license to the IEEE to incorporate material contained herein.      Policy and Procedures    The contributor is familiar with the IEEE 802.16 Patent Policy and Procedures <a href="http://ieee802.org/16/ipr/patents/policy.html">http://ieee802.org/16/ipr/patents/policy.html</a> , including the stantement "IEEE standards may include the known use of patent (s), including patent applications, provided the IEEE receives assurance from the patent holder or applicant with respect to patent	Title					
Source(s)  Sungcheol Chang  Voice: +82-42-860-5456    Juhee Kim  Fax: +82-42-861-1966    Chulsik Yoon  scchang@ctri.re.kr    iuhce@etri.re.kr  iuhce@etri.re.kr    161, Gajeong-dong, Yuseong-Gu,  Dacjeon, 305-350, Korea    Re:  This is a response to Call for Technical Proposals regarding IEEE Project P802.16j.    Abstract  The document contains technical proposals for IEEE P802.16 that would provide a Data Relay of RS using additional MAP IE().    Purpose  The document is submitted for review by 802.16 Working Group members.    Notice  This document has been prepared to assist IEEE 802.16. It is offered as a basis for discussion and is not binding on the contributing individual(s) or organization(s). The material in this document is subject to change in form and content after further study. The contributor(s) reserve(s) the right to add, amend or withdraw material contained herein.    Release  The contributor grants a free, irrevocable license to the IEEE to incorporate material contained in this contribution, and any modifications thereof, in the creation of an IEEE Standards publication, the contributor also acknowledges and accepts that this contribution may be made public by IEEE 802.16    Patent  Policy and Procedures    Projicy and Procedures  The contributor is familiar with the IEEE 802.16 Patent Policy and Procedures <    Patent  The contributor is duptional portions of the standard. "Early disclosure to the Working	Data					
Juhee Kim  Fax: +82-42-861-1966    Chulsik Yoon  scchang@etri.re.kr    juhee@etri.re.kr  juhee@etri.re.kr    juhee@etri.re.kr  iuhee@etri.re.kr    161, Gajcong-dong, Yuscong-Gu,  Daejeon, 305-350, Korea    Re:  This is a response to Call for Technical Proposals regarding IEEE Project P802.16j.    Abstract  The document contains technical proposals for IEEE P802.16 j that would provide a Data    Relay of RS using additional MAP IE().  Purpose    Purpose  The document is submitted for review by 802.16 Working Group members.    Notice  This document has been prepared to assist IEEE 802.16. It is offered as a basis for discussion and is not binding on the contributing individual(s) or organization(s). The material in this document is subject to change in form and content after further study. The contributor(s) reserve(s) the right to add, amend or withdraw material contained herein.    Release  The contributor grants a free, irrevocable license to the IEEE to incorporate material contained in this contribution, and any modifications thereof, in the creation of an IEEE Standards publication; to copyright in the IEEE's name any IEEE Standards publication even though it may include portions of this contribution; and at the IEEE's name any IEEE Standards publication recepture with the incorribution may be made public by IEEE 802.16    Patent Policy and Procedures  The contributor is familiar with the IEEE 802.16 Patent Policy and Procedurees <a 16="" hreftp:="" ieee802.org="" jipr="" patents="" policy.<="" th=""><th>Submitted</th><th></th><th></th></a>	Submitted					
Chulsik Yoonscchang@etri.re.kr juhee@etri.re.kr iubee@etri.re.krETRIcsyoon@etri.re.kr161, Gajeong-dong, Yuseong-Gu, Daejeon, 305-350, Koreaseyoon@etri.re.krRe:This is a response to Call for Technical Proposals regarding IEEE Project P802.16j.AbstractThe document contains technical proposals for IEEE P802.16j that would provide a Data Relay of RS using additional MAP IE().PurposeThe document is submitted for review by 802.16 Working Group members.NoticeThis document has been prepared to assist IEEE 802.16. It is offered as a basis for discussion and is not binding on the contributing individual(s) or organization(s). The material in this document is subject to change in form and content after further study. The contributor(s) reserve(s) the right to add, amend or withdraw material contained herein.ReleaseThe contributor grants a free, irrevocable license to the IEEE to incorporate material contained in this contribution, and any modifications thereof, in the creation of an IEEE Standards publication; to copyright in the IEEE's sole discretion to permit others to reproduce in whole or in part the resulting IEEE Standards publication. The contributor also acknowledges and accepts that this contribution may be made public by IEEE 802.16Patent Policy and ProceduresThe centributor is familiar with the IEEE 802.16 Patent Policy and Procedures <a href="http://icee802.org/16/ipr/patents/policy.html">http://icee802.org/16/ipr/patents/policy.</a> html>, including the statement "IEEE standards may include the known use of patent(s), including patent applications, provided the IEEE receives assurance from the patent holder or applicant with respect to patent sesential for compliance with both mandatory and optional port	Source(s)	6 6				
publee@etri.re.kr    ETRI  csycon@etri.re.kr    161, Gajeong-dong, Yuseong-Gu,    Daejeon, 305-350, Korea    Re:  This is a response to Call for Technical Proposals regarding IEEE Project P802.16j.    Abstract  The document contains technical proposals for IEEE P802.16 jthat would provide a Data Relay of RS using additional MAP IE().    Purpose  The document is submitted for review by 802.16 Working Group members.    Notice  This document has been prepared to assist IEEE 802.16. It is offered as a basis for discussion and is not binding on the contributing individual(s) or organization(s). The material in this document is subject to change in form and content after further study. The contributor(s) reserve(s) the right to add, amend or withdraw material contained herein.    Release  The contributor grants a free, irrevocable license to the IEEE to incorporate material contained in this contribution, and any modifications thereof, in the creation of an IEEE Standards publication; to copyright in the IEEE's name any IEEE Standards publication even though it may include portions of this contribution; and at the IEEE's sole discretion to permit others to reproduce in whole or in part the resulting IEEE Standards publication. The contributor also acknowledges and accepts that this contribution may be made public by IEEE 802.00 gr/l6/ipr/patents/policy. html>, including the statement "IEEE standards may include the known use of patent(s), including patent applications, provided the IEEE receives assurance from the patent holder or applicant with respect to patent sessential for compliance with both mandatory and optional portions of the standard. "Early disclo						
ETRI  csyoon@etri.re.kr    161, Gajeong-dong, Yuseong-Gu, Daejeon, 305-350, Korea  Daejeon, 305-350, Korea    Re:  This is a response to Call for Technical Proposals regarding IEEE Project P802.16j.    Abstract  The document contains technical proposals for IEEE P802.16 that would provide a Data Relay of RS using additional MAP IE().    Purpose  The document is submitted for review by 802.16 Working Group members.    Notice  This document has been prepared to assist IEEE 802.16. It is offered as a basis for discussion and is not binding on the contributing individual(s) or organization(s). The material in this document is subject to change in form and content after further study. The contributor(s) reserve(s) the right to add, amend or withdraw material contained herein.    Release  The contributor grants a free, irrevocable license to the IEEE to incorporate material contained in this contribution, and any modifications thereof, in the creation of an IEEE Standards publication; to copyright in the IEEE's sole discretion to permit others to reproduce in whole or in part the resulting IEEE Standards publication. The contributor also acknowledges and accepts that this contribution may be made public by IEEE 802.16    Patent Policy and Procedures  The contributor is familiar with the IEEE standards may include the known use of patent(s), including patent applications, provided the IEEE receives assurance from the patent holder or applicant with respect to patents essential for compliance with both mandatory and optional portions of the standard. "Early disclosure to the Working Group of patent information that might be relevant to the standard is essential to r		Chulsik Yoon				
I61, Gajeong-dong, Yuseong-Gu, Daejeon, 305-350, Korea    Re:  This is a response to Call for Technical Proposals regarding IEEE Project P802.16j.    Abstract  The document contains technical proposals for IEEE P802.16 that would provide a Data Relay of RS using additional MAP IE().    Purpose  The document is submitted for review by 802.16 Working Group members.    Notice  This document is submitted for review by 802.16 Working Group members.    Notice  This document has been prepared to assist IEEE 802.16. It is offered as a basis for discussion and is not binding on the contributing individual(s) or organization(s). The material in this document is subject to change in form and content after further study. The contributor(s) reserve(s) the right to add, amend or withdraw material contained herein.    Release  The contributor grants a free, irrevocable license to the IEEE to incorporate material contained herein.    Release  The contributor grants a free, irrevocable license to the IEEE to incorporate material contained in this contribution, and any modifications thereof, in the creation of an IEEE Standards publication. The contributor also acknowledges and accepts that this contribution may be made public by IEEE 802.16    Patent Policy and Procedures  The contributor is familiar with the IEEE \$20.16 Patent Policy and Procedures <htp: 16="" ieee802.org="" ipr="" patents="" policy.<br="">html&gt;, including the statement "IEEE standards may include the known use of patent(s), including patent applications, provided the IEEE receives assurance from the patent holder or applicant with respect to patent sesential for compliance with both mandatory</htp:>						
Daejeon, 305-350, Korea      Re:    This is a response to Call for Technical Proposals regarding IEEE Project P802.16j.      Abstract    The document contains technical proposals for IEEE P802.16j that would provide a Data Relay of RS using additional MAP IE().      Purpose    The document is submitted for review by 802.16 Working Group members.      Notice    This document has been prepared to assist IEEE 802.16. It is offered as a basis for discussion and is not binding on the contributing individual(s) or organization(s). The material in this document is subject to change in form and content after further study. The contributor(s) reserve(s) the right to add, amend or withdraw material contained herein.      Release    The contributor grants a free, irrevocable license to the IEEE to incorporate material contained in this contribution, and any modifications thereof, in the creation of an IEEE Standards publication; to copyright in the IEEE's name any IEEE Standards publication even though it may include portions of this contribution; and at the IEEE's sole discretion to permit others to reproduce in whole or in part the resulting IEEE Standards publication. The contributor also acknowledges and accepts that this contribution may be made public by IEEE 802.16      Patent Policy and Procedures    The contributor is familiar with the IEEE standards may include the known use of patent(s), including patent applications, provided the IEEE receives assurance from the patent holder or applicant with respect to patents essential for compliance with both mandatory and optional portions of the standard. "Early disclosure to the Working Group of patent information that might be relevant to the standard is essential to reduce the pos			<u>csyoon(a)etri.re.kr</u>			
Re:    This is a response to Call for Technical Proposals regarding IEEE Project P802.16j.      Abstract    The document contains technical proposals for IEEE P802.16j that would provide a Data Relay of RS using additional MAP IE().      Purpose    The document is submitted for review by 802.16 Working Group members.      Notice    This document has been prepared to assist IEEE 802.16. It is offered as a basis for discussion and is not binding on the contributing individual(s) or organization(s). The material in this document is subject to change in form and content after further study. The contributor(s) reserve(s) the right to add, amend or withdraw material contained herein.      Release    The contributor grants a free, irrevocable license to the IEEE to incorporate material contained in this contribution, and any modifications thereof, in the creation of an IEEE Standards publication; to copyright in the IEEE's name any IEEE Standards publication even though it may include portions of this contribution; and at the IEEE's sole discretion to permit others to reproduce in whole or in part the resulting IEEE Standards publication. The contributor also acknowledges and accepts that this contribution may be made public by IEEE 802.16      Patent Policy and Procedures    The contributor is familiar with the IEEE standards may include the known use of patent(s), including patent applications, provided the IEEE receives assurance from the patent holder or applicant with respect to patents essential for compliance with both mandatory and optional portions of the standard. "Early disclosure to the Working Group of patent information that might be relevant to the standard is essential to reduce the possibility for delays in the development process and increase						
Abstract  The document contains technical proposals for IEEE P802.16j that would provide a Data Relay of RS using additional MAP_IE().    Purpose  The document is submitted for review by 802.16 Working Group members.    Notice  This document has been prepared to assist IEEE 802.16. It is offered as a basis for discussion and is not binding on the contributing individual(s) or organization(s). The material in this document is subject to change in form and content after further study. The contributor(s) reserve(s) the right to add, amend or withdraw material contained herein.    Release  The contributor grants a free, irrevocable license to the IEEE to incorporate material contained in this contribution, and any modifications thereof, in the creation of an IEEE Standards publication; to copyright in the IEEE's name any IEEE Standards publication even though it may include portions of this contribution; and at the IEEE's sole discretion to permit others to reproduce in whole or in part the resulting IEEE Standards publication. The contributor also acknowledges and accepts that this contribution may be made public by IEEE 802.16    Patent Policy and Procedures  The contributor is familiar with the IEEE standards may include the known use of patent(s), including patent applications, provided the IEEE receives assurance from the patent holder or applicant with respect to patent sesential for compliance with both mandatory and optional portions of the standard. "Early disclosure to the Working Group of patent information that might be relevant to the standard is essential to reduce the possibility for delays in the development process and increase the likelihood that the draft publication will be approved for publication. Please notify the Chair < <u>mailto:chiar@wirelessman.org</u> > as early as possibl	Dat		1 Propagala regarding IEEE Project D802 16			
Relay of RS using additional MAP IE().PurposeThe document is submitted for review by 802.16 Working Group members.NoticeThis document has been prepared to assist IEEE 802.16. It is offered as a basis for discussion and is not binding on the contributing individual(s) or organization(s). The material in this document is subject to change in form and content after further study. The contributor(s) reserve(s) the right to add, amend or withdraw material contained herein.ReleaseThe contributor grants a free, irrevocable license to the IEEE to incorporate material contained herein.ReleaseThe contributor grants a free, irrevocable license to the IEEE to incorporate material contained in this contribution, and any modifications thereof, in the creation of an IEEE Standards publication; to copyright in the IEEE's name any IEEE Standards publication even though it may include portions of this contribution; and at the IEEE's name any IEEE Standards publication even though it may include portions of this contribution; and at the IEEE's name any IEEE standards publication even though it may include portions of this contribution; and at the IEEE's name any IEEE standards publication even though it may include portions of the scandards publication. The contributor also acknowledges and accepts that this contribution may be made public by IEEE 802.16Patent Policy and ProceduresThe contributor is familiar with the IEEE standards may include the known use of patent(s), including patent applications, provided the IEEE receives assurance from the patent holder or applicant with respect to patents essential for compliance with both mandatory and optional portions of the standard. "Early disclosure to the Working Group of patent information that might be relevant to the standard is essential to reduce the possibility for delays in t						
NoticeThis document has been prepared to assist IEEE 802.16. It is offered as a basis for discussion and is not binding on the contributing individual(s) or organization(s). The material in this document is subject to change in form and content after further study. The contributor(s) reserve(s) the right to add, amend or withdraw material contained herein.ReleaseThe contributor grants a free, irrevocable license to the IEEE to incorporate material contained in this contribution, and any modifications thereof, in the creation of an IEEE Standards publication; to copyright in the IEEE's name any IEEE Standards publication even though it may include portions of this contribution; and at the IEEE's note discretion to permit others to reproduce in whole or in part the resulting IEEE Standards publication. The contributor also acknowledges and accepts that this contribution may be made public by IEEE 802.16Patent Policy and ProceduresThe contributor is familiar with the IEEE standards may include the known use of patent(s), including patent applications, provided the IEEE receives assurance from the patent holder or applicant with respect to patents essential for compliance with both mandatory and optional portions of the standard. "Early disclosure to the Working Group of patent information that might be relevant to the standard is essential to reduce the possibility for delays in the development process and increase the likelihood that the draft publication will be approved for publication. Please notify the Chair <mailto:chiar@wirelessman.org> as early as possible, in written or electronic form, if patented technology (or technology under patent application) might be incorporated into a draft standard being developed within the IEEE 802.16</mailto:chiar@wirelessman.org>	Austract	Relay of RS using additional MAP_IE	E().			
This document has been prepared to assist ELE 802.10. It is oncred as a basis for discussion and is not offining on the contributing individual(s) or organization(s). The material in this document is subject to change in form and content after further study. The contributor(s) reserve(s) the right to add, amend or withdraw material contained herein.ReleaseThe contributor grants a free, irrevocable license to the IEEE to incorporate material contained in this contribution, and any modifications thereof, in the creation of an IEEE Standards publication; to copyright in the IEEE's name any IEEE Standards publication even though it may include portions of this contribution; and at the IEEE's sole discretion to permit others to reproduce in whole or in part the resulting IEEE Standards publication. The contributor also acknowledges and accepts that this contribution may be made public by IEEE 802.16Patent Policy and ProceduresThe contributor is familiar with the IEEE standards may include the known use of patent(s), including patent applications, provided the IEEE receives assurance from the patent holder or applicant with respect to patents essential for compliance with both mandatory and optional portions of the standard. "Early disclosure to the Working Group of patent information that might be relevant to the standard is essential to reduce the possibility for delays in the development process and increase the likelihood that the draft publication will be approved for publication. Please notify the Chair <mailto:chiar@wirelessman.org> as early as possible, in written or electronic form, if patented technology (or technology under patent application) might be incorporated into a draft standard being developed within the IEEE 802.16</mailto:chiar@wirelessman.org>		The document is submitted for review by 802.16 Working Group members.				
Releasefurther study. The contributor(s) reserve(s) the right to add, amend or withdraw material contained herein.ReleaseThe contributor grants a free, irrevocable license to the IEEE to incorporate material contained in this contribution, and any modifications thereof, in the creation of an IEEE Standards publication; to copyright in the IEEE's name any IEEE Standards publication even though it may include portions of this contribution; and at the IEEE's sole discretion to permit others to reproduce in whole or in part the resulting IEEE Standards publication. The contributor also acknowledges and accepts that this contribution may be made public by IEEE 802.16Patent Policy and ProceduresThe contributor is familiar with the IEEE 802.16 Patent Policy and Procedures < <a href="http://ieee802.org/16/ipr/patents/policy.html">http://ieee802.org/16/ipr/patents/policy.</a> html>, including the statement "IEEE standards may include the known use of patent(s), including patent applications, provided the IEEE receives assurance from the patent holder or applicant with respect to patents essential for compliance with both mandatory and optional portions of the standard. "Early disclosure to the Working Group of patent information that might be relevant to the standard is essential to reduce the possibility for delays in the development process and increase the likelihood that the draft publication will be approved for publication. Please notify the Chair <mailto:chiar@wirelessman.org> as early as possible, in written or electronic form, if patented technology (or technology under patent application) might be incorporated into a draft standard being developed within the IEEE 802.16</mailto:chiar@wirelessman.org>	Notice	This document has been prepared to assist IEEE 802.16. It is offered as a basis for discussion and is not binding on the				
ReleaseThe contributor grants a free, irrevocable license to the IEEE to incorporate material contained in this contribution, and any modifications thereof, in the creation of an IEEE Standards publication; to copyright in the IEEE's name any IEEE Standards publication even though it may include portions of this contribution; and at the IEEE's sole discretion to permit others to reproduce in whole or in part the resulting IEEE Standards publication. The contributor also acknowledges and accepts that this contribution may be made public by IEEE 802.16Patent Policy and ProceduresThe contributor is familiar with the IEEE 802.16 Patent Policy and Procedures <a href="http://ieee802.org/16/ipr/patents/policy">http://ieee802.org/16/ipr/patents/policy</a> .html>, including the statement "IEEE standards may include the known use of patent(s), including patent applications, provided the IEEE receives assurance from the patent holder or applicant with respect to patents essential for compliance with both mandatory and optional portions of the standard. "Early disclosure to the Working Group of patent information that might be relevant to the standard is essential to reduce the possibility for delays in the development process and increase the likelihood that the draft publication will be approved for publication. Please notify the Chair <mailto:chiar@wirelessman.org> as early as possible, in written or electronic form, if patented technology (or technology under patent application) might be incorporated into a draft standard being developed within the IEEE 802.16</mailto:chiar@wirelessman.org>		contributing individual(s) or organization(s). The material in this document is subject to change in form and content after				
Patent Policy and Procedures Proces P		further study. The contributor(s) reserve(s) the right to add, amend or withdraw material contained herein.				
Standards publication even though it may include portions of this contribution; and at the IEEE's sole discretion to permit others to reproduce in whole or in part the resulting IEEE Standards publication. The contributor also acknowledges and accepts that this contribution may be made public by IEEE 802.16Patent Policy and ProceduresThe contributor is familiar with the IEEE 802.16 Patent Policy and Procedures <a href="http://ieee802.org/16/ipr/patents/policy.html">http://ieee802.org/16/ipr/patents/policy.</a> html>, including the statement "IEEE standards may include the known use of patent(s), including patent applications, provided the IEEE receives assurance from the patent holder or applicant with respect to patents essential for compliance with both mandatory and optional portions of the standard. "Early disclosure to the Working Group of patent information that might be relevant to the standard is essential to reduce the possibility for delays in the development process and increase the likelihood that the draft publication will be approved for publication. Please notify the Chair <mailto:chiar@wirelessman.org> as early as possible, in written or electronic form, if patented technology (or technology under patent application) might be incorporated into a draft standard being developed within the IEEE 802.16</mailto:chiar@wirelessman.org>	Release	The contributor grants a free, irrevocable license t	o the IEEE to incorporate material contained in this contribution, and			
permit others to reproduce in whole or in part the resulting IEEE Standards publication. The contributor also acknowledges and accepts that this contribution may be made public by IEEE 802.16Patent Policy and ProceduresThe contributor is familiar with the IEEE 802.16 Patent Policy and Procedures <a href="http://ieee802.org/16/ipr/patents/policy.html">http://ieee802.org/16/ipr/patents/policy.</a> html>, including the statement "IEEE standards may include the known use of patent(s), including patent applications, provided the IEEE receives assurance from the patent holder or applicant with respect to patents essential for compliance with both mandatory and optional portions of the standard. "Early disclosure to the Working Group of patent information that might be relevant to the standard is essential to reduce the possibility for delays in the development process and increase the likelihood that the draft publication will be approved for publication. Please notify the Chair <mailto:chiar@wirelessman.org> as early as possible, in written or electronic form, if patented technology (or technology under patent application) might be incorporated into a draft standard being developed within the IEEE 802.16</mailto:chiar@wirelessman.org>		any modifications thereof, in the creation of an IEEE Standards publication; to copyright in the IEEE's name any IEEE				
acknowledges and accepts that this contribution may be made public by IEEE 802.16    Patent Policy and Procedures  The contributor is familiar with the IEEE 802.16 Patent Policy and Procedures < <u>http://ieee802.org/16/ipr/patents/policy.</u> html>, including the statement "IEEE standards may include the known use of patent(s), including patent applications, provided the IEEE receives assurance from the patent holder or applicant with respect to patents essential for compliance with both mandatory and optional portions of the standard. "Early disclosure to the Working Group of patent information that might be relevant to the standard is essential to reduce the possibility for delays in the development process and increase the likelihood that the draft publication will be approved for publication. Please notify the Chair < <u>mailto:chiar@wirelessman.org&gt;</u> as early as possible, in written or electronic form, if patented technology (or technology under patent application) might be incorporated into a draft standard being developed within the IEEE 802.16		Standards publication even though it may include portions of this contribution; and at the IEEE's sole discretion to				
Patent Policy and Procedures  The contributor is familiar with the IEEE 802.16 Patent Policy and Procedures <a href="http://ieee802.org/16/ipr/patents/policy">http://ieee802.org/16/ipr/patents/policy</a> . html>, including the statement "IEEE standards may include the known use of patent(s), including patent applications, provided the IEEE receives assurance from the patent holder or applicant with respect to patents essential for compliance with both mandatory and optional portions of the standard. "Early disclosure to the Working Group of patent information that might be relevant to the standard is essential to reduce the possibility for delays in the development process and increase the likelihood that the draft publication will be approved for publication. Please notify the Chair <a href="mailto:chiar@wirelessman.org">smailto:chiar@wirelessman.org</a> > as early as possible, in written or electronic form, if patented technology (or technology under patent application) might be incorporated into a draft standard being developed within the IEEE 802.16		permit others to reproduce in whole or in part the resulting IEEE Standards publication. The contributor also				
Policy and Procedures html>, including the statement "IEEE standards may include the known use of patent(s), including patent applications, provided the IEEE receives assurance from the patent holder or applicant with respect to patents essential for compliance with both mandatory and optional portions of the standard. "Early disclosure to the Working Group of patent information that might be relevant to the standard is essential to reduce the possibility for delays in the development process and increase the likelihood that the draft publication will be approved for publication. Please notify the Chair < <u>mailto:chiar@wirelessman.org</u> > as early as possible, in written or electronic form, if patented technology (or technology under patent application) might be incorporated into a draft standard being developed within the IEEE 802.16		acknowledges and accepts that this contribution may be made public by IEEE 802.16				
Procedures intervention in the standard intervention inte		The contributor is familiar with the IEEE 802.16	Patent Policy and Procedures < <u>http://ieee802.org/16/ipr/patents/policy.</u>			
provided the IEEE receives assurance from the patent holder or applicant with respect to patents essential for compliance with both mandatory and optional portions of the standard. "Early disclosure to the Working Group of patent information that might be relevant to the standard is essential to reduce the possibility for delays in the development process and increase the likelihood that the draft publication will be approved for publication. Please notify the Chair < <u>mailto:chiar@wirelessman.org</u> > as early as possible, in written or electronic form, if patented technology (or technology under patent application) might be incorporated into a draft standard being developed within the IEEE 802.16		html>, including the statement "IEEE standards may include the known use of patent(s), including patent applications,				
that might be relevant to the standard is essential to reduce the possibility for delays in the development process and increase the likelihood that the draft publication will be approved for publication. Please notify the Chair < <u>mailto:chiar@wirelessman.org</u> > as early as possible, in written or electronic form, if patented technology (or technology under patent application) might be incorporated into a draft standard being developed within the IEEE 802.16	Procedures	provided the IEEE receives assurance from the patent holder or applicant with respect to patents essential for compliance				
increase the likelihood that the draft publication will be approved for publication. Please notify the Chair < <u>mailto:chiar@wirelessman.org</u> > as early as possible, in written or electronic form, if patented technology (or technology under patent application) might be incorporated into a draft standard being developed within the IEEE 802.16		with both mandatory and optional portions of the standard. "Early disclosure to the Working Group of patent information				
< <u>mailto:chiar@wirelessman.org</u> > as early as possible, in written or electronic form, if patented technology (or technology under patent application) might be incorporated into a draft standard being developed within the IEEE 802.16		that might be relevant to the standard is essential to reduce the possibility for delays in the development process and				
technology under patent application) might be incorporated into a draft standard being developed within the IEEE 802.16		increase the likelihood that the draft publication will be approved for publication. Please notify the Chair				
		< <u>mailto:chiar@wirelessman.org</u> > as early as possible, in written or electronic form, if patented technology (or				
Working Group. The Chair will disclose this notification via the IEEE 802.16 web site < <u>http://ieee802.org/16/ipr/patents/</u>		technology under patent application) might be incorporated into a draft standard being developed within the IEEE 802.1				
		Working Group. The Chair will disclose this notifi	cation via the IEEE 802.16 web site < <u>http://ieee802.org/16/ipr/patents/</u>			
notices>.		notices>.				

# Data Relay of RS in Relay System.

Sungcheol Chang, Juhee Kim and Chulsik Yoon

ETRI

## 1. Introduction

All the radio resources are allocated by the BS and resource allocation information is broadcasted to all the MSs in IEEE 802.16 specifications. The MAP messages describe all the resource allocations in both downlink and uplink. The MS receives the MAP message in the symbols followed by the preamble and gets information about allocated resources to the MS. The PHY burst in the allocated resource consists of MAC PDUs.

DL-MAP\_IE() and UL-MAP\_IE() describe the allocations in downlink and uplink, respectively. The MAP messages describe the radio resources as symbols and subchannels in 2D expression. Within the rectangular resource the allocations is done in frequency-first order in downlink. HARQ DL-MAP\_IE() in downlink uses this two-step description of the allocations. The uplink resources are allocated in time-first order. HARQ UL-MAP\_IE() consists of bursts. There are sub-bursts in the burst in both HARQ DL-MAP\_IE() and HARQ UL-MAP\_IE().

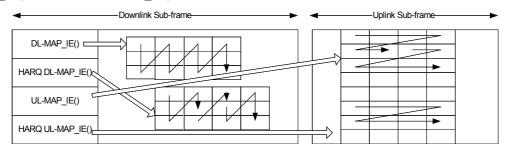


Figure 1 MAP IEs and allocations.

Legacy MAP IEs in the IEEE 802.16 specifications are designed only for the MS that is a terminator in downlink and a originator in uplink. The RS requires new MAP IEs having information about both the allocation for receiving and the allocation for sending.

## 2. Proposed Solution

The PHY bursts for broadcast shall be received within cell coverage. For the purpose of cell throughput enhancement, the RS is not required to regenerate this broadcast bursts because those broadcast messages are received within cell coverage. For the purpose of cell coverage extension, the RS shall regenerate or amplify the broadcast messages so that the MS within extended cell coverage can receive these PHY burst for broadcast. Generally the broadcast messages are encoded and modulated with a robust MCS level, in which the MS in the edge of cell coverage can receive them. The preamble in a cell is fixed and the RS can generate it at the timing of the frame. The MAP messages and other broadcast messages vary every frame. To accommodate this characteristic this contribution introduces the concept of relaying broadcast symbols. The broadcast symbols are the symbols in which the RS receives the symbol signal in time domain and relays the symbol signal within a short time limit. When receiving the broadcast symbol from several sources, the receivers shall not be interfered by the signals each other. The received signal in the time domain is relayed to the same symbol with the amplification and filtering of the signal. Currently two approaches are introduced: analog and digital. The analog approach processes the analog signal that is amplified and filtered in the RS. The

#### IEEE C802.16j-06/182

digital approach handles the digial signal. The selection of two approaches is implementation-specific. However the RS shall decide the number of broadcast symbols that are regenerated within a time limit less than cyclic prefix time. The FCH has the length of the first MAP message and the MAP message has information about the lengths of other MAP messages and the broadcast messages. If the RS has the capability of deciding the number of broadcast relay symbols in receiving the MAP message, the RS with activated function of relaying broadcast symbols shall regenerate the signals during the period of broadcast symbols. Also the BS may give information about the number of broadcast symbols in a specific frame and the RS receives it. Broadcast\_Relay\_IE() is introduced and has information about broadcast symbols in a specified frame. The sets of broadcast symbols can be described in it. The MMR-BS allocates broadcast symbols that have broadcast messages including UCD, DCD, NBR, PAG-ADV, RNG-RSP, etc. The "Broadcast relay capability" field introduces for the MMR-BS to control RS's operation. The capability negotiation is done with several options: preamble generation, preamble relay, MAP relay, broadcast relay, and Broadcast\_Relay\_IE() controlled relay.




Figure 2 Relaying broadcast symbols (repeating).

This contribution introduces new Relay IEs in the MAP messages. The BS informs the RSs of the allocated resource. The RS receives Relay IEs that consists of Rx resource description, RS identifiers, and Tx resource description. The resource description may be either MAP IE index or the resources specified by 2D-expression or 1D-expression. The MAP IE index just indicates the index of the MAP IE that has the resource description. Generally the Relay IE has the resource for RS's receiving and the MAP IE index identifying the MAP IE of the resource for RS's transmitting. Also the Relay IE has the RS identifiers that notify the involved RSs. The involved RSs shall receive the data in the Rx resource and buffer it until transmitting. The involved RSs receive the MAP IE pointed by Tx MAP IE index and transmit the data in the Tx resource. Multiple RSs can transmit the same data to other RS or the MS in a Tx resource allocation. These Relay IEs have an instance of the specification of cooperative RSs.

DL-Relay\_IE() and HARQ DL-Relay\_IE() are introduced in downlink and UL-Relay\_IE() and HARQ UL-Relay\_IE() are introduced in uplink. DL-Relay\_IE() and UL-Relay\_IE() have information about one hop operation of one allocation. HARQ DL-Relay\_IE() and HARQ UL-Relay\_IE() has information about one hop operation of multiple sub-bursts in multiple bursts. Those MAP IEs are based on MAP IEs including DL-MAP\_IE(), UL-MAP\_IE(), HARQ DL-MAP\_IE(), and HARQ UL-MAP\_IE(). Newly added MAP IEs describe the relay operations with similar allocation styles. Figure 3 shows a downlink example that the RSs use DL-Relay\_IE() and the MS uses legacy DL-MAP\_IE(). The first DL-Relay\_IE() forces RS1 to relay the data. RS1 and RS2 shall relay the same data at the same time so that the MS receives the data with more good quality. The MS uses the legacy DL-MAP\_IE(). Because one MAP describes one hop operation, the various configurations are possible. This example shows four possibilities from Time Example A to Time Example D the MMR-BS. The MMR-BS can select the resource allocation with various options.

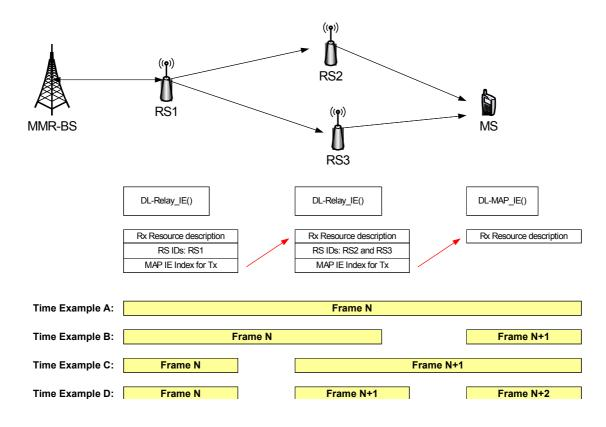
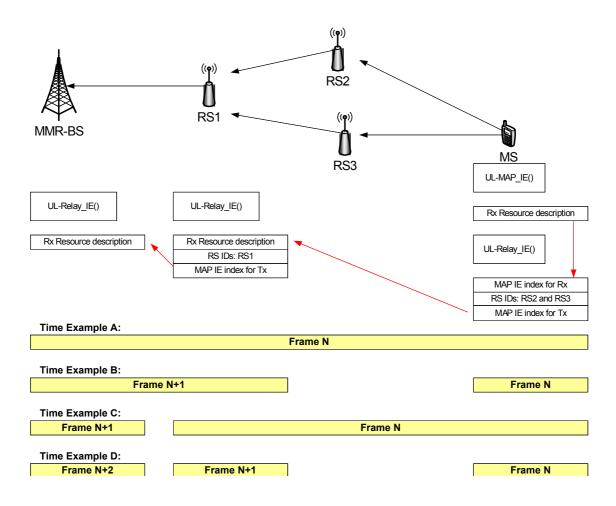


Figure 3 Relaying downlink data using relay MAP, DL-Relay\_IE().

Figure 4 shows an uplink example that the MS uses legacy UL-MAP\_IE() and the RSs use UL-Relay\_IE(). The MS send the data in the uplink allocation of UL-MAP\_IE(). In the same frame UL-Relay\_IE() shall exist. This UL-Relay\_IE() forces RS2 and RS3 to receive the signal from MS and send it. The last UL-Relay\_IE() has information that the RS1 sends the data. Because one MAP describes one hop operation, the various configurations are possible. This example shows four possibilities from Time Example A to Time Example D. The MMR-BS can select the resource allocation with various options.

HARQ DL-Relay\_IE() and HARQ UL-Relay\_IE() are designed with the same concept of describing RS's one hop operation. As legacy HARQ DL-MAP\_IE() and HARQ UL-MAP\_IE() have sub-bursts of bursts in a information element, HARQ DL-Relay\_IE() and HARQ UL-Relay\_IE() have descriptions of sub-bursts of bursts in a information element.

This contribution introduces the MAP IE index that points the MAP IE(). Generally MAP IE() may not be completed by itself but also related to other information. The index method uses just linking information and all the other MAP information is described in the pointed MAP information. This index method reduces the cost of describing the same information.



## Figure 4 Relaying uplink data using relay MAP, UL-Relay\_IE().

# **Text Proposals**

#### [Insert the text after 6.3.7.7:]

#### 6.3.7.7.1 Relaying broadcast symbols (repeating)

The broadcast symbols are the symbols in which the RS receives the signal in time domain and relays the signal within a time limit. When receiving the broadcast symbol from several sources, the receivers shall not be interfered by the signals each other. The method of RS relaying broadcast symbols is implement-specific and out of scope of this relay specification.

The broadcast messages shall be broadcasted within cell coverage and received by all the RSs and MSs. The broadcast symbols include the broadcast messages, i.e. MAP, UCD, DCD, NBR-ADV, PAG-ADV, RNG-RSP, etc. The RS may get information about the length of broadcast symbols. The lengths of the MAP and other broadcast messages are in FCH and MAP, respectively. The RS may decide the broadcast symbols including the MAP and other broadcast messages and relay the symbol signal within a time limit. The broadcast relaying capability shall be negotiated during the RS's network entry procedure. Broadcast relay function is negotiated by three categories: FCH, MAP, and Bradcast\_Relay\_IE().

This relay function of broadcast symbols shall be activated by the RS for the purpose of cell coverage extension.

#### 6.3.7.7.2 Relaying data burst

Exchanging data between the MS and the MMR-BS is based on the resource allocation and its notification to two communication entities. The MMR-BS allocates the radio resources and broadcasts allocation information to corresponding entities. The allocation resource information described in the MAP message is sent by the MMR-BS to all the RSs and MSs within cell. coverage. The RS shall get information about the allocation in which it may receive the relayed data. The RS holds the received data in a few frame and transmits the data in the allocation.

The allocation information of RS in downlink is the form of DL-Relay\_IE() and HARQ DL-Relay\_IE(). For the uplink UL-Relay\_IE() and HARQ UL-Relay\_IE() are added. Commonly the relay information about both the burst in either DL-MAP\_IE() or UL-MAP\_IE() and the sub-burst in either HARQ DL-MAP\_IE() or HARQ UL-MAP\_IE(), contists of three parts: the allocation for receiving, RS identifiers, and the allocation for sending. The allocation may be either the allocated resource description or the pointer of related MAP information element. The allocation for sending may be in the same frame that the allocation for receiving is. Also the allocation for sending may be in a few frames later. The DL-MAP\_IE() is the last information element in the downlink and the UL-MAP\_IE() is the first information element in the uplink when a relay path between the MMR-BS and the MS is established.

In the view of receiving the signal, RSs sending the same data increase the received signal strength in the receiver. If the BS, allocates an allocation, RSs in the selected path should send the same data so that the receiver can get the received signal at a time. The sending RS can adjust its transmitting power level according to the amount specified by the MAP message.

#### [Insert the text after 8.4.5.3.27:]

#### 8.4.5.3.28 Broadcast\_Relay\_IE()

The symbols specified by "Broadcast relay symbols start" and "Broadcast relay symbol end", are broadcasted within cell coverage. The RS capability of relaying broadcast symbols shall be negotiated by the RS and the MMR-BS. The RS activating the broadcast relay function must relay the broadcast symbols within the time limit.

<u>Table aaa- Broadcast Relay IE() format</u>		
<u>Syntax</u>	Size	Notes
DIUC	<u>4 bits</u>	<u>15</u>
DL_extended_IE() {		
Extended DIUC	<u>4 bits</u>	<u>? (9-A, C-E)</u>
Length	<u>4 bits</u>	
Frame offset	<u>4 bits</u>	Frame number starting from this frame.
<u>N Broadcast</u>	<u>2 bits</u>	
For (i=0;i <n broadcast;="" i++)="" td="" {<=""><td></td><td></td></n>		
Broadcast relay symbol start	<u>6 bits</u>	
Broadcast relay symbol end	<u>6 bits</u>	
Padding	<u>Variable</u>	Number of bits required to align to byte length. Shall
		be set to zero.
1		

Table aaa- Broadcast Relay IE() format

#### Frame offset

Indicates the frame offset, in which the allocation for the broadcast symbols is. The frame is starting from this frame,

#### N Broadcast

The number of groups of broadcast relaying symbols.

Broadcast relay symbol start

Indicates the symbol offset, in which the broadcast symbol set starts. The symbol is counted from the first symbol in the frame specified by "Frame offset".

Broadcast relay symbol end

Indicates the symbol offset, in which the broadcast symbol set ends. The symbol is counted from the first symbol in the frame specified by "Frame offset".

## 8.4.5.3.29 DL-Relay IE()

The DL-Relay IE() consists of downlink allocation part for receiving, RS identifiers, and downlink allocation part for transmitting. The RSs receive the data from the downlink allocations and relay the data in the downlink allocations for transmission. The downlink allocation for the transmission of the RS may be in same downlink sub-frame or a few downlink sub-frames later. The legacy DL-MAP IE() sent to the MS is the last in a relaying path from the MMR-BS to the MS.

<u>Table bbb- DL-Relay IE() format</u>		
<u>Syntax</u>	<u>Size</u>	Notes
DIUC	<u>4 bits</u>	<u>15</u>
DL_extended-2_IE() {	=	
Extended-2 DIUC	<u>4 bits</u>	<u>? (B-D, F)</u>
Length	<u>8 bits</u>	
<u>Rx OFDMA Symbol offset</u>	<u>8 bits</u>	
Rx Subchannel offset	<u>6 bits</u>	
<u>Rx Boosting</u>	<u>3 bits</u>	<u>000: Normal (not boosted); 001: 6dB; 010: -6dB;</u> <u>011: +9dB; 100:+3dB; 101:-3dB; 110:-9dB; 111:-</u> 12dB
<u> </u>	<u>7 bits</u>	
<u>Rx No. Subchannels</u>	<u>6 bits</u>	
<u>Rx Repetition Coding Indication</u>	<u>2 bits</u>	<u>0b00 – No repetition coding</u>
		<u>0b01 – Repetition coding of 2 used</u> <u>0b10 – Repetition coding of 4 used</u> <u>0b11 – Repetition coding of 6 used</u>
<u>Rx DIUC</u>	<u>4 bits</u>	
<u>N RS RxTx</u>	<u>2 bits</u>	The number of Relay Station
Reserved	<u>2 bits</u>	
For (n=0; n <n_rs_rxtx; n++)="" td="" {<=""><td></td><td></td></n_rs_rxtx;>		
RxTx RS ID	<u>16 bits</u>	Basic CID
Tx Boosting Adjustment	<u>4 bits</u>	Signed value in units of 0.5 dB units
<u>_Tx DL-MAP_IE frame offset</u>	<u>2 bits</u>	
<u>Tx DL-MAP_IE Sub-MAP offset</u>	<u>2 bits</u>	<u>0b00: default MAP</u>

Table bbb DI Delay IE() fo 

## IEEE C802.16j-06/182

		0b01-0b11: Sub-MAP offset
Tx DL-MAP IE offset	<u>4 bits</u>	
Padding	<u>variable</u>	Number of bits required to align to byte length. Shall be set to zero.
}		

#### Rx OFDMA Symbol offset

The offset of OFDMA symbol in which the burst starts

Rx Subchannel offset

The lowest index OFDMA subchannel used for carrying the burst, starting from subchannel 0.

Rx Boosting

Power boost applied to the data subcarriers of the burst.

Rx No. OFDMA Symbol

The number of OFDMA symbols for the allocation.

Rx No. Subchannel

The number of Subchannels for the allocation.

**Rx Repetition Coding Indication** 

Indicates the repetition code used inside the allocated burst.

<u>Rx DIUC</u>

DIUC used for the burst

N\_RS\_RxTx

The number of RSs that receive the data in the allocations for receiving and transmit it in the allocations for sending.

```
<u>RxTx RS ID</u>
```

Indicates the RS that receives the data in the allocations for receiving and transmit it in the allocations for sending.

Tx Boosting Adjustment

The RS specified by "Rx RS ID" sends the data in the downlink allocation that is identified by "Tx DL-MAP\_IE frame offset", "Tx DL-MAP\_IE Sub-MAP offset", and "Tx DL-MAP\_IE offset". When the RS transmits the signal, power boosting is applied to the allocated data subcarriers.

Tx DL-MAP\_IE frame offset

Indicates the frame offset, in which the allocated resource for the transmission is. The frame is starting from this frame. Tx DL-MAP IE Sub-MAP offset

Indicates the Sub-MAP offset in the frame specified by "Tx DL-MAP\_IE frame offset", in which the allocated resource for the transmission of RSs is.

Tx DL-MAP\_IE offset

Indicates the DL-MAP\_IE() in Sub-MAP specified by "Tx DL-MAP\_IE sub-MAP offset", in which the allocated resource for the transmission of RSs is.

## 8.4.5.3.30 HARQ DL-Relay\_IE()

The HARQ DL-Relay\_IE() may include several bursts. Each burst consists of downlink allocation part for receiving, RS\_identifiers, and downlink allocation part for transmitting. The RSs receive the data from the downlink allocations and relay the data in the downlink allocation for transmission. The slots are allocated in a frequency-first order. Downlink allocation for the transmission of the RS may be in same downlink sub-frame or a few downlink sub-frames later. The legacy DL-MAP\_IE() sent to the MS is the last in a relaying path from the MMR-BS to the MS.

#### Table ccc- HARO DL-Relay IE() format

Syntax	Size	Notes
DIUC	<u>4 bits</u>	15
DL extended-2 IE() {	-	
<u>Extended-2 DIUC</u>	<u>4 bits</u>	<u>? (B-D, F)</u>
Length	<u>8 bits</u>	
	<u>4 bits</u>	The number of bursts in the frame
<u>N Burst</u>	<u>4 0115</u>	The number of buists in the frame
<u>For (i=0; i<n_burst; i++)="" u="" {<=""></n_burst;></u>	2 1.34	(0.00) Normal (not be set 1), $(0.1)$ (dD, $(10)$ (dD)
<u> </u>	<u>3 bits</u>	<u>000: Normal (not boosted); 001: 6dB; 010: -6dB;</u>
		<u>011: +9dB; 100:+3dB; 101:-3dB; 110:-9dB; 111:-</u>
	112	12dB
<u>Rx Region_ID use indicator</u>	<u>1 bit</u>	<u>0: not use Region_ID</u>
		<u>1: use Region ID</u>
<u>If (Rx Region_ID use indicator == 0) {</u>		
<u>Rx OFDMA Symbol offset</u>	<u>8 bits</u>	
<u> </u>	<u>7 bits</u>	
<u> </u>	<u>7 bits</u>	
<u>Rx No. Subchannels</u>	<u>7 bits</u>	
Reserved	<u>3 bits</u>	
<u>} else {</u>		
Rx Region ID	<u>8 bits</u>	Index to the DL region defined in DL region
		definition TLV in DCD
<u>N Sub-Burst</u>	<u>4 bits</u>	The number of sub bursts in the 2D region
For $(j=0; j \le N \text{ Sub-Burst}; j++)$		
Rx Sub-Burst Mode	<u>2 bits</u>	<u>0b00 – DIUC</u>
		<u>0b10 – N<sub>EP</sub>, N<sub>SCH</sub></u>
		<u>0b01 – The same Sub-Burst Mode as the previous</u>
		<u>5001 – The same Sub-Buist Mode as the previous</u>
		Sub-Burst
Decembed	2 hite	<u>0b11 – No operation</u>
$\frac{\text{Reserved}}{\text{If } (\text{Pr} S + \text{Prime t Mode = 0,00})}$	<u>2 bits</u>	
$If (Rx Sub-Burst Mode == 0b00) {$	1011	
<u>Rx Duration</u>	<u>10 bits</u>	In units of OFDMA slots
<u>Rx DIUC</u>	<u>4 bits</u>	
<u> </u>	<u>2 bits</u>	<u>0b00 – No repetition coding</u>
		Ok01 Departition and line CO 1
		<u>0b01 – Repetition coding of 2 used</u>
		<u>0b10 – Repetition coding of 4 used</u>
		· · · · ·
		<u>0b11 – Repetition coding of 6 used</u>
$\_$ else if (Rx Sub-Burst Mode == 0b10) {		
<u> </u>	<u>4 bits</u>	
<u> </u>	<u>4 bits</u>	

## IEEE C802.16j-06/182

<u>} else {</u>		
<u> </u>	<u>10 bits</u>	In units of OFDMA slots
Reserved	<u>6 bits</u>	Shall be set to zero
If (Rx Sub-Burst Mode $!= 0b11$ ) {		
<u> </u>	<u>2 bits</u>	
Reserved	<u>2 bits</u>	
For (n=0; n <n_rs_rxtx; n++)="" td="" {<=""><td></td><td></td></n_rs_rxtx;>		
<u> </u>	<u>16 bits</u>	Basic CID
Tx Boosting Adjustment	<u>4 bits</u>	Signed value in units of 0.5 dB units
<u>}</u>		
Tx DL-MAP_IE frame offset	<u>2 bits</u>	
Tx DL-MAP_IE Sub-MAP offset	<u>2 bits</u>	<u>0b00: default MAP</u>
		0b01-0b11: Sub-MAP offset
Tx DL-MAP IE offset	<u>4 bits</u>	
Tx DL-MAP IE burst offset	<u>2 bits</u>	
Tx DL-MAP IE sub-burst offset	<u>4 bits</u>	
}		
}		
Padding	variable	Number of bits required to align to byte length, shall
		be set to zero
}		

#### N\_Burst

The number of Bursts.

#### Rx Boosting

Power boost applied to the data subcarriers of the burst.

Rx Region\_ID use indicator

Indicates the way that the region is describes. If 0, the region is specified by the starting point, OFDMA Symbol offset, and Subchannel offset, and sizes, No. OFDMA Symbol and No. Subchannel. If 1, Region\_ID identifies the region that is specified in the DCD message.

## Rx OFDMA Symbol offset

The offset of OFDMA symbol in which the burst starts, measured from beginning of the designated transmission uplink frame.

Rx Subchannel offset

The lowest index OFDMA subchannel used for carrying the burst, starting from subchannel 0.

#### Rx No. OFDMA Symbol

The number of OFDMA symbols for the region.

Rx No. Subchannel

The number of Subchannels for the region.

 $N\_Sub-Burst$ 

The number of Sub-Bursts in a Burst.

Rx Sub-Burst Mode

0b00: DIUC style.

	11111 C002.10J 00/102
0b10 <sup>.</sup> N	EP/N <sub>SCH</sub> style.
	he same Sub-Burst Mode as the previous Sub-Burst.
	o operation in the allocation.
Rx Duration	
	e duration, in units of OFDMA slots, of the allocation.
Rx DIUC	
	for the sub-burst
	Coding Indication
•	e repetition code used inside the allocated burst.
<u>Rx N<sub>EP</sub>/Rx N<sub>SCI</sub></u>	
<u>N RS RxTx</u>	
The numbe	r of RSs that receives the data in the allocated resource.
<u>RxTx RS ID</u>	
Indicates th	e RS that receives the data in the allocated resource.
Tx Boosting Ac	<u>djustment</u>
The RS spe	cified by "Rx RS ID" sends the data in the downlink allocation that is identified by "Tx DL-MAP_IE frame
offset", "Tz	CDL-MAP_IE Sub-MAP offset", "Tx DL-MAP_IE offset", "Tx DL-MAP_IE burst offset", and "Tx DL-
<u>MAP_IE_s</u>	ub-burst offset". When the RS transmits the signal, power boosting is applied to the allocated data
subcarriers.	
<u>Tx DL-MAP_I</u>	E frame offset
Indicates th	e frame offset, in which the allocated resource for the transmission is. The frame is counted from this frame.
<u>Tx DL-MAP_I</u>	E Sub-MAP offset
Indicates th	e Sub-MAP offset in the frame specified by "Tx DL-MAP_IE frame offset", in which the allocated resource
for the trans	smission of RSs is.
<u>Tx DL-MAP_I</u>	<u>E offset</u>
Indicates th	ne DL-MAP_IE() in Sub-MAP specified by "Tx DL-MAP_IE sub-MAP offset", in which the allocated
resource for	the transmission of RSs is.
<u>Tx DL-MAP_I</u>	<u>E burst offset</u>
Indicates th	e burst offset in DL-MAP_IE() specified by "Tx DL-MAP_IE offset", in which the allocated resource for
the transmis	ssion of RSs is.
<u>Tx DL-MAP_I</u>	E sub-burst offset
Indicates th	e sub-burst offset in the burst offset specified by "Tx DL-MAP_IE burst offset", in which the allocated
resource for	r the transmission of RSs is.

#### 8.4.5.4.29 UL-Relay\_IE()

The UL-Relay IE() consists of uplink allocation part for receiving, RS identifiers, and uplink allocation part for transmitting. The RSs receive the data from the uplink allocations and relay the data in the uplink allocation for transmission. The slots are allocated in a time-first order. The uplink allocation for the transmission of the RS may be in same uplink sub-frame or a few uplink sub-

frames later. The legacy UL-MAP\_IE() sent to the MS is the first in a relaying path from the MS to the MMR-BS.

Table ddd- UL-Relay IE() format		
<u>Syntax</u>	Size	Notes
CID	<u>16 bits</u>	
UIUC	4 bits	11
DL extended-2 IE() {	=	
Extended-2 DIUC	<u>4 bits</u>	<u>? (9-D)</u>
Length	<u>8 bits</u>	
<u>Relay control</u>	<u>4 bits</u>	Bit #0: Rx resource allocation
		Bit #1: Relay information
	_	Bit #2-#3: Reserved
<u>If (Rx resource allocation == 1) {</u>	4.1.5	
<u>Rx UIUC</u>	<u>4 bits</u>	
<u>Rx Duration</u>	<u>10 bits</u>	In units of OFDMA Slots
<u>Rx Repetition Coding Indication</u>	<u>2 bits</u>	<u>0b00 – No repetition coding</u>
		<u>0b01 – Repetition coding of 2 used</u>
		<u>0b10 – Repetition coding of 4 used</u>
		<u>0b11 – Repetition coding of 6 used</u>
<u>} else {</u>		
<u>Rx UL-MAP_IE Sub-MAP offset</u>	<u>2 bits</u>	<u>0b00: default MAP</u>
		0b01-0b11: Sub-MAP offset
<u>Rx UL-MAP_IE offset</u>	<u>4 bits</u>	
Reserved	<u>2 bits</u>	
}		
$\underline{If}$ (Relay information == 1) {		
<u>N RS RxTx</u>	<u>2 bits</u>	
Reserved	<u>2 bits</u>	
<u>For (n=0; n<n_rs_rxtx; n++)="" u="" {<=""></n_rs_rxtx;></u>		
<u> </u>	<u>16 bits</u>	Basic CID. If Relay information == 1, the first CID
		in this IE() is the first RS_ID.
Tx Boosting Adjustment	<u>4 bits</u>	Signed value in units of 0.5 dB units
<u>Tx UL-MAP_IE frame offset</u>	<u>2 bits</u>	
<u>Tx_UL-MAP_IE_Sub-MAP_offset</u>	<u>2 bits</u>	0b00: default MAP
Tri LU, MAD, IE affrat	4 1.24-	0b01-0b11: Sub-MAP offset
<u>Tx UL-MAP_IE offset</u>	<u>4 bits</u>	
 <u>Padding</u>	variable	Number of bits required to align to byte length. Shall
		be set to zero.
}		

Relay control

Bit #0: "Rx resource allocation". If 1, the allocated resource is described, otherwise the MAP pointer that indicates the MAP of the resource allocation is described.

Bit #1: Relay information. If 1, the relay information about RS and its resource for transmission is.

<u>R</u> :	x Duration
	Indicates the duration, in units of OFDMA slots, of the allocation.
<u>R</u> :	<u>x UIUC</u>
	UIUC used for the sub-burst
<u>R</u> :	x Repetition Coding Indication
	Indicates the repetition code used inside the allocated burst.
<u>R</u> :	x UL-MAP_IE Sub-MAP offset
	Indicates the Sub-MAP offset, in which the allocated resource for the receipt is. The Sub-MAP is in this UL sub-f
<u>R</u> :	x UL-MAP_IE offset
	Indicates the burst offset in Sub-MAP specified by "Rx UL-MAP_IE sub-MAP offset", in which the allocated re
	for the receipt is.
N	<u>RS_RxTx</u>
	The number of RSs that receive the data in the allocated resource.
<u>R</u> :	<u>xTx RS ID</u>
	Indicates the RS that receives the data in the allocated resource.
T	x Boosting Adjustment
	The RS specified by "Rx RS ID" sends the data in the uplink allocation that is identified by "Tx UL-MAP_IE
	offset", "Tx UL-MAP_IE Sub-MAP offset", "Tx UL-MAP_IE offset", "Tx UL-MAP_IE burst offset", and "T
	MAP_IE sub-burst offset". When the RS transmits the signal, power boosting is applied to the allocated
т	subcarriers. x UL-MAP IE frame offset
17	<u>Indicates the frame offset, in which the allocated resource for the transmission is. The frame is counted from this</u>
Т	x UL-MAP IE Sub-MAP offset
14	<u>Indicates the Sub-MAP offset in the frame specified by "Tx UL-MAP IE frame offset", in which the allocated re</u>
	for the transmission of RSs is. The Sub-MAP is in this UL sub-frame.
т	x UL-MAP IE offset
1	Indicates the UL-MAP IE() in Sub-MAP specified by "Tx UL-MAP IE sub-MAP offset", in which the all
	resource for the transmission of RSs is.
T	x UL-MAP IE burst offset
1	<u>Indicates the burst offset in UL-MAP IE() specified by "Tx UL-MAP IE offset", in which the allocated resour</u>
	the transmission of RSs its.
T	<u>x UL-MAP IE sub-burst offset</u>
<u>.</u>	<u>Indicates the sub-burst offset in the burst offset specified by "Tx UL-MAP IE burst offset", in which the all</u>
	resource for the transmission of RSs its.

slot index. The allocation indexed by the global slot shall follow the last allocation. The slots are allocated in a time-first order.

## 07-Nov-2006

## IEEE C802.16j-06/182

The uplink allocation for the sub-burst in the burst is pointed by parameters: Sub-MAP offset, UL-MAP IE offset, burst offset, and sub-burst offset. The RSs receive the data from the uplink allocations and relay the data in the uplink allocations for transmission. The uplink allocation for the transmission of the RS is done in same uplink sub-frame or a few uplink sub-frames. later. The legacy UL-MAP\_IE() sent to the MS is the first in a relaying path from the MS to the MMR-BS.

Table eee- HARQ UL-Relay IE() format		
Syntax	<u>Size</u>	Notes
CID	<u>16 bits</u>	
<u>UIUC</u>	<u>4 bits</u>	<u>11</u>
DL_extended-2_IE() {	=	
<u>Extended-2 DIUC</u>	<u>4 bits</u>	<u>? (9-D)</u>
Length	<u>8 bits</u>	
<u>N_Burst</u>	<u>2 bits</u>	The number of bursts
Reserved	<u>2 bits</u>	
<u>_For (i=0; i<n_burst; i++)="" u="" {<=""></n_burst;></u>		
<u>Rx Allocation Start Indication</u>	<u>1 bit</u>	0: No allocation start information
		1: Allocation start information follows
If (Rx Allocation Start Indication == 1) {		1.7 modulon suit mornation follows
Rx OFDMA Symbol offset	<u>8 bits</u>	This value indicates start Symbol offset of
	<u> </u>	subsequent sub-bursts in this IE()
Rx Subchannel offset	7 bits	This value indicates start Subchannel offset of
	<u>, , , , , , , , , , , , , , , , , , , </u>	subsequent sub-bursts in this IE()
} else {		
Reserved	<u>3 bits</u>	
}		
<u>N Sub-Burst</u>	<u>4 bits</u>	he number of bursts in this zone
For (j=0; j <n_sub-burst; j++)="" td="" {<=""><td></td><td></td></n_sub-burst;>		
Relay control	<u>4 bits</u>	Bit #0: Rx resource allocation
		Bit #1: Relay information
		Bit #2-#3: Reserved
$If (Rx resource allocation == 1) {$		
<u> </u>	<u>2 bits</u>	<u>0b00 – UIUC</u>
		$0b10 - N_{EP, N_{SCH}}$
		$\frac{0010 - 11 \text{EP}}{13 \text{SCH}}$
		<u>0b01 – The same Sub-Burst Mode as the previous</u>
		Sub-Burst.
		<u>Sub-Duist.</u>
		<u>0b11 – No operation</u>
Reserved	<u>2 bits</u>	
$If (Rx Sub-Burst Mode == 0b00) {$		
<u> </u>	<u>10 bits</u>	In units of OFDMA slots
<u> </u>	<u>4 bits</u>	
Rx Repetition Coding Indication	<u>2 bits</u>	<u>0b00 – No repetition coding</u>
		<u>0b01 – Repetition coding of 2 used</u>
		<u>0b10 – Repetition coding of 4 used</u>
		<u>0b11 – Repetition coding of 6 used</u>
	4.1.5	
<u> </u>	<u>4 bits</u>	
<u> </u>	<u>4 bits</u>	

A UADO III Delay IE() for **m** 1 1

Rx Duration10 bitsIn units of OFDMA slotsReserved6 bitsShall be set to zero	} else {		
Reserved6 bitsShall be set to zero $\_$   $\_$   clse { $\_$ Rx UL-MAP_IE Sub-MAP offset2 bits $\_$ Rx UL-MAP_IE offset4 bits $\_$ Rx UL-MAP_IE sub-burst offset4 bits $\_$ If (Relay information == 1) { $\_$ N RS RxTx2 bits $\_$ For (n=0, n <n n++)="" rs="" rxtx,="" td="" {<=""><math>\_</math> RxTx RS ID16 bits<math>\_</math> Basic CID15 bits<math>\_</math> Tx UL-MAP_IE frame offset2 bits<math>\_</math> Tx UL-MAP_IE frame offset2 bits<math>\_</math> Tx UL-MAP_IE offset2 bits<math>\_</math> Tx UL-MAP_IE offset2 bits<math>\_</math> Tx UL-MAP_IE offset4 bits<math>\_</math> Tx UL-MAP_IE sub-burst offset4 bits<math>\_</math> Tx UL-MAP_IE offset4 bits<math>\_</math> Tx UL-MAP_IE offset4 bits<math>\_</math> Tx UL-MAP_IE sub-burst offset4 bits<td>Rx Duration</td><td><u>10 bits</u></td><td>In units of OFDMA slots</td></n>	Rx Duration	<u>10 bits</u>	In units of OFDMA slots
Rx UL-MAP_IE Sub-MAP offset  2 bits  0b00: default MAP    Rx UL-MAP IE offset  4 bits  0b01-0b11: Sub-MAP offset    Rx UL-MAP IE burst offset  2 bits	Reserved	<u>6 bits</u>	
Rx UL-MAP_IE Sub-MAP offset  2 bits  0b00: default MAP    Rx UL-MAP IE offset  4 bits  0b01-0b11: Sub-MAP offset    Rx UL-MAP IE burst offset  2 bits	}		
Image: constraint of the second se	<u>} else {</u>		
Rx UL-MAP_IE offset4 bitsRx UL-MAP_IE sub-burst offset2 bitsRx UL-MAP_IE sub-burst offset4 bits $\downarrow$	<u>Rx UL-MAP_IE Sub-MAP offset</u>	<u>2 bits</u>	<u>0b00: default MAP</u>
Rx UL-MAP_IE offset4 bitsRx UL-MAP_IE sub-burst offset2 bitsRx UL-MAP_IE sub-burst offset4 bits $\downarrow$			
Rx UL-MAP IE burst offset2 bitsRx UL-MAP IE sub-burst offset4 bitsIf (Relay information == 1) {		4.1.5	<u>0b01-0b11: Sub-MAP offset</u>
Rx UL-MAP IE sub-burst offset4 bitsInterpretationIf (Relay information == 1) {If (Relay information == 1) {N RS RxTx2 bits-For (n=0; n <n n++)="" rs="" rxtx;="" td="" {<="">RxTx RS ID16 bitsBasic CIDTx Boosting Adjustment4 bitsSigned value in units of 0.5 dB units}Tx UL-MAP IE frame offset2 bits-Tx UL-MAP IE sub-MAP offset2 bits-Tx UL-MAP IE offset4 bits-Tx UL-MAP IE offset2 bits-Tx UL-MAP IE offset2 bits-Tx UL-MAP IE offset4 bits-Tx UL-MAP IE offset4 bits-If the units offset2 bits-If the units offset2 bits-If the units offset2 bits-If the units offset4 bits-If the units offset2 bits-If the units offset2 bits-If the units offset2 bits-If the units offset2 bits-If the units offsetIf the units offset-<td></td><td></td><td></td></n>			
$ \  \  \  \  \  \  \  \  \  \  \  \  \ $			
N RS RxTx2 bitsIntersectionFor (n=0; n <n n++)="" rs="" rxtx;="" td="" {<="">IntersectionIntersectionRxTx RS ID16 bitsBasic CIDTx Boosting Adjustment4 bitsSigned value in units of 0.5 dB units<math>\_</math> hotsSigned value in units of 0.5 dB units<math>\_</math> hotsOb00: default MAP<math>\_</math> hotsOb00: default MAP<math>\_</math> hotsOb01-0b11: Sub-MAP offset<math>\_</math> hotsOb01-0b11: Sub-MAP offset<math>\_</math> hotsSigned value<math>\_</math> hotsIntersection<math>\_</math> hotsInterse</n>	<u>Rx_UL-MAP_IE sub-burst offset</u>	<u>4 bits</u>	
N RS RxTx2 bitsIntersectionFor (n=0; n <n n++)="" rs="" rxtx;="" td="" {<="">IntersectionIntersectionRxTx RS ID16 bitsBasic CIDTx Boosting Adjustment4 bitsSigned value in units of 0.5 dB units<math>\_</math> hotsSigned value in units of 0.5 dB units<math>\_</math> hotsOb00: default MAP<math>\_</math> hotsOb00: default MAP<math>\_</math> hotsOb01-0b11: Sub-MAP offset<math>\_</math> hotsOb01-0b11: Sub-MAP offset<math>\_</math> hotsSigned value<math>\_</math> hotsIntersection<math>\_</math> hotsInterse</n>			
For (n=0; $n < N RS RxTx; n++)$ {Image: non-state interval and the interval and th			
RxTx RS ID16 bitsBasic CIDTx Boosting Adjustment4 bitsSigned value in units of 0.5 dB units $\downarrow$		<u>2 bits</u>	
Tx Boosting Adjustment4 bitsSigned value in units of 0.5 dB units	<u>For (n=0; n<n_rs_rxtx; n++)="" u="" {<=""></n_rs_rxtx;></u>		
	<u> </u>	<u>16 bits</u>	
Tx UL-MAP_IE Sub-MAP offset  2 bits  0b00: default MAP    0b01-0b11: Sub-MAP offset  0b01-0b11: Sub-MAP offset    Tx UL-MAP_IE offset  4 bits    Tx UL-MAP_IE burst offset  2 bits    Tx UL-MAP_IE sub-burst offset  4 bits    Tx UL-MAP_IE sub-burst offset  4 bits    Tx UL-MAP_IE sub-burst offset  4 bits    A	Tx Boosting Adjustment	<u>4 bits</u>	Signed value in units of 0.5 dB units
Tx UL-MAP_IE Sub-MAP offset  2 bits  0b00: default MAP    0b01-0b11: Sub-MAP offset  0b01-0b11: Sub-MAP offset    Tx UL-MAP_IE offset  4 bits    Tx UL-MAP_IE burst offset  2 bits    Tx UL-MAP_IE sub-burst offset  4 bits    Tx UL-MAP_IE sub-burst offset  4 bits    Tx UL-MAP_IE sub-burst offset  4 bits    A	<u>}</u>		
Image: Constraint of the second se	Tx UL-MAP_IE frame offset	<u>2 bits</u>	
Image: Constraint of the second sec	Tx UL-MAP IE Sub-MAP offset	<u>2 bits</u>	<u>0b00: default MAP</u>
Tx UL-MAP IE offset  4 bits    Tx UL-MAP IE burst offset  2 bits    Tx UL-MAP IE sub-burst offset  4 bits	_		
Tx UL-MAP IE offset  4 bits    Tx UL-MAP IE burst offset  2 bits    Tx UL-MAP IE sub-burst offset  4 bits			0b01-0b11: Sub-MAP offset
Tx UL-MAP IE burst offset  2 bits	Tx UL-MAP IE offset	<u>4 bits</u>	
Tx UL-MAP_IE sub-burst offset  4 bits   }    }    }    }		<u>2 bits</u>	
Image: state of the state o	Tx UL-MAP IE sub-burst offset		
	Padding	variable	Number of bits required to align to byte length. Shall
	}		

N\_Burst

The number of Bursts.

**Rx Allocation Start Indication** 

When Allocation Start Indication is 1, the HARQ UL Relay IE() includes the starting symbol and subchannel of the allocation. Allocations made without an Allocation Start Indication, shall be based on the global slot index, each of these allocations shall follow the last allocation which did not contain Allocation Start indication

## Rx OFDMA Symbol offset

The offset of OFDMA symbol in which the burst starts, measured from beginning of the designated transmission uplink frame.

## Rx Subchannel offset

The lowest index OFDMA subchannel used for carrying the burst, starting from subchannel 0.

## N\_Sub-Burst

The number of Sub-Bursts in a Burst.

## Relay control

Bit #0: "Rx resource allocation". If 1, the allocated resource is described, otherwise the MAP pointer that indicates the MAP of the resource allocation is described.

Bit #1: Relay information. If 1, the relay information about RS and its resource for transmission is.

Bit #2-#3: Reserved	
Rx Sub-Burst Mode	
<u>0b00: UIUC style.</u>	
<u>0b10: N<sub>EP</sub>/N<sub>SCH</sub> style.</u>	
<u>0b01: The same Sub-Burst Mode as the previous Sub-Burst.</u>	
<u>0b11: No operation in the allocation.</u>	
Rx Duration	
Indicates the duration, in units of OFDMA slots, of the allocation.	
<u>Rx UIUC</u>	
UIUC used for the sub-burst	
Rx Repetition Coding Indication	
Indicates the repetition code used inside the allocated burst.	
Rx N <sub>EP</sub> /Rx N <sub>SCH</sub>	
Rx UL-MAP_IE Sub-MAP offset	
Indicates the Sub-MAP offset, in which the allocated resource for the receipt is. The Sub-M	AP is in this UL sub-frame.
Rx UL-MAP_IE offset	
Indicates the UL-MAP_IE() in Sub-MAP specified by "Rx UL-MAP_IE sub-MAP offs	set", in which the allocated
resource for the receipt is.	
Rx UL-MAP_IE burst offset	
Indicates the burst offset in UL-MAP_IE() specified by "Rx UL-MAP_IE offset", in which	ch the allocated resource for
the receipt is.	
Rx UL-MAP_IE sub-burst offset	
Indicates the sub-burst offset in the burst offset specified by "Rx UL-MAP_IE burst offset	set", in which the allocated
resource for the receipt is.	
N_RS_RxTx	
The number of RSs that receives the data in the allocated resource.	
RXTX RS ID	
Indicates the RS that receives the data in the allocated resource.	
Tx Boosting Adjustment	
The RS specified by "Rx RS ID" sends the data in the uplink allocation that is identified	by "Tx UL-MAP_IE frame
offset", "Tx UL-MAP_IE Sub-MAP offset", "Tx UL-MAP_IE offset", "Tx UL-MAP_IE	burst offset", and "Tx UL-
MAP_IE sub-burst offset". When the RS transmits the signal, power boosting is app	plied to the allocated data
subcarriers.	
Tx UL-MAP_IE frame offset	
Indicates the frame offset, in which the allocated resource for the transmission is. The frame	e is counted from this frame.
Tx UL-MAP_IE Sub-MAP offset	
Indicates the Sub-MAP offset in the frame specified by "Tx UL-MAP_IE frame offset", in v	which the allocated resource
for the transmission of RSs is. The Sub-MAP is in this UL sub-frame.	
Tx UL-MAP IE offset	

Indicates the UL-MAP\_IE() in Sub-MAP specified by "Tx UL-MAP\_IE sub-MAP offset", in which the allocated resource for the transmission of RSs is.

#### Tx UL-MAP\_IE burst offset

Indicates the burst offset in UL-MAP\_IE() specified by "Tx UL-MAP\_IE offset", in which the allocated resource for the transmission of RSs is.

## Tx UL-MAP\_IE sub-burst offset

Indicates the sub-burst offset in the burst offset specified by "Tx UL-MAP\_IE burst offset", in which the allocated resource for the transmission of RSs is.

## [Insert the text after 11.xx:]

## **<u>11.xx.xx Broadcast relay capability</u>**

<u>Type</u>	Length	Value	Scope
<u>???</u>	1	Bit #0: generating the preamble symbol	
		Bit #1: relaying the preamble symbol	
		Bit #2: relaying broadcast symbols identified by	
		FCH (MAP)	
		Bit #3: relaying broadcast symbols identified by	
		MAP (Broadcast messages)	
		Bit #4: relaying broadcast symbols identified by	
		Broadcast Relay IE()	