Project	IEEE 802.16 Broadband Wireless Access Working Group < <u>http://ieee802.org/16</u> >			
Title	MS MAC Handover Procedure in an MR Network – Network Topology Acquisition and MS Scanning			
Date Submitted	2006-11-07			
Source(s)	Hyunjeong Lee <u>Hyunjeong.hannah.lee@intel.com</u> Wendy C. Wong Jerry Sydir Kerstin Johnsson Intel Corporation 2111 NE 25 <sup>th</sup> Ave Hillsboro, OR 97124	Sujean Yang <u>sujean35@ewhain.net</u> Meejeong Lee <u>Imj@ewha.ac.kr</u> Dept. of Computer Science and Engineering Ewha Womans University, Seoul, Korea		
Re:	Submitted in response to Call for technical proposals i	Submitted in response to Call for technical proposals issued by IEEE 802.16j on 2006-10-15		
Abstract	This document proposes network topology acquisition and MS scanning procedure related to MS handover in an IEEE 802.16j network where both MR-BS and its subordinate RSs in an MR-cell transmit their own broadcast control message such as preamble, FCH, DCD, UCD, DL-MAP and UL-MAP.			
Purpose	This contribution is provided as input for the IEEE 802.16j amendment.			
Notice	This document has been prepared to assist IEEE 802.16. It is offered as a basis for discussion and is not binding on the contributing individual(s) or organization(s). The material in this document is subject to change in form and content after further study. The contributor(s) reserve(s) the right to add, amend or withdraw material contained herein.			
Release	The contributor grants a free, irrevocable license to the IEEE to incorporate material contained in this contribution, and any modifications thereof, in the creation of an IEEE Standards publication; to copyright in the IEEE's name any IEEE Standards publication even though it may include portions of this contribution; and at the IEEE's sole discretion to permit others to reproduce in whole or in part the resulting IEEE Standards publication. The contributor also acknowledges and accepts that this contribution may be made public by IEEE 802.16.			
Patent Policy and Procedures	The contributor is familiar with the IEEE 802.16 Patent Policy and Procedures < <u>http://ieee802.org/16/ipr/patents/policy.html&gt;</u> , including the statement "IEEE standards may include the known use of patent(s), including patent applications, provided the IEEE receives assurance from the patent holder or applicant with respect to patents essential for compliance with both mandatory and optional portions of the standard." Early disclosure to the Working Group of patent information that might be relevant to the standard is essential to reduce the possibility for delays in the development process and increase the likelihood that the draft publication will be approved for publication. Please notify the Chair < <u>mailto:chair@wirelessman.org&gt;</u> as early as possible, in written or electronic form, if patented technology (or technology under patent application) might be incorporated into a draft standard being developed within the IEEE 802.16 Working Group. The Chair will disclose this notification via the IEEE 802.16 web site < <u>http://ieee802.org/16/ipr/patents/notices&gt;</u> .			

### 1. Introduction

The proposed MAC handover scheme will enable an 802.16e compliant MS to handover seamlessly in an MR network following the MAC handover procedure defined in subclause 6.3.22 of IEEE 802.16e-2005. This contribution proposes additions/modifications to Network Topology Advertisement and MS scanning procedure defined in subclause 6.3.22.1 of IEEE 802.16e-2005.

Figure 1 depicts the seven handover cases that are covered in this contribution. Please refer to Sections 1.1 and 1.3 of [1] for terminologies and assumptions used in this contribution.

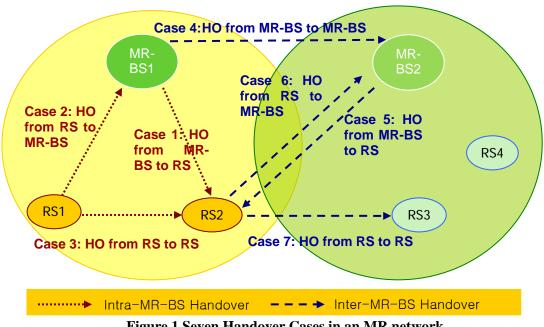


Figure 1 Seven Handover Cases in an MR network

#### 2. Network topology acquisition to aid a MS handover

#### 2.1 Network Advertisement

An access station (i.e. MR-BS or RS) shall periodically broadcast a MOB\_NBR-ADV message to all MSs that belong to its coverage. The MOB\_NBR-ADV message includes access link channel information of other infrastructure stations(ISs). Since the objective of the MOB\_NBR-ADV is to aid in handover, the stations in the list are potential target access stations recommended by the broadcasting access station for all MSs directly connected to it. This facilitates quick MS synchronization with the target access station by removing the need for an MS to monitor UCD/DCD broadcasts.

Parameters for the recommended stations in a MOB\_NBR-ADV message can be found in Table 1. While this information is obtained over the backbone in the legacy 802.16e network, it may be obtained over relay links as well as the backbone in an MR network.

Therefore, we propose two new MAC management message NBR\_ADV-INFO and

*NBR\_ADVINFO-REQ* in an MR network for this operation. These two message formats can be found in Section 3.

In a centralized MR network using simple RSs, an MR-BS owns all the information to generate a MOB\_NBR-ADV message for every subordinate RS in its MR-Cell. In this case, an MR-BS generates an MOB\_NBR-ADV message for individual simple RS and delivers this to it using primary CID between the MR-BS and the RS. Then, the RS simply broadcasts the received MOB\_NBR-ADV message contents to its MSs. For this case, new messages are unnecessary.

On the other hand, depending on the capability of RSs in a Hybrid or Distributed system, an MR-BS is assumed to have some parameter values for its subordinate RSs but there might be other parameter values that each RS needs to inform the MR-BS. In this case, an RS informs the MR-BS of those parameter values by transmitting a NBR\_ADV-INFO message using primary CID between the MR-BS and the RS. For example, if UCD configuration change is determined by an RS, the RS should update the MR-BS on UCD configuration change count value. In order to help RSs with obtaining the information to generate a MOB\_NBR-ADV message, the MR-BS first determines a list of ISs in each subordinate RS's MOB\_NBR-ADV. (The algorithm used to determine the list for each RS is out of scope for this proposal.) Next, the MR-BS transmits a NBR\_ADV-INFO message to each subordinate RS including access channel information about the determined list of ISs for its MOB\_NBR-ADV message. Whenever there is a change in terms of the member of IS list in a MOB\_NBR-ADV message broadcasted by a particular RS or in terms of any parameter value of any IS in the list, the MR-BS transmits NBR\_ADV-INFO to update the affected RSs.

As an alternative, depending on the capability of RSs, an RS is allowed to provide its upstream and downstream stations with its own access link information using a NBR ADV-INFO message. Hence, RSs can collect the information from its upstream and downstream stations without using multi-hop path to the MR-BS. To obtain access link information for ISs that are not upstream or downstream to the RS but are potential target access stations of MSs, the RS can send a NBR\_ADVINFO-REQ message to the MR-BS with the identity of the ISs of interest. When an upstream RS receives the NBR\_ADVINFO-REQ message from its downstream RS, it reads Requested\_Station\_ID parameter to see if it owns the information of any requested ISs. If so, the upstream RS responds with a NBR ADV INFO message to the downstream RS. Then, if there are other Requested\_Station\_ID(s) that it couldn't provided the information, it forwards the NBR ADVINFO-REQ message to its upstream IS. Resultantly, if access link information of all the requested IS can be provided by intermediate RSs, the message doesn't have to be delivered to the MR-BS. This can reduce the communication overhead by reducing the size of the message and the number of the message forwarding. An RS may learn about which other ISs besides its upstream and downstream ISs might be potential target access stations for MSs in its coverage area by reading MOB\_SCN-REP messages from the MSs.

The access station prepares a MOB\_NBR-ADV message based on the information collected from the received *NBR\_ADV-INFO* messages and from other means if any. Then, the access station transmits the MOB\_NBR-ADV message to its associated MSs.

If a recommended station in a MOB\_NBR-ADV message involves an Intra MR-BS handover, the bit numbers 0-7 of HO process optimization field in MOB\_NBR-ADV are likely set to 1. Those values are used to indicate omission of some network re-entry message exchanges including SBC-REQ message, PKM authentication messages, network address acquisition messages, time of day acquisition messages, and TFTP management messages as well as to enable full service/operational state transfer and post handover data forwarding.

Table 1. Parameters in a MOB_NBR-ADV	message	that	need	to	be	obtained	from
potential target stations							

MOB_NBR-ADV		
PHY Profile ID		
• FA Index		
• BS EIRP		
Preamble Index/ Subchannel Index		
HO Process Optimization		
Scheduling Service Supported		
DCD Configuration Change Count		
UCD Configuration Change Count		
Mobility feature supported		
• DCD_settings		
• UCD_settings		
• PHY Mode ID		

#### 2.2 MS scanning

An access MR-BS or RS may allocate scanning intervals to an MS seeking and monitoring suitability of a potential target access station for a handover. As defined in IEEE 802.16e-2005, an MS may request an allocation of scanning intervals and a certain type of association with each potential target access station using a MOB\_SCN-REQ message. The function of association is to enable the MS to acquire and record ranging parameters and service availability information for the purpose of proper selection of handover target and/or expediting a future handover to a target access station. In IEEE 802.16e network, three association levels are defined.

Association Level 0: Scan/Association without coordination Association Level 1: Association with coordination Association Level 2: Network assisted association reporting

The requested association level is encoded in the *scanning type* field of the MOB\_SCN-REQ message. Upon receiving a MOB\_SCN-REQ message, the access station responds with a MOB\_SCN-RSP message. As in IEEE 802.16e-2005, the access station can also issue an unsolicited MOB\_SCN-RSP. In the MOB\_SCN-RSP message, the access station encodes the association details including scanning type and ranging region at a predefined rendezvous time in terms of relative frame number. Association levels 1 and 2 require coordination between the MS and the requested potential target access station. The coordination will be facilitated by the MS's current access station.

In IEEE 802.16e-2005, coordination between BSs can be achieved over the backbone. However, the coordination needs to take place over the relay links and/or the backbone in 802.16j networks. Therefore, we design two new MAC management message  $ST\_SCN$ -REQ and  $ST\_SCN$ -RSP for the coordination over the relay links.

When the scanning type of a requested potential target access in the MOB\_SCN-REQ message >=1, we propose the following response:

• **Default**: As the simplest solution, set "Scanning Type = 0" for the requested station in the MOB\_SCN-RSP message. In this case, additional MAC management message exchange over relay links is not necessary. However, this case will not provide a reserved ranging

region and thus the MS has to use contention –based ranging allocations.

• **Optional**: The access station may request coordination with the recommended station specified in the MOB\_SCN-REQ message via an exchange of *ST\_SCN-REQ* and *ST\_SCN-RSP*. The procedure to exchange these messages can be found in Table 2 (a) and (b).

As in IEEE 802.16e-2005, when association level 2 is chosen, the current access station needs to collect RNG-RSP from the potential target access station(s) that have received the CDMA ranging code from the MS, and then to transmit the aggregated RNG\_RSP information to the MS using the MOB\_ASC\_REP message. In an MR network, RNG-RSP will be transmitted to the current access station over the relay links and/or the backbone.

Figure 2 shows an example of signaling in relation to MOB\_SCN-REQ/RSP and ST\_SCN-REQ/RSP for six cases of Figure 1 (except Case 4). Case 4 is not included because it follows the 802.16e procedure exactly.

Recomm	MR-BS in the same MR cell	RS in the same MR cell
MR-BS	N/A	The access MS-BS and recommended RSs can be k-hop (k≥1) away from each other. They know a relay path to reach each other because the RSs are under control of the access MR-BS. Therefore, they communicate with each other using this k- hop path. If the MR-BS does not know the allocation detail at the target access RS: (1) The access MR-BS issues a <i>ST_SCN-</i> <i>REQ</i> message destined to the recommended RSs. (2) Upon receiving the request, the recommended RS responds with a <i>ST_SCN-RSP</i> message. If the MR-BS knows the allocation at the target access RS, the MR-BS can reply to the MS with a MOB_SCN-RSP message without consulting the target access RS.

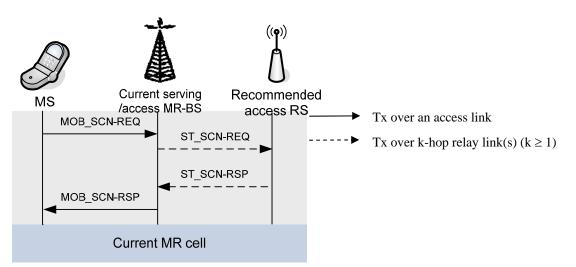
# Table 2 Signaling process for ST\_SCN-REQ/RSP messages(a) when the recommended target is for Intra MR-BS handover

	The access RS and recommended MR-BS can be k-hop ( $k\geq 1$ ) away from each other. They know a relay path to reach each other because the RSs are under control of the access MR-BS. Therefore, they communicate with each other using this k-hop path. (1) The access RS issues a <i>ST_SCN-REQ</i> message destined to the serving	If access and recommended RSs can communicate directly over the 1-hop relay link between them: (1) The access RS issues a <i>ST_SCN-REQ</i> message directly destined to the recommended RSs. (2) Upon receiving the request, the recommended RS replies to the access RS with a <i>ST_SCN-RSP</i> message.
RS	<ul><li>MR-BS.</li><li>(2) Upon receiving the request, the serving MR-BS replies with a <i>ST_SCN-RSP</i> message.</li></ul>	Both RSs have a k-hop $(k\geq 1)$ relay path to the serving MR-BS. If the access and recommended RSs cannot communicate directly (i.e., no 1-hop relay link between them):
		<ol> <li>The current access RS issues a <i>ST_SCN-REQ</i> message destined to the serving MR-BS.</li> <li>Then, the MR-BS forwards this request message to the recommended RSs.</li> <li>Upon receiving the request, the recommended RS replies to the MR-BS with a <i>ST_SCN-RSP</i> message.</li> <li>Then, the MR-BS transmits a <i>ST_SCN-RSP</i> message to the current access RS.</li> </ol>
		If the MR-BS knows the allocation detail at the target access RS, the steps (2) and (3) are skipped.

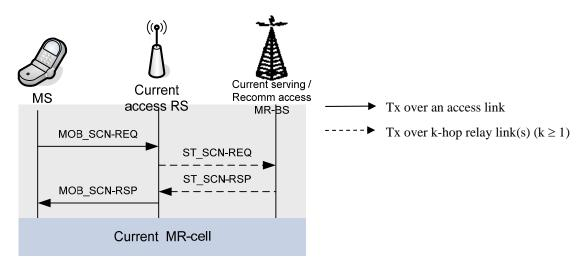
## (b) when the recommended target is for Inter MR-BS handover

Recomm	MR-BS in a different MR cell	RS in a different MR cell
MR-BS	Follows the procedure as defined in IEEE 802.16e-2005-2005	The current access MMS-BS and recommended RSs don't have knowledge of a relay path to reach each other because the RSs are under control of the different MR-BS. (1) The current access MR-BS transmits the request over the backbone destined to the serving MR-BS of the recommended access RS. (2) The serving MR-BS of the recommended access RS transmits a $ST\_SCN-REQ$ message to the recommended RS via k-hop (k≥1) relay

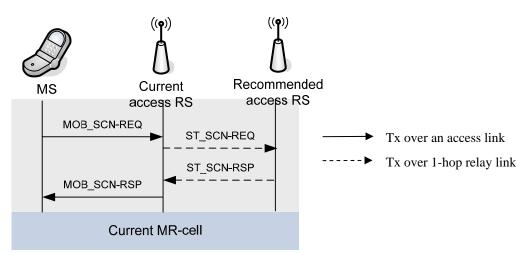
		<ul> <li>path.</li> <li>(3) Upon receiving the request, the recommended RS transmits a <i>ST_SCN-RSP</i> message to its serving MR-BS.</li> <li>(4) The serving MR-BS of the recommended access RS responds to the current access MR-BS over the backbone.</li> <li>If the serving MR-BS of the recommended RS knows the allocation detail at the target access RS, steps (2) and (3) are skipped.</li> </ul>
RS	The current access RS and the recommended MR-BSs don't have knowledge of a relay path to reach each other because the RS is not under control of the recommended MR-BS. (1) The current access RS issues a <i>ST_SCN-REQ</i> message destined to its serving MR-BS. (2) Upon receiving the request, the current serving MR-BS transmits the request over the backbone to obtain the information from the recommended MR-BS. (3) Upon receiving the response over the backbone, the serving MR-BS transmits the <i>ST_SCN-RSP</i> message to the current access RS.	Both RSs have a k-hop (k) are supped. Both RSs have a k-hop (k) prelay path to their serving MR-BSs. (1) The access RS issues a $ST\_SCN$ -REQ message destined to the current serving MR-BS. (2) Then, the current serving MR-BS forwards this request message to the target serving MR-BS over the backbone (3) The target serving MR-BS transmits the $ST\_SCN$ -REQ message to the recommended target access RS and receives a reply with a $ST\_SCN$ -RSP message from it. (4) Then, the target serving MR-BS replies to the current serving MR-BS and then the current serving MR-BS delivers the $ST\_SCN$ -RSP message to the current access RS. If the serving MR-BS of the target access RS knows the allocation detail at the recommended target access RS, step (3) is skipped.



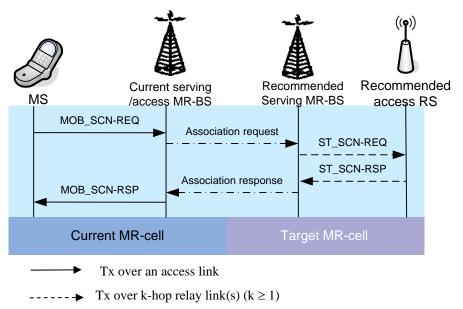
(a) Case1: Current access station is an MR-BS and recommended station is an RS in the same MR-cell. This is an example flow when the MR-BS does not know the recommended RS's ranging allocation detail for the MS.



(b) Case2: Current access station is an RS and recommended station is serving an MR-BS in the same MR-cell

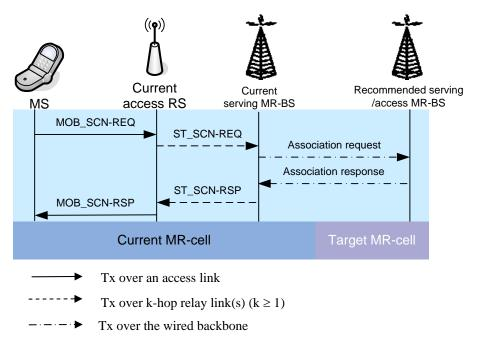


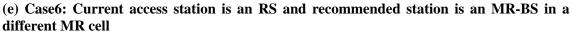
(c) Case3: Current access station is an RS and recommended station is another RS in the same MR cell. This flow is an example when a direct 1-hop relay link exists between the current and recommended access RSs.

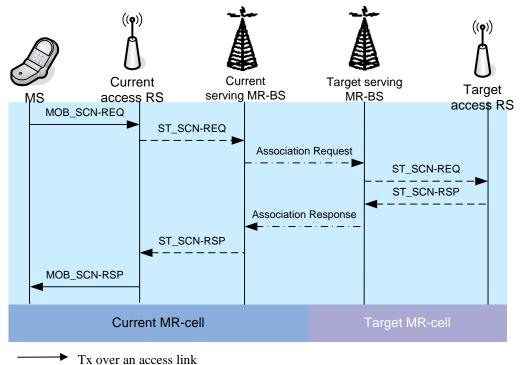


- - -  $\rightarrow$  Tx over the wired backbone

(d) Case5: Current access station is an MR-BS and recommended station is an RS in a different MR-cell. This is an example flow when the MR-BS does not know the recommended RS's ranging allocation detail for the MS.







- Tx over k-hop relay link(s) ( $k \ge 1$ )
- --- Tx over the wired backbone

(f) Case7: Current access station is an RS and recommended station is another RS in a different MR cell. This flow is an example when the MR-BS doesnot know the allocation detail the target access RS.

Figure 2. An example of signaling message exchanges for MS scanning (Other flows are

#### possible for each case.)

#### 2.3 Cell Reselection

Cell reselection refers to the process where the MS determines a handover target through scanning and ranging. MS may use neighbor station information acquired from a decoded MOB\_NBR-ADV message or may make a scanning request to perform cell reselection. MS cell reselection is processed according to 6.3.22.2.1 of IEEE 802.16e-2005. No change of this part is necessary for 802.16j networks.

#### 3. Proposed Text

[Editor's note: Figure and table numbers are subject to change when the text is inserted into the amendment. The figures and tables appeared in the above sections will not be repeated in this section]

#### [Insert the following at the end of subclause 6.3.22.1.1]

For an MR network, an access station (i.e. MR-BS or RS) shall broadcast information about the network topology using the MOB\_NBR-ADV message. An access station may obtain the access channel information of other infrastructure stations over the backbone and/or over the relay links. Since the objective of a MOB\_NBR-ADV message is to aid in MS handover, the stations listed in a MOB\_NBR-ADV message are potential target access stations recommended by the broadcasting access station for all MSs directly connected to it.

In a centralized MR network using simple RSs, an MR-BS owns all the information to generate a MOB\_NBR-ADV message for every subordinate RS in its MR-Cell. In this case, an MR-BS generates an MOB\_NBR-ADV message for individual simple RS and delivers this to it using primary CID between the MR-BS and the RS. Then, the RS simply broadcasts the received MOB\_NBR-ADV message contents to its MSs. For this case, new messages are unnecessary.

On the other hand, depending on the capability of RSs in a hybrid or distributed MR system, an MR-BS is assumed to have some parameter values for its subordinate RSs but there might be other parameter values that each RS needs to inform the MR-BS. In this case, an RS informs the MR-BS of those parameter values by transmitting a NBR\_ADV-INFO message using primary CID between the MR-BS and the RS. For example, if UCD configuration change is determined by an RS, the RS should update the MR-BS on UCD configuration change count value. In order to help RSs with obtaining the information to generate a MOB\_NBR-ADV message, the MR-BS first determines a list of ISs in each subordinate RS's MOB NBR-ADV. (The algorithm used to determine the list for each RS is out of scope for this proposal.) Next, the MR-BS transmits a NBR\_ADV-INFO message to each subordinate RS including access channel information about the determined list of ISs for its MOB\_NBR-ADV message. Whenever there is a change in terms of the member of IS list in a MOB\_NBR-ADV message broadcasted by a particular RS or in terms of any parameter value of any IS in the list, the MR-BS transmits NBR\_ADV-INFO to update the affected RSs.

As an alternative, depending on the capability of RSs, an RS is allowed to provide its upstream and downstream stations with its own access link information using a NBR\_ADV-INFO message. Hence, RSs can collect the information from its upstream and downstream stations without using multi-hop path to the MR-BS. To obtain access link information for ISs that are not upstream or downstream station to the RS but are potential target access stations of MSs, the RS can send a NBR\_ADVINFO-REQ message to the MR-BS with the identity of the ISs of interest. When an upstream RS receives the NBR\_ADVINFO-REQ message from its downstream RS, it reads Requested\_Station\_ID parameter to see if it owns the information of any requested ISs. If so, the upstream RS responds with a NBR ADV INFO message to the downstream RS. Then, if there are other Requested\_Station\_ID(s) that it couldn't provided the information, it forwards the NBR\_ADVINFO-REQ message to its upstream IS. Resultantly, if access link information of all the requested IS can be provided by intermediate RSs, the message doesn't have to be delivered to the MR-BS. This can reduce the communication overhead by reducing the size of the message and the number of the message forwarding. An RS may learn about which other ISs besides its upstream and downstream ISs might be potential target access stations for MSs in its coverage area by reading MOB\_SCN-REP messages from the MSs.\_

The access station prepares a MOB\_NBR-ADV message based on the information collected from the received *NBR\_ADV-INFO* messages. Then, the access station transmits the MOB\_NBR-ADV message to its associated MSs.

If a recommended station in a MOB\_NBR-ADV message involves an Intra MR-BS handover, the bit numbers 0-7 of HO process optimization field in MOB\_NBR-ADV are likely set to 1. Those values are used to indicate omission of some of network re-entry message exchanges including SBC-REQ message, PKM authentication messages, network address acquisition messages, time of day acquisition messages, and TFTP management messages as well as to enable full service/operational state transfer and post handover data forwarding.

[Insert new subclause 6.3.22.1.3.4]

#### 6.3.22.1.3.4 Association in an MR network

Association levels 1 and 2 require coordination between the MS and the requested potential target access station. The coordination can be facilitated by the MS's current access station over the relay links as well as over the backbone. Two MAC management messages, i.e., *ST\_SCN-REQ* and *ST\_SCN-RSP* are used over the relay links for the coordination.

When the scanning type of a requested potential target access in the MOB\_SCN-REQ message  $\geq =1$ , the following responses are possible:

- **Default**: Set "Scanning Type = 0" for the requested station in the MOB\_SCN-RSP message.
- **Optional**: The access station may request coordination with the recommended station specified in the MOB\_SCN-REQ message via an exchange of *ST\_SCN-REQ* and *ST\_SCN-REQ*. The procedure to exchange these messages can be found in Table 2 (a) and (b).

When association level 2 is chosen, the current access station needs to collect RNG-RSP from the potential target access station(s) that have received the CDMA ranging code from the MS, and then to transmit the aggregated RNG RSP information to the MS using the MOB\_ASC\_REP message. In an MR network, RNG-RSP may be transmitted to the current access station over the relay links as well as the backbone.

[Editor's note: Include Table 2 here]

[Insert new subclause 6.3.2.3.xx]

#### 6.3.2.3.XX NBR\_ADVINFO-REQ

This message is used by an RS to make a request of access channel information of other ISs to the serving MR-BS. This message can be read by the intermediate RSs. The CID encoded in the

general MAC header is the primary CID between an RS and an MR-BS or between the requesting RS and its upstream RS.

Syntax	Size	Notes
	(bits)	
<pre>NBR_ADVINFO-REQ_Message_format() {</pre>		
Management Message Type = TBD	TBD	
N_Requested_Stations		
For (i =0; i <n_stations_info; i++){<="" td=""><td>TBD</td><td></td></n_stations_info;>	TBD	
Requested_Station ID	<u>48</u>	
Padding	TBD	Padding to reach byte boundary
<u>}</u>		

[Insert new subclause 6.3.2.3.xx]

#### 6.3.2.3.XX NBR\_ADV-INFO

This message is used by an MR-BS or an RS to inform access link channel information over relay links.

	a.	
<u>Syntax</u>	Size	Notes
	<u>(bits)</u>	
<pre>NBR_ADV-INFO_Message_format() {</pre>		
Management Message Type = TBD	TBD	
<u>N_Stations_Info</u>		
For (i =0; i <n_stations_info; i++){<="" td=""><td>TBD</td><td></td></n_stations_info;>	TBD	
Station ID	<u>48</u>	
Serving_MR-BS_indicator	<u>1</u>	If this parameter is set to 1, serving MR-BS
		ID of the RS of interest is included in the
		message.
If (Serving_MR-BS_indicator=1){		
Associated serving MR-BS ID	48	
1		
Action_Type	2	This parameter indicates that
		0: Add (Add this station to the list for
		MOB_NBR-ADV message)
		1: Remove (Remove this station from the
		list for MOB_NBR-ADV message)
		2: Update (Update the information about
		this station)
		3: Information (The information on the
		station is encoded in the message. But the
		action can be determined by the receiving
		station)
TLV encoded information		
}		
Padding	TBD	Padding to reach byte boundary
}	<u> </u>	

The CID encoded in the general MAC header is the primary CID between an RS and an MR-BS or between the requesting RS and its upstream RS.

The following TLV parameters can be included whenever the value of the parameter is changed. The entire set of parameter values can be transmitted if necessary (.i.e., longer period or when a new RS(s) enters a network):

#### PHY Profile ID

The PHY Profile ID is the aggregate ID's including the Co-located FA Indicator bit, the FA Configuration indicator bit, Time/Frequency Synchronization Indicator, BS EIRP Indicator, DCD/UCD Reference Indicator, FA Index Indicator, and the FA (Frequency Assignment) number. For systems using OFDM or OFDMA, the bit-by-bit definition of the PHY Profile ID is shown in Table 108h.

#### FA Index

Only if the FA Index Indicator bit in the PHY Profile ID is set to 1, the FA Index follows the PHY Profile ID. In addition, if the FA Indicator is followed, the DL center frequency shall be omitted in the DCD/UCD difference TLV information. The bit-by-bit definition shall be determined by a service provider or a governmental body like FCC.

#### **BS EIRP**

The neighbor BS EIRP is listed in a signed integer form from -128 to 127 in units of dBm. The 'BS EIRP' field shall be omitted if the BS EIRP Indicator bit in PHY Profile ID is set zero.

#### **HO Process Optimization**

HO Process Optimization is provided as part of this message is indicative only. HO process requirements may change at time of actual HO. For each Bit location, a value of '0' indicates the associated reentry management messages shall be required, a value of '1' indicates the reentry management message may be omitted. Regardless of the HO Process Optimization TLV settings, the target BS may send unsolicited SBC-RSP and/ or REG-RSP management messages:

Bit #0: Omit SBC-REQ/RSP management messages during re-entry processing

Bit #1: Omit PKM Authentication phase except TEK phase during current re-entry processing Bit #2: Omit PKM TEK creation phase during re-entry processing

Bit #3: Omit REG-REQ/RSP management during current re-entry processing

Bit #4: Omit Network Address Acquisition management messages during current reentry processing

Bit #5: Omit Time of Day Acquisition management messages during current reentry processing Bit #6: Omit TFTP management messages during current re-entry processing Bit #7: Full service and operational state transfer or sharing between serving BS and target BS (ARQ, timers, counters, MAC state machines, etc...)

#### Scheduling Service Supported

The Scheduling Service Supported field is present only if Bit #3 of Skip-optional-fields is 0. Bitmap to indicate if BS supports a particular scheduling service. 1 indicates support, 0 indicates not support: Bit #0:Unsolicited Grant Service (UGS) Bit #1:Real-time Polling Service (rtPS) Bit #2:Non-real-time Polling service (nrtPS)

#### Bit #3:Best Effort

Bit #4:Extended real-time Polling Service (ertPS) If the value of Bit #0 through #4 is 0b00000, it indicates no information on service available.

#### **DCD Configuration Change Count**

Represents the 4 LSBs of the Neighbor BS current DCD configuration change count.

#### **UCD Configuration Change Count**

Represents the 4 LSBs of the Neighbor BS current UCD configuration change count. For each advertised Neighbor BS, the following TLV parameters may be included:

#### **Mobility Feature Supported**

Same as in 11.7.14.1. When Mobility Feature Supported bit indicate support for idle mode, following TLV parameters may be included:

#### **DCD\_settings**

The DCD\_settings is a TLV value that encapsulates a DCD message (excluding the generic MAC header and CRC) that may be transmitted in the advertised BS downlink channel. This information is intended to enable fast synchronization of the MS with the advertised BS downlink. The DCD settings fields shall contain only neighbor's DCD TLV values that are different from the serving BS corresponding values. For values that are not included, the MS shall assume they are identical to the corresponding values of the serving BS. The duplicate TLV encoding parameters within a Neighbor BS shall not be included in DCD setting.

#### UCD\_settings

The UCD\_settings is a TLV value that encapsulates a UCD message (excluding the generic MAC header and CRC) that may be transmitted in the advertised BS downlink channel. This information is intended to enable fast synchronization of the MS with the advertised BS uplink. The UCD settings fields shall contain only neighbor's UCD TLV values that are different from the serving BS's corresponding values. For values that are not included, the MS shall assume they are identical to the serving BS's corresponding values. The duplicate TLV encoding within a Neighbor BS shall not be included in UCD setting.

#### PHY Mode ID (see 11.18.1)

<u>a 16-bit value that specifies the PHY parameters, including channel bandwidth, FFT size, cyclic prefix, and frame duration.</u>

[Insert new subclause 11.xx]

#### 11.XX NBR\_ADV-INFO Management Message Encoding

Name	Туре	Length (bits)
	(1bytes)	
PHY Profile ID	<u>1</u>	8
FA Index	2	8
BS EIRP	<u>3</u>	8
Preamble Index/ Subchannel Index	<u>4</u>	8
BS EIRP	<u>5</u>	8
Scheduling Service Supported	<u>6</u>	8

DCD Configuration Change Count	7	<u>4</u>
UCD Configuration Change Count	<u>8</u>	<u>4</u>
DCD_settings	<u>9</u>	variable
UCD_settings	<u>10</u>	variable
Neighbor BS trigger	<u>11</u>	variable
PHY Mode ID	<u>12</u>	<u>8</u>

[Insert new subclause 6.3.2.3.xx]

#### 6.3.2.3.XX ST\_SCN-REQ

A current access station issues this message to negotiate the association level with a target access station and thus provide MSs with the appropriate scanning opportunity.

Syntax	Size	Notes
	(bits)	
<pre>ST_SCN-REQ_Message_format() {</pre>		
Management Message Type = TBD	TBD	
Recommended station ID	<u>48</u>	
Current access station ID	<u>48</u>	
Requested MS ID	<u>48</u>	
Requested Scanning Type	<u>3</u>	
Padding	TBD	Padding to reach byte boundary
]		

[Insert new subclause 6.3.2.3.xx]

#### 6.3.2.3.XX ST\_SCN-RSP

#### This is a reply message to ST\_SCN-REQ

Syntax	Size	Notes
	(bits)	
<u>ST_SCN-RSP_Message_format() {</u>		
Management Message Type = TBD	TBD	
Recommended target station ID	<u>48</u>	
Current access station ID	<u>48</u>	
Associated MS ID	<u>48</u>	
Scanning Type	<u>3</u>	
If (Scanning type $> 0$ ){		
Rendezvous time	<u>8</u>	
CDMA_code	<u>8</u>	
Transmission_opportunity offset	<u>8</u>	
}		
Padding	TBD	Padding to reach byte boundary
}		

#### References

[1] IEEE C802.16j-06/217, "Overview of the proposal for MS MAC handover procedure in an MR Network," Nov. 2006