Project	IEEE 802.16 Broadband Wireless Access Working	Group http://ieee802.org/16>			
Title	Management CID allocation				
Date Submitted	2007- <u>05-0803-05</u>				
Source(s)	Kenji Saito , Takashi Inoue KDDI R&D Laboratories Inc. <u>Corporation</u> 3-10-10, Iidabashi, Chiyoda-ku, Tokyo 102-8460 Japan	Voice: +81 46 847 634780 5061 9967 Fax: +81 46 847 0947 kenjisaito@kddilabs.jp@kddi.com			
	Hikarino-oka 7-1, Yokosuka, Kanagawa 239-0847, Japan				
	Sungjin Lee, Hyunjeong Kang, HyoungKyu Lim Samsung Electronics	Voice: +82 31 279 5248 Fax: +82 31 279 5130 steve.lee@samsung.com			
	Mohsin Mollah , Masahito Asa Motorola Japan Ltd 3-20-1, Minami-Azabu, Minato-ku Tokyo 106-8573 Japan	Voice: +81 3 5424 3209 mohsin@motorola.com			
	Aik Chindapol Jimmy Chui Hui Zeng Siemens Corporate Research Princeton, NJ, 08540, USA	Voice: +1 609 734 3364 Fax: +1 609 734 6565 Email: aik.chindapol@siemens.com			
	Teck Hu Siemens Networks Boca Raton, FL 33431, USA				
	Yuan-Ying Hsu Telcordia Applied Research Center Taiwan Co., Taipei, Taiwan	yyhsu@tarc-tw.research.telcordia.com			
	Jen-Shun Yang, Tzu-Ming Lin, Wern-Ho Sheen, Fang-Ching Ren, Chie Ming Chou, I-Kang Fu Industrial Technology Research Institute (ITRI)/ National Chiao Tung University (NCTU), Taiwan 195,Sec. 4, Chung Hsing Rd. Chutung, Hsinchu, Taiwan 310, R.O.C.	jsyang@itri.org.tw			
	Masato Okuda Fujitsu Laboratories Ltd. Kamikodanaka 4-1-1, Kawasaki, 211-8588, Japan	Voice: +81-44-754-2811 <u>Fax: +81-44-754-2786</u> <u>okuda@jp.fujitsu.com</u>			
	Yuefeng Zhou Fujitsu Laboratories of Europe Ltd Hayes Park Central, Hayes End Road, Hayes,	Voice: +44 (0) 20 8573 4444 Fax: +44 (0) 20 8606 4539			

	Middlesex, UB4 8FE, UK	Yuefeng.zhou@uk.fujitsu.com		
	Wen Tong, G.Q. Wang, Hang Zhang, Peiying Zhu, Mo-Han Fong, David Steer, Gamini Senarath, Derek Yu Nortel 3500 Carling Avenue Ottawa, Ontario K2H 8E9	Voice: 1-613-763-1315 [mailto:wentong@nortel.com]		
Re:	This contribution is response to call for technical $\frac{1}{9}$ $$	oposal comments (IEEE 802.16j-		
Abstract	This document proposes how to assign Managemen	t CID to RS and relayed MS.		
Purpose	Discuss and adapt proposed text and message forma	ıt.		
Notice	This document has been prepared to assist IEEE 802.16. It is offered as a basis for discussion and is not binding on the contributing individual(s) or organization(s). The material in this document is subject to change in form and content after further study. The contributor(s) reserve(s) the right to add, amend or withdraw material contained herein.			
Release	The contributor grants a free, irrevocable license to contained in this contribution, and any modification Standards publication; to copyright in the IEEE's nate even though it may include portions of this contribute permit others to reproduce in whole or in part the recontributor also acknowledges and accepts that this IEEE 802.16.	s thereof, in the creation of an IEEE ame any IEEE Standards publication tion; and at the IEEE's sole discretion to sulting IEEE Standards publication. The		
Patent Policy and Procedures	The contributor is familiar with the IEEE 802.16 Pa http://ieee802.org/16/ipr/patents/policy.htm , including p receives assurance from the patent holder or applica compliance with both mandatory and optional portion the Working Group of patent information that might to reduce the possibility for delays in the development that the draft publication will be approved for public mailto:chair@wirelessman.org as early as possibly patented technology (or technology under patent application that the IEEE 802 disclose this notification via the IEEE 802.16 web standard being developed within the IEEE 802.16 web standard.	uding the statement "IEEE standards patent applications, provided the IEEE ant with respect to patents essential for ons of the standard." Early disclosure to the relevant to the standard is essential ent process and increase the likelihood cation. Please notify the Chair le, in written or electronic form, if plication) might be incorporated into a 2.16 Working Group. The Chair will		

Management CID allocation

Introduction

This contribution proposes a method of management CID assignment for mobile station (MS) through an RS in a mobile multihop relay (MMR) network.

Background

Figure 1 shows reference model of IEEE802.16j.

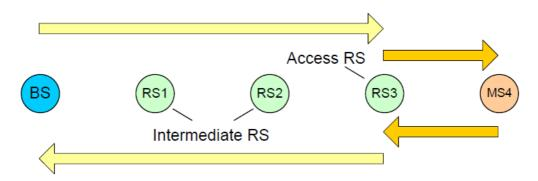


Figure 1 Reference Model of Network Entry for IEEE802.16j

Base station (MR-BS) and mobile station (MS) communicate through one or more relay stations (RSs). All RSs are assumed to transmit preamble and control messages.

In a simple RS case, RS only forwards messages and data with no processing. It is expected that many messages are exchanged between MR-BS and MS via RSs especially in-during network entry process. One method to reduce the round-trip time of the message transmission between MR-BS and MS is pre-assignment-allocation of management CIDs to an access RS. By using the CID pre-assignmentallocation, some message exchanges can be done exchanged between the access RS and MS without going back to BS.

Proposed method

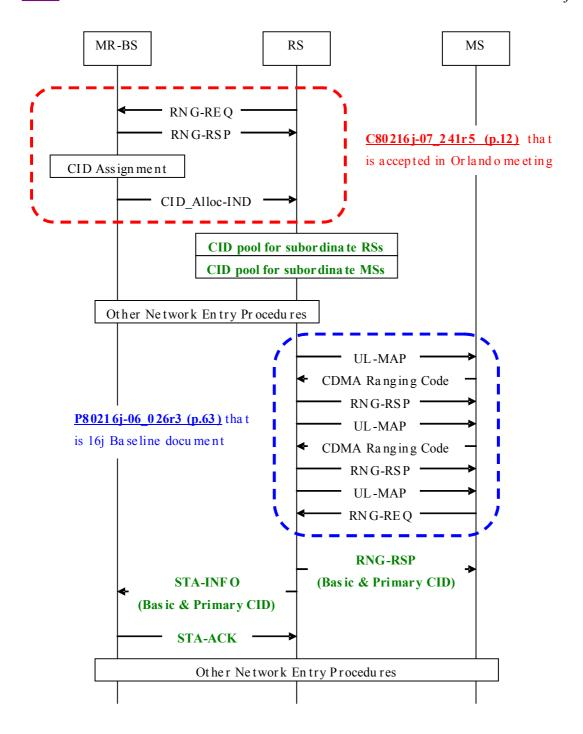
As an optional operation, we propose to pre-assign-allocation of CIDs to RSs.

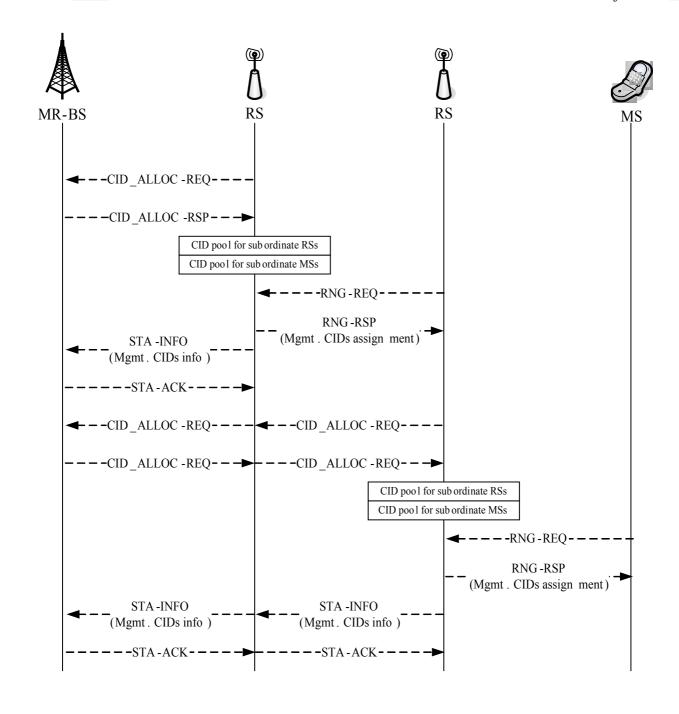
MR-BS can assign multiple management CIDs to RS during RS initial ranging process by using RNG-REQ/RSPCID-ALLOC-REQ/RSP messages. If management CID number is random, all the 16 bits CID numbers should be informed. It results in a long management message. To reduce the message length, consecutive CID number can be used. In that case, only two 16 bits CIDs of the first and last CID numbers are enough to be exchanged.

Additionally, systematic range assignment of RSs may provide further benefit [3]. Systematic range assignment means each superordinate RS has a range as the superset of the union of CIDs of all its subordinate RSs. Systematical CID allocation could embed network topology into CIDs to help RSs to find routing paths without storing all CIDs of subordinate RSs in the routing table. The management CID may be divided into two ranges; one is for MS and other one is for RS.

RS also can assign these CIDs or CID range to its subordinate node (MS or RS) on behalf of superordinate node (MR-BS or RS) during ranging network entry process or at any time whenever needed. In this process, although the management CIDs are assigned by RS, the MR-BS can manage the CID allocation. Because the RS notifies its superordinate node the information of the CID that the RS has

assigned to the MS, Example of these sequences is shown in figure 2. Since the number of these sequence is 2 nhops number of MS, this method contributes to effective use of network resource.





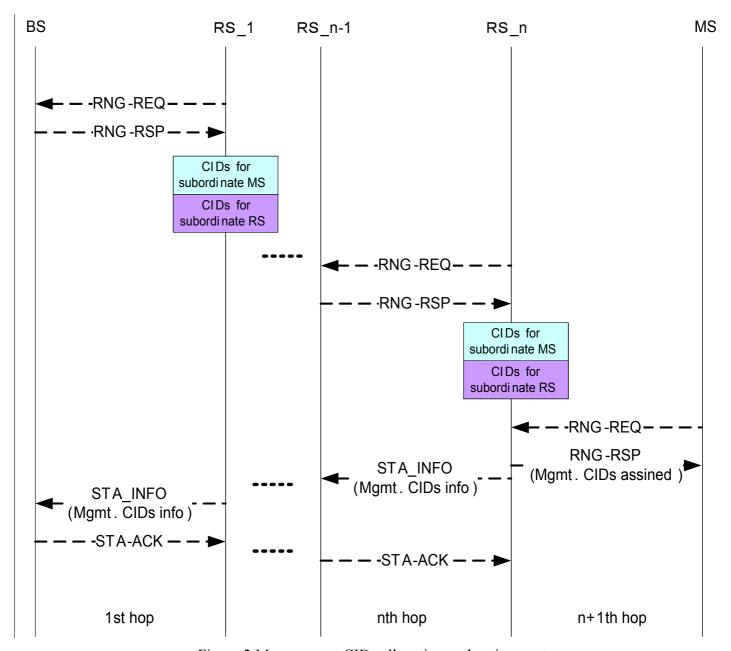


Figure 2 Management CIDs allocation and assignment

Text to be inserted into standard

6.3.2.3 MAC management messages
6.3.2.3.5 Ranging request (RNG-REQ) message
Insert the following text at the end of the 6.3.2.3.5:

The following TLV parameter shall be included in the RNG-REQ message when transmitted during RS initial entry to the network. Conventional MS ignores the parameter.

Requested number of management CID for MS
Requested number of management CID for RS
6.3.2.3.6 Ranging response (RNG-RSP) message
Insert the following text at the end of the 6.3.2.3.6:

The following TLV parameter shall be included in the RNG-RSP message when transmitted during RS initial entry to the network. The MR-BS could assign the range of RSs and MSs systematically or non-systematically. Conventional MS ignores the parameter.

CID allocation method

Range of management CID for MS

Range of management CID for RS

Insert new subclause 6.3.2.3.65 through 6.3.2.3.68:

6.3.2.3.XX 65 RS CID Allocation Request (CID_ALLOC-REQ) message

The CID_ALLOC-REQ message shall be transmitted by an RS at any time to make request for preallocation of primary and basic CIDs for <u>subordinate RSs and MSs</u>. The message format is shown in Table XX.

Table XX CID_ALLOC-REQ message format

Syntax	Size	Note
CID_ALLOC-REQ_Message_Format() {		
Management Message Type (TBD)	8 bits	
N_Code	16 bits	Number of primary and basic
		CIDs requested
STA_IND	1 bits	To identify the request for
		subordinate MS or RS
		<u>0: MS</u>
		<u>1: RS</u>
}		

Basic CID (in the MAC header)

The CID in the MAC header is the Basic CID for this RS, as assigned in the RNG-RSP message.

6.3.2.3.XX 66 RS CID Allocation Response (CID_ALLOC-RSP) message

The CID_ALLOC-RSP message shall be transmitted by the MMR-BS in response to the CID_ALLOC-REQ message from RS or at any time to pre-allocate primary and basic CIDs for MS. MMR-BS shall transmit the same message to an RS to de-allocate primary and basic CIDs previously allocated to an RS. The message format is shown in Table XX.

Table XX CID_ALLOC-RSP message format

Syntax	Size	Note
CID ALLOC-RSP Message Format() {		
Management Message Type (TBD)	8 bits	
- Alloc_IND	1 bit	1= Allocation
_		0=De-allocation
CID_Alloc_method	3 bits	θ : _contiguous method
		1=bit partition method
		<u>12~7 : _reserved</u>
If (CID_Alloe_method = =0) {		
Start	16 bits	Starting point of the CID-
- N Code	16 bits	Total number of CIDs
N_Code	10 0113	allocated for basic and primary CIDs
<u> </u>		primary CIDS
Else if (Alloe IND = =0) {		
If (CID_Alloe_method = =0) {		
Start	16 bits	Starting point of the CID-number
N_Code	16 bits	Total number of CIDs
_		de-allocated
		
		
}		

Basic CID (in the MAC header)

The CID in the MAC header is the Basic CID for this RS, as appears in the CID_ALLOC-REQ-message

6.3.2.3. XX67 Station Information (STA-INFO) message

The STA-INFO message shall be transmitted by the RS to identify a new station (MS or RS) is ready to enter to the network. RS shall include MS's information along with assigned primary and basic CIDs. The message format is shown in Table XX.

Table XX: STA_INFO message format

Syntax	Size	Note
STA-INFO_Message_Format() {		
Management Message Type (TBD)	8 bits	
MAC ID	48 bit	Station's MAC address
Primary management CID	16 bits	Primary management CID assigned from RS to the network entering station (MS/RS)
Basic CID	16 bits	Basic CID assigned from RS to the station (MS/RS)
Message number	4 bits	Message identification number in case of multiple messages
}		
TLV Encoded Information	variable	
}		

Basic CID (in the MAC header)

The CID in the MAC header is the Basic CID for this RS, as assigned in the RNG-RSP message.

6.3.2.3. XX68 Station Information Acknowledge (STA-ACK) message

The STA-ACK message shall be transmitted in response to STA-INFO by the MR-BS to notify the RS that new station's (MS/RS) information is received successfully. The message format is shown in Table XX.

Table XX STA-ACK message format

Syntax	Size	Note
STA-ACK_Message_Format() {		
Management Message Type (TBD)	8 bits	
Message number	4 bits	Message identification number
		in case of multiple messages
TLV Encoded Information	variable	
}		

Basic CID (in the MAC header)

The CID in the MAC header is the Basic CID for this RS, as appears in the STA-INFO message

6.3.9 Network entry and initialization

6.3.9.16	Support for network entry
6.3.9.16.1	MS network entry procedures in transparent RS systems
6.3.9.16.2	MS network entry procedures in non-transparent RS systems
6.3.9.16.3	RS network entry procedures in transparent RS systems
6.3.9.16.4	RS network entry procedures in non-transparent RS systems

Insert new subclause 6.3.9.16.5:

6.3.9.16.5 Optional network entry procedure with localized RS

6.3.9.16. 5.1 CID pre-assignment during RS network entry procedure allocation to localized RS

This RS network entry process is almost same as described in 6.3.9.16.2.1, except that the MR-BS or RS assigns the CID to its subordinate nodes.

The MR-BS may assign allocate a part of management CID range systematically or non-systematically to its subordinate RS during ranging process or by using CID_Alloc-INDLLOC-REQ/RSP messages at any time whenever needed. Systematic range assignment means each superordinate RS has a range as the superset of the union of CIDs of all its subordinate RSs. Systematical CID allocation could embed network topology into CIDs to help RSs to find routing paths without storing all CIDs of subordinate RSs in the routing table.

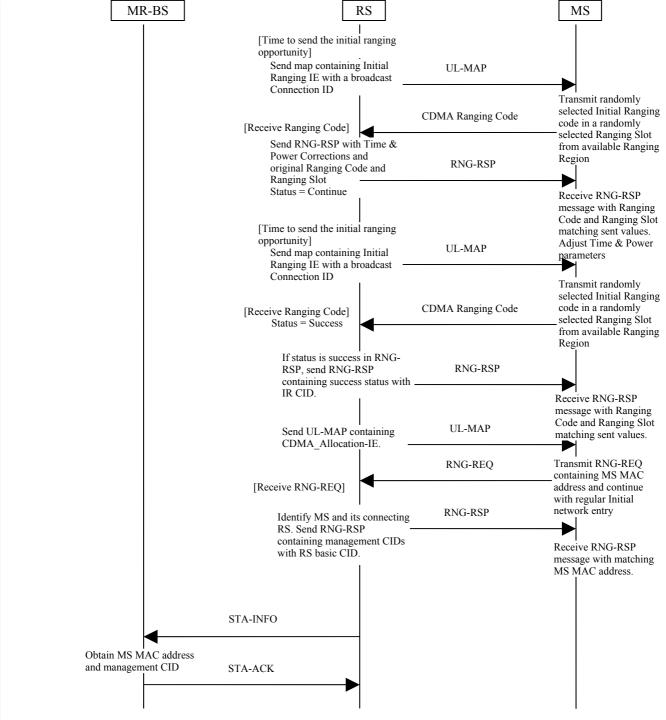


Figure xxx Ranging and automatic adjustments procedure with optional availability check at RS in MR mode

6.3.9.16.5.2 MS network entry procedure for localized non-transparent RS

This MS network entry process is almost same as described in 6.3.9.16.2.1, except that RS is assigned range of management CIDs by its super-ordinate node in advance. This section states that the RS may assigns the management CIDs to its subordinate nodes (MS or RS) <u>during initial ranging process. RS may pre-allocate CID range to subordinate RS using CID_AŁLOC-REQ/RSPlloc-IND messages on behalf of the MR-BS during the ranging process of these nodes or at any time whenever needed.</u>

When the time & power correction is finished between RS and MS, and the RS receives the RNG-REQ containing MS MAC address, the RS may reply the RNG-RSP containing the management CID that is assigned by the RS. In addition, the RS may inform the BS that a new station (MS or RS) is ready to enter to the network using STA-INFO/ACK message.

After assigning the basic and primary management CID to a MS, the MS and MR-BS continue network entry process as described in the 6.3.9.7 through 6.3.9.13 using MS's management CIDs. The RS shall relay management messages between them.

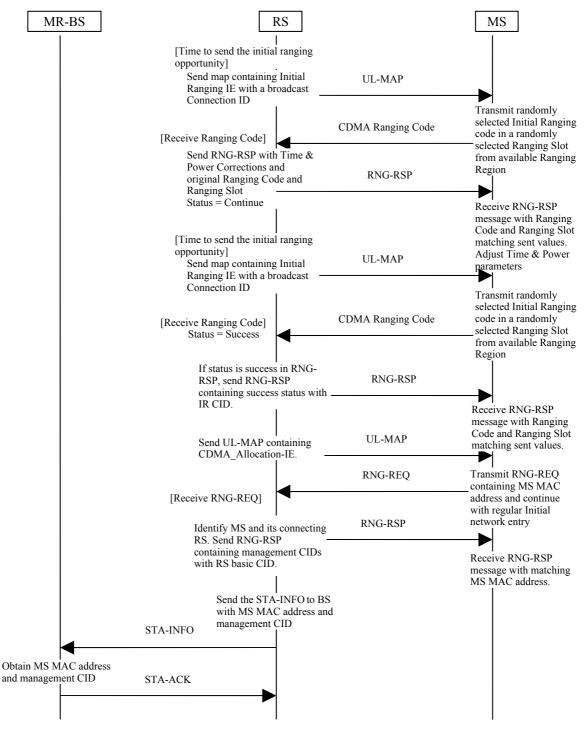


Figure xxx Ranging and automatic adjustments procedure with optional availability check at RS in MR mode

RNG-REQ message encodings

Insert the following entries into Table 364:

Table 364 – RNG-REQ message encodings

Name	Type	Length	Value	PHY
	(1 byte)		(variable-length)	Scope
Requested number of	XX	1	The number of management CID	OFDMA
management CID for MS			for subordinate MS	
Requested number of	XX	1	The number of management CID	OFDMA
management CID for RS			for subordinate RS	

RNG-RSP management message encodings

Insert the following entries into Table 367:

Table 367 - RNG-RSP message encodings

Name	Type	Length	Value	PHY
	(1 byte)	_	(variable-length)	Scope
CID allocation method	XX	1	Used to indicate the CID	OFDMA
			allocation method of RSs	
			0: contiguous method	
Range of management CID-	XX	4	If CID range allocation	OFDMA
for RS			method==0:	
			Byte#0-1: start number of CID	
			Byte#2-3: number of CIDs	
Range of management CID	XX	4	Byte#0-1: start number of CID	OFDMA
for MS			Byte#2-3: number of CIDs	

Reference

- [1] IEEE C802.16j-06/154, "Network entry procedure for MS in 802.16j"
- [2] IEEE C802.16j-06/281r3, "Management CID allocation"
 [3] IEEE C802.16j-07/241r5, "Systematic CID Allocation Connection Management and Relay Path Configuration"