Project	IEEE 802.16 Broadband Wireless Access Working Group <http: 16="" ieee802.org=""></http:>			
Title	R-FCH for Relay Zone			
Date	2007-04-19			
Submitted				
Source(s)	Kanchei (Ken) Loa, Yi-Hsueh Tsai, Voice: +886-2-2739-9616			
	Yung-Ting Lee, Hua-Chiang Yin, loa@iii.org.tw			
	Shiann-Tsong Sheu, Youn-Tai Lee,			
	Frank C.D. Tsai, Chih-Chiang Hsieh,			
	Heng-Iang Hsu			
	Institute for Information Industry			
	8F., No. 218, Sec. 2, Dunhua S. Rd.,			
	Taipei City, Taiwan.			
	[add co-authors here]			
Dat				
Re:	IEEE 802.16j-07/013: "Call for Technical Comments Regarding IEEE Project 802.16j"			
Abstract	This contribution provides R-FCH			
Purpose	Text proposal for 802.16j Baseline Document			
Notice	This document has been prepared to assist IEEE 802.16. It is offered as a basis for discussion			
	and is not binding on the contributing individual(s) or organization(s). The material in this			
	document is subject to change in form and content after further study. The contributor(s)			
	reserve(s) the right to add, amend or withdraw material contained herein.			
Release	The contributor grants a free, irrevocable license to the IEEE to incorporate material contained			
	in this contribution, and any modifications thereof, in the creation of an IEEE Standards			
	publication; to copyright in the IEEE's name any IEEE Standards publication even though it			
	may include portions of this contribution; and at the IEEE's sole discretion to permit others to			
	reproduce in whole or in part the resulting IEEE Standards publication. The contributor also			
	acknowledges and accepts that this contribution may be made public by IEEE 802.16.			
Patent	The contributor is familiar with the IEEE 802.16 Patent Policy and Procedures			
Policy and	<a href="http://ieee802.org/16/ipr/patents/policy.html">http://ieee802.org/16/ipr/patents/policy.html</a> , including the statement "IEEE standards may			
Procedures				
	assurance from the patent holder or applicant with respect to patents essential for compliance			
	with both mandatory and optional portions of the standard." Early disclosure to the Working			
	Group of patent information that might be relevant to the standard is essential to reduce the			
	possibility for delays in the development process and increase the likelihood that the draft			
	publication will be approved for publication. Please notify the Chair			
	<mailto:chair@wirelessman.org> as early as possible, in written or electronic form, if patented</mailto:chair@wirelessman.org>			
	technology (or technology under patent application) might be incorporated into a draft standard			
	being developed within the IEEE 802.16 Working Group. The Chair will disclose this			
	notification via the IEEE 802.16 web site <a href="http://ieee802.org/16/ipr/patents/notices">http://ieee802.org/16/ipr/patents/notices</a> .			

# **R-FCH for Relay Zone**

# Introduction

In IEEE 802.16j-026r3, there are three issues in section 8.4.4.7.3 R-FCH channel:

- (1) The subchannel allocation of R-FCH in RS\_Zone with FUSC or AMC permutation is not defined
- (2) FEC Code type and modulation type is not flexible enough.
- (3) RS-Zone prefix format for 128 FFT is not defined whose length is only 12 bits.

# Remedy

If RS\_Zone is FUSC or AMC permutation, the R-FCH shall be allocated as follows. For FFT sizes other than 128, the first 4 slots in the downlink part of subchannel contain the R-FCH. These slots contain 48 bits modulated by QPSK with coding rate 1/2 and repetition coding of 4. For FFT-128, the first slot in the downlink part of the subchannel is dedicated to R-FCH and repetition is not applied. Figure 3d depicts this structure.




Figure 3c R-FCH subchannel allocation for FUSC or AMC zone
OFDMA symbol index

The R-FCH shall be transmitted using QPSK rate 1/2 with four repetitions using the mandatory coding scheme (i.e., the R-FCH information will be sent on four subchannels with successive logical subchannel numbers). For FFT sizes other than 128, <u>the 24-bit DL Frame Prefix shall be duplicated to form a 48-bit block</u>, which is the minimal FEC block size. For the case of 128 FFT, the following compressed format shall be used for R-FCH. Before being mapped to the R-FCH, <u>the 12-bit DL Frame Prefix shall be repeated four times to form a 48-bit block</u>, which is the minimal FEC block size.

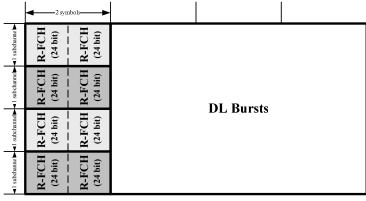



Figure 3a OFDMA FCH allocation for all FFT sizes except 128

Figure 3b OFDMA FCH allocation for 128 FFT



# **Text Proposal**

8.4.4.7.2 Frame structure for non-transparent mode

[Change the following text as indicated]:

## 8.4.4.7.2.1 MR-BS frame structure

The <u>first non-AAS</u> DL Relay\_Zone shall include a R-FCH and a R-MAP. In the DL Relay\_Zone, the subchannel allocation may be the same as that in the DL Access\_Zone. The R-FCH may be the same as the CH in the DL Access\_Zone. Other attributes of the MR-BS frame and the RS frame such as transition between modulation and coding presence of multiple zones, may be the same as those described in 8.4.4.2.

[Change the following text as indicated]:

8.4.4.7.2.2 Relay frame structure

The R-FCH and the R-DL-MAP shall be transmitted in the first non-AAS DL Relay zone that is in Tx mode

[Change the following text as indicated]:

## 8.4.4.7.3 R-FCH channel

If a DL RS\_Zone contains a R-FCH channel, the R-FCH channel shall be transmitted as FCH described in 8.4.4.2. The R-FCH contains the RS-Zone Prefix as described in 8.4.4.7.4. <u>In case that RS\_Zone is PUSC</u> permutation, the subchannel of R-FCH shall be allocated as FCH described in 8.4.4.4. In case that RS\_Zone is <u>FUSC or AMC permutation</u>, the first 4 slots in the downlink part of subchannel contain the R-FCH for FFT sizes other than 128. The first slot in the downlink part of the subchannel is dedicated to R-FCH for FFT-128.

#### [Change the following text as indicated]:

#### 8.4.4.7.4 RS-Zone prefix

The RS-Zone prefix is a data structure transmitted on R-FCH of a DL RS\_Zone. The RS-Zone prefix includes information regarding the location of the first RS\_Zone in the next frame and the information required for decoding R-MAP. Table XXX defines the format of RS\_Zone prefix.

Syntax	Size(bits)	Notes
RS_Zone_Prefix_format () {		
RS_Zone location	<u>8</u> 7	The field indicates the OFDM symbol index reference to the beginning of next frame in unit of 2-OFDM symbols
If(RS_Zone is PUSC zone) {		
Used_subchannel_bitmap	6	Bit #0: Subchannel group 0
		Bit #1: Subchannel group 1
		Bit #2: Subchannel group 2
		Bit #3: Subchannel group 3
		Bit #4: Subchannel group 4
		Bit #5: Subchannel group 5
<u>} else {</u>		
Reserved	<u>6</u>	Shall be zero
<u>}</u>		
R-MAP length	5	Length in unit of slot
FEC Code type and modulation type	<u>54</u>	0b0000 = QPSK (CTC) 1/2
		0b0001 = QPSK (CTC) 3/43/4
		0b0010 = 16-QAM (CTC) 1/2
		0b0011 = 16-QAM (CTC) 3/4
		0b0100 = 64-QAM (CTC) 1/2
		0b0101 = 64-QAM (CTC) 2/3
		0b01140 = 64-QAM (CTC) 3/4
		0b <del>100</del> 0 <u>111</u> = 64-QAM (CTC) 5/6
		$\underline{0b1000} = \underline{\text{QPSK}(\text{CC}) 1/2}$
		0b1001 = QPSK (CC) 3/4
		$\underline{0b1010 = 16-QAM(CC) 1/2}$
		0b1011 = 16-QAM (CC) 3/4
		0b1100 = 64-QAM (CC) 1/2
		0b1101 = 64-QAM (CC) 2/3
		<u>0b1110 = 64-QAM (CC) 3/4</u>
		Ob1001-Ob1111 reserved
Repetition_Coding_Indication	1	0: No repetition coding on R-MAP
		1: Repetition coding of 2 used on R-MAP

#### Table xxx-a: RS-Zone prefix format for all FFT sizes except 128

### Table xxx-b: RS-Zone prefix format for 128 FFT

Syntax	Size(bits)	Notes
RS Zone Prefix format () {		
Used subchannel indicator	1	0: Subchannel 0 is used for segment 0, Subchannel 1 is used for segment 1, Subchannel 2 is used for segment 2, 1: Use all subchannels

R-MAP length	5	Length in unit of slot
FEC Code type and modulation type	4	0b0000 = QPSK (CTC) 1/2
		$0b0001 = QPSK (CTC) \frac{3}{43}/4$
		<u>0b0010 = 16-QAM (CTC) 1/2</u>
		$\underline{0b0011} = 16 - QAM (CTC) 3/4$
		0b0100 = 64-QAM (CTC) 1/2
		<u>0b0101 = 64-QAM (CTC) 2/3</u>
		0b0110 = 64-QAM (CTC) 3/4
		0b0111 = 64-QAM (CTC) 5/6
		$\underline{0b1000} = \underline{QPSK} (CC) 1/2$
		0b1001 = QPSK (CC) 3/4
		$\underline{0b1010} = 16 \cdot \underline{QAM(CC) 1/2}$
		0b1011 = 16-QAM (CC) 3/4
		0b1100 = 64-QAM (CC) 1/2
		$\underline{0b1101} = 64 - QAM (CC) 2/3$
		$\underline{0b1110} = 64 - QAM (CC) 3/4$
		Ob1111 reserved
Repetition Coding Indication	<u>1</u>	0: No repetition coding on R-MAP
		1: Repetition coding of 2 used on R-MAP
reserved	<u>1</u>	Shall be zero
1		

## **RS\_Zone location**

An indicator regarding the location of RS\_Zone in the next frame. The first OFDM symbol in each frame is indexed as 0. The RS\_Zone location indicates the OFDM symbol index relative to the first OFDM symbol in next frame. The unit is 2-OFDM symbols.