| Project | IEEE 802.16 Broadband Wireless Access Working Group http://ieee802.org/16 > | | | |
|-------------------|---|---|--|--|
| Title | Non-transparent RS in Virtual Group | | | |
| Date Submitted | 2007-07-05 | | | |
| Source(s) | Kanchei (Ken) Loa, Yi-Hsueh Tsai, Yung-Ting Lee, Shiann Tsong Sheu, Hua-Chiang Yin, Youn-Tai Lee Institute for Information Industry 8F, No. 218, Sec. 2, Dunhua S. Rd., Taipei City 106, Taiwan | Voice: +886-2-27399616 Fax: +886-2-23782328 loa@ iii.org.tw | | |
| | Gamini Senarath Nortel 3500 Carling Avenue Ottawa, Ontario K2H 8E9 | gamini@nortel.com | | |
| Re: | IEEE 802.16j-07/019: "Call for Technica | al Comments Regarding IEEE Project 802.16j" | | |
| Abstract | This contribution proposes required changes in baseline document in order to accommodate the non-transparent RS in a virtual group. | | | |
| Purpose | Text proposal for 802.16j Baseline Document. | | | |
| Notice | This document does not represent the agreed views of the IEEE 802.16 Working Group or any of its subgroups. It represents only the views of the participants listed in the "Source(s)" field above. It is offered as a basis for discussion. It is not binding on the contributor(s), who reserve(s) the right to add, amend or withdraw material contained herein. | | | |
| Release | The contributor grants a free, irrevocable license to the IEEE to incorporate material contained in this contribution, and any modifications thereof, in the creation of an IEEE Standards publication; to copyright in the IEEE's name any IEEE Standards publication even though it may include portions of this contribution; and at the IEEE's sole discretion to permit others to reproduce in whole or in part the resulting IEEE Standards publication. The contributor also acknowledges and accepts that this contribution may be made public by IEEE 802.16. | | | |
| Patent Policy | The contributor is familiar with the IEEE-SA Patent Policy and Procedures: http://standards.ieee.org/guides/bylaws/sect6-7.html#6 and http://standards.ieee.org/guides/opman/sect6.html#6.3 . Further information is located at http://standards.ieee.org/board/pat . http://standards.ieee.org/board/pat . | | | |

Non-transparent RS in Virtual Group

Kanchei (Ken) Loa, Yi-Hsueh Tsai, Yung-Ting Lee, Shiann Tsong Sheu, Hua-Chiang Yin, Youn-Tai Lee Institute for Information Industry (III) Gamini Senarath Nortel

1. Introduction

In IEEE 80216j-06/026r4 section 6.3.9.16.3.1 RS grouping, it states that "when the virtual RS group include an MR-BS, all the RSs in the virtual group shall either transmit the same preamble as the MR-BS, FCH and MAP or they all do not transmit any preamble. When an MR-BS is not included in the virtual group, one of the RSs in the virtual group is a non-transparent RS and all the others shall either transmit the preamble, FCH and MAP of the said non-transparent RS or they all do not transmit preamble, FCH and MAP. The radio resources may be shared by these RSs for data burst transmission. The existence of the group is totally transparent to its MS(s)."

Even though each RS transmitting same preamble in a virtual RS group utilizes non-transparent frame structure and follow the procedures of non-transparent RS to obtain FCH, DL-MAP, UL-MAP DCD and UCD (for transmit in the next frame) from BS. But, for other operations such as MS network entry and MS CDMA ranging, the RS transmitting same preamble must follow the procedures defined for transparent RS. Therefore, this contribution proposes required changes in baseline document IEEE 802.16j-06/026r4 in order to accommodate the non-transparent RS in a virtual group.

In order to facilitate the incorporation of this proposal into IEEE 802.16j standard, specific changes to the baseline working document IEEE 802.16j-06/026r4 are listed below.

2. Spec Changes

[Insert the text in section 3 "Definitions" in line 11, page 5 as indicated:]

3.107 Non-transparent RS in virtual RS group: When a virtual RS group consists of non-transparent relays, a member RS transmitting the corresponding DL frame-start preamble, FCH, DLMAP/UL-MAP, and DCD/UCD of the assigned virtual RS group.

6.3.1.3 Addressing and connections for relay support

[Change the following text in the second paragraph in 6.3.1.3 in page 5 as indicated:]

RSs that broadcast a preamble, FCH, and DL Map shall be assigned a unique Base Station ID.

Non-transparent RSs which do not belong to a vitural RS group shall be assigned a unique Base Station ID. A virtual RS group having a preamble different from the MR-BS, shall be assigned a unique Base Station ID.

[Change the following subclause at page 135 as indicated]

6.3.9.16.3.1.1 MS network entry procedures Non-transparent RS in Virtual Group

Each RS group member shall monitor the CDMA ranging codes from subordinate nodes. If the group parent is not a member of the RS group, then RS group members shall follow the procedures in 6.3.9.16.1. If the group parent is a member of the RS group, then the RS group members other than the parent shall follow the procedure in 6.3.9.16.1, and the parent (if not MR-BS) shall follow the procedures in 6.3.9.16.2.

A non-transparent RS in virtual group shall be assigned Base Station ID based on section 6.3.1.3, and follow the procedures for Non-transparent RS (e.g., 1. Frame structure 2. Relaying messages and data), except for the following cases for which it shall follow the transparent RS procedures.

- 1. Network Entry
- 2. Handoff

| Project | IEEE 802.16 Broadband Wireless Access Working Group http://ieee802.org/16 > | | | |
|-------------------|---|--|--|--|
| Title | MAP IEs for Non-transparent RS Systems | | | |
| Date Submitted | 2007-07-05 | | | |
| Source(s) | Kanchei (Ken) Loa, Yi-Hsueh Tsai, Yung-Ting Lee, Hua-Chiang Yin, Shiann-Tsong Sheu, Youn-Tai Lee, Institute for Information Industry 8F, No. 218, Sec. 2, Dunhua S. Rd., | | | |
| | Taipei City 106, Taiwan | | | |
| Re: | IEEE 802.16j-07/019: "Call for Technical Comments Regarding IEEE Project 802.16j" | | | |
| Abstract | This contribution proposes MAP IEs in non-transparent RS systems | | | |
| Purpose | Text proposal for 802.16j Baseline Document. | | | |
| Notice | This document does not represent the agreed views of the IEEE 802.16 Working Group or any of its subgroups. It represents only the views of the participants listed in the "Source(s)" field above. It is offered as a basis for discussion. It is not binding on the contributor(s), who reserve(s) the right to add, amend or withdraw material contained herein. | | | |
| Release | The contributor grants a free, irrevocable license to the IEEE to incorporate material contained in this contribution, and any modifications thereof, in the creation of an IEEE Standards publication; to copyright in the IEEE's name any IEEE Standards publication even though it may include portions of this contribution; and at the IEEE's sole discretion to permit others to reproduce in whole or in part the resulting IEEE Standards publication. The contributor also acknowledges and accepts that this contribution may be made public by IEEE 802.16. | | | |
| Patent Policy | The contributor is familiar with the IEEE-SA Patent Policy and Procedures: http://standards.ieee.org/guides/bylaws/sect6-7.html#6 and http://standards.ieee.org/guides/opman/sect6.html#6.3 . Further information is located at http://standards.ieee.org/board/pat/pat-material.html and http://standards.ieee.org/board/pat/ . | | | |

MAP IEs for Non-transparent RS Systems

Kanchei (Ken) Loa, Yi-Hsueh Tsai, Yung-Ting Lee, Hua-Chiang Yin, Shiann-Tsong Sheu, Youn-Tai Lee Institute for Information Industry (III)

Introduction

In C80216j-07/255r1, a burst-based data forwarding scheme for transparent RS systems is proposed by defining new MAP IEs, namely DL-MAP IE with "DL Burst Transmit IE" and UL-MAP IE with "UL Burst Receive IE" in DL-MAP and UL-MAP sent by MR-BS. For a non-transparent RS, the RS broadcasts legacy MAPs (namely, DL-MAP and UL-MAP) in the first DL Access Zone and R-MAP if presented in the first DL Relay Zone that is in Tx mode. Under centralized scheduling, the legacy MAPs and R-MAPs are sent from MR-BS to the RS in the corresponding DL Relay Zone. The relaying scheme of legacy MAPs has been proposed in C80216j-07/257. Consequently, the same relaying scheme can also be applied to relay the R-MAP to the destining RS. Based on the relayed legacy MAPs and R-MAP received from MR-BS, the non-transparent RS is able to extract the information of downstream transmissions in the corresponding DL Access/Relay Zone and the information of upstream receptions in the corresponding UL Access/Relay Zone. From the viewpoint of burst-based data forwarding, the upstream bursts, a non-transparent RS received from its subordinated MS/RS(s) in the UL Access/Relay Zone within a frame, shall be transmitted by the RS in the corresponding UL Relay Zone to its superordinated station altogether. Therefore, the burst-based data forwarding can be easily achieved by only providing a non-transparent RS linkages between its downstream receptions and its downstream transmissions. Since the R-MAP must be decoded by a non-transparent RS in order to obtain the information of downstream receptions, the linkage information shall be included in the same R-MAP.

In order to elaborate that the burst-based data forwarding scheme proposed in C80216j-07/255 can be applied to non-transparent RS systems, the R-MAP IE with "RS-DL_Burst_Transmit_IE" proposed in C80216j-07/255 is first described in Tables 1 for the corresponding non-transparent RS to transmit data burst it received to its subordinated stations. Then an example of using the proposed MAP IE in R-MAP is given in Table 2. Moreover, two examples are given in Figures 1 & 2 to illustrate the proposed burst-based scheme for unicast and multicast data forwarding in non-transparent RS systems. Finally, in order to facilitate the incorporation of this proposal into IEEE 802.16j standard, specific changes to the baseline working document IEEE 802.16j-06/026r3 are listed below.

Table 1 R-MAP IE with "RS-DL_Burst_Transmit_IE"

| Syntax | Size | Notes |
|-----------------------------|----------|--|
| R-MAP_IE() | variable | |
| { | | |
| DIUC | 4 bits | 15 (Extended DIUC dependent IE) |
| RS_DL_Burst_Transmit_IE() { | | |
| Extended DIUC-2 | 8 bits | RS_DL_Burst_Transmit_IE = 0x0F |
| Length | 8 bits | Length = $3 + 2Nr1$ or $5+2Nr1+2Nr2$ |
| RCID | 8 bits | Reduced RS basic CID |
| Ns1 | 8 bits | The first IE number in associated DL-MAP the |
| 1981 | | RS shall relay in DL Access Zone |
| Nr1 | 8 bits | Number of IEs following the Ns1-th IE for RS |
| INII | o oits | transmitting to subordinated MSs |

| for $(n = 0; n < Nr1; n++)$ { | _ | |
|-------------------------------|---------|--|
| Relay burst length | 16 bits | Relay burst length (in unit of byte) |
| } | | |
| If (Length $> 3 + 2Nr1$) { | | |
| Ns2 | 8 bits | The first IE number in associated R-MAP the |
| 182 | 8 DILS | RS shall relay in the DL Relay Zone |
| NeO | 8 bits | Number of IEs following the Ns2-th IE for RS |
| Nr2 | 8 DILS | transmitting to subordinated RSs |
| for $(n = 0; n < Nr2; n++)$ { | Ξ | <u>_</u> |
| Relay burst length | 16 bits | Relay burst length (in unit of byte) |
| } | | |
| } | | |
| } | | |

Table 2a: Example of proposed scheme for RS1 in DL

| Table 2a: Example of proposed scheme for RS1 in DL | | | | | |
|--|---|------------------------|---|--|--|
| | Zone | MAP/ data region | MAP-IEs used to describe the zone(s) | Notes | |
| R51 | DL Access Zone (BS:Tx, RS1:Tx, RS2:Tx, MS:Rx) | DL-MAP | DL-MAP_IE ₁ () : : DL-MAP_IE _i () STC_Zone_IE DL-MAP_IE () STC_Zone_IE DL-MAP_IE () | MAP IEs for MS receiving from RS1 in DL access zone Indicate zone switch Describe 1 st DL relay zone Indicate zone switch Describe 2 nd DL relay zone | |
| | | | | | |
| | | | R-MAP_IE() | Data burst for RS1 itself, similar to legacy DL-MAP_IE(), with RS1 basic CID | |
| | | R-MAP (DL Part) | R-MAP_IE() with RS DL Burst Transmit IE for RS1 | RS1 is assigned to transmit data as indicated by (condensed) DL-MAP and (condensed) DL-R-MAP sent in regular DL data burst. The relaying data is described in following R-MAP_IE | |
| | | | R-MAP_IE() | Data burst for RS1 relaying, similar to legacy DL-MAP_IE(), with RS1 primary management CID | |

| | | Regular DL data burst for | (Condensed) DL-MAP | DL-MAP for RS1 sending to its subordinated MSs in first DL access zone of next frame |
|--------------------------|----------|-------------------------------|--|---|
| | | | (Condensed) R- MAP (DL Part) | R-MAP for RS1 sending to RS2 in next DL relay zone |
| Relay Zone (RS1:Tx | Relay (I | Roi | R-MAP_IE() | Data burst for RS2 itself with RS2 basic CID, similar to legacy DL-MAP_IE() |
| | | (DL Part) | R-MAP_IE() with RS DL Burst Transmit IE for RS2 | RS2 is assigned to transmit data as indicated by (condensed) DL-MAP sent in regular DL data burst. The relaying data is described in following R-MAP_IE |
| | ,RS2 :Rx | | R-MAP_IE() | Data burst for RS2 relaying with RS2 primary management CID, similar to legacy DL-MAP_IE() |
| | | Regular DL data burst for RS2 | (Condensed) DL- MAP | DL-MAP for RS2 sending to its subordinated MSs in DL access zone of next frame |

Table 2b: Example of proposed scheme for RS1 in UL

| | Zone | MAP/ data region | MAP-IEs used to describe the zone(s) | Notes |
|------|---|------------------------|---|---|
| R\$1 | UL Access Zone (RS1 :Rx , MS :Tx) | UL-MAP | UL-MAP_IE ₁ () : UL-MAP_IE _j () UL_Zone_IE UL-MAP_IE () UL_Zone_IE UL-MAP_IE () | Indicate zone switch Describe the UL relay zone(s) Indicate zone switch Describe the UL relay zone(s) |
| | 1st UL Relay Zone (RS1:Rx RS2:Tx) | R-MAP (UL Part) | R-MAP_IE() | MAP IE for RS2 transmitting to RS1, similar to legacy UL-MAP_IE |

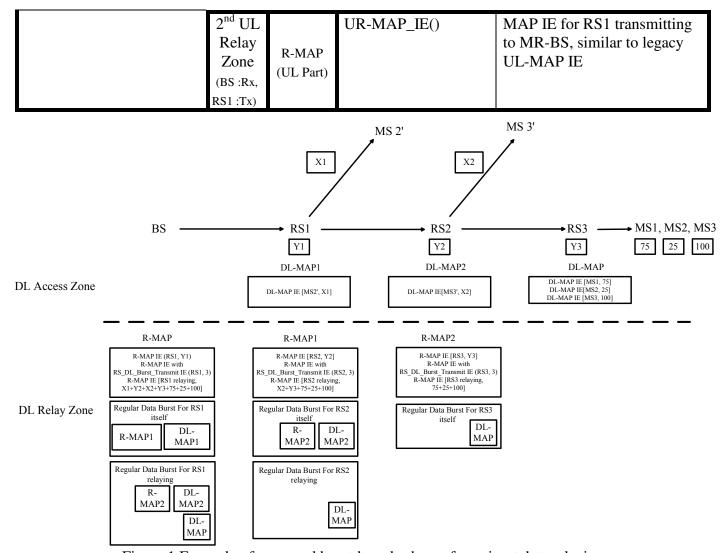


Figure 1 Example of proposed burst-based scheme for unicast data relaying

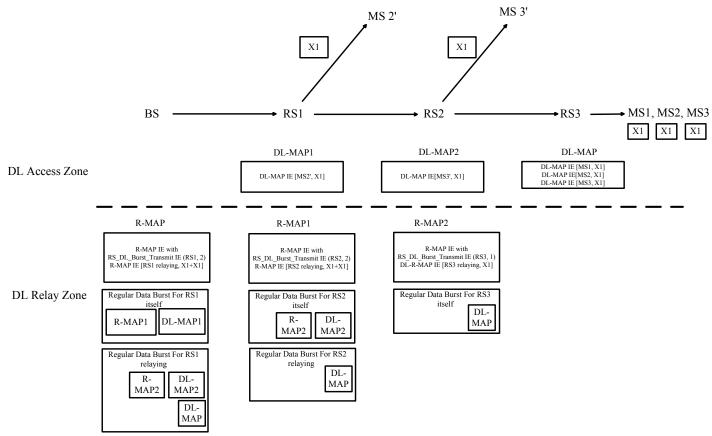
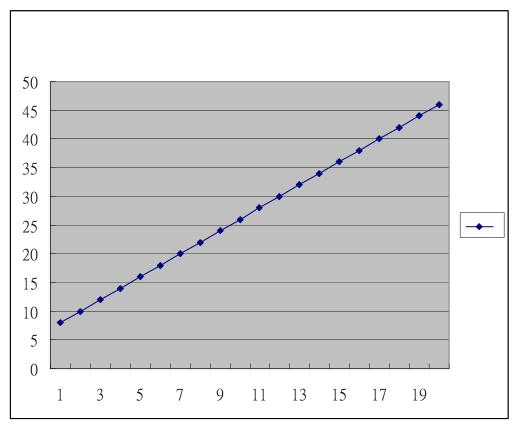


Figure 2 Example of proposed burst-based scheme for multicast data relaying

Overheads Analysis

The size of RS-DL_Burst_Transmit_IE in relay link is as follows Size of RS-DL Burst Transmit $IE = 6 + 2(Number\ of\ burst\ in\ access-link)$



Size of RS-DL_Burst_Transmit_IE v.s. serving numbers of burst

An example of 2-hops deployment of BS-RS are illustrated in Figure 2, and all users establish VoIP (voice over IP) service and each connection takes 134bytes (6-byte header + 128-byte voice) and transmitting by 64-QAM CC ¾; Both BS and RS transmit DL-MAP and UL-MAP by QPSK ½ with repetition 1. In the simulation, the max number of concurrent VoIP PDU pairs per MR-BS cell is 42, which is the same as one-hop deployment (no RS) or 2-hops deployment with PDU based forwarding schemes. The simulation also shows that burst-based data forwarding scheme for non-transparent RS increases aggregated overheads by less than 0.2% comparing with PDU based data forwarding schemes defined in the baseline document.

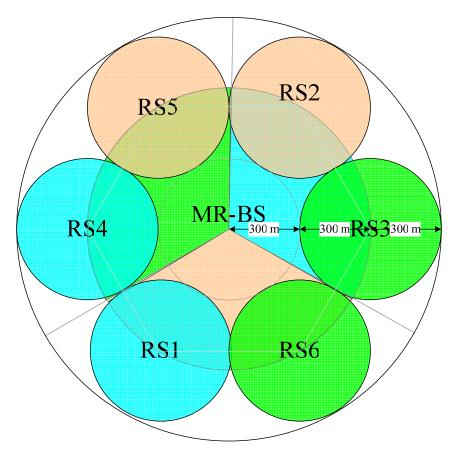


Figure-2 Two-hops Deployment (1×3×3 in Access Link/1×3×3 in Relay Link)

Text Proposal

6.3.3.8.2 Transmission using station CID

[Change the following text as indicated:]

[Author's Note: the difference from C80216j-07/255r1 is marked in red as indicated:]

The construction of MPDUs is the same as without relay. There are two schemes for RS to forward received data. One is the MPDU-based forwarding and the other is burst-based forwarding.

<u>In MPDU-based forwarding scheme</u>, <u>Tthe</u> forwarding of MPDUs by each RS is performed based on the CID<u>of MPDUs</u>. An RS is informed apriori about the next hop station during SF setup for a station CID. The inclusion of CID in DL_MAP is optional as it is without relay.

Optionally, under centralized scheduling, forwarding of MPDUs by each RS is performed based on burst described in MAP IEs, namely burst-based forwarding. The burst-based forwarding rules are encoded in the MAPs sent by MR-BS. Data bursts that are scheduled to be relayed by burst-based forwarding mechanism and destining to stations other than the receiving RS are described by MAP IEs with RS primary management CID. If burst-based forwarding is used for transparent RS, DL Burst Transmit IE and UL Burst Receive IE defined in 8.4.5.3.29, and 8.4.5.4.29, respectively, shall be used, where DL_Burst_Transmit_IE is used to describe DL data relaying information and UL_Burst_Receive_IE is used to describe UL data relaying information. If burst-based forwarding is used for non-transparent RS, RS-DL Burst_Transmit_IE defined in

8.4.5.3.30 shall be used, which is used to describe DL data relaying information.

8.4.5.3.2 DL-MAP extended IE format 8.4.5.3.2.2 DL-MAP extended-2 IE format

[Change Table 277c as indicated:]

Table 277c—Extended-2 DIUC code assignment for DIUC=14

| | d-2 DIOC code assignment for DIOC=14 |
|-----------------|--------------------------------------|
| Extended-2 DIUC | (hexadecimal) Usage |
| 00 | MBS_MAP_IE |
| 01 | HO_Anchor_Active_DL_MAP_IE |
| 02 | HO_Active_Anchor_DL_MAP_IE |
| 03 | HO_CID_Translation_MAP_IE |
| 04 | MIMO_in_another_BS_IE |
| 05 | Macro-MIMO_DL_Basic_IE |
| 06 | Skip_IE |
| 07 | HARQ DL MAP IE |
| 08 | HARQ ACK IE |
| 09 | Enhanced DL MAP IE |
| 0A | Closed-loop MIMO DL Enhanced IE |
| 0B-0D | Reserved |
| 0E | AAS_SDMA_DL_IE |
| 0F | Reserved |
| | RS-DL_Burst_Transmit_IE |

[Insert the following new subclause] 8.4.5.3.30 RS DL Burst Transmit IE format

Table xxx — RS DL Burst Transmit IE format

| Syntax | Size | Note |
|--------------------------------|---------|---|
| RS_DL_Burst_Transmit_IE() { | | |
| Extended DIUC-2 | 4 bits | $RS_DL_Burst_Transmit_IE = 0x0F$ |
| <u>Length</u> | 8 bits | Length = $3 + 2Nr1$ or $5+2Nr1+2Nr2$ |
| RCID | 8 bits | Reduced RS basic CID |
| <u>Ns1</u> | 8 bits | The first IE number in associated DL-MAP the RS shall relay in DL Access Zone |
| <u>Nr1</u> | 8 bits | Number of IEs following the Ns1-th IE for RS transmitting to subordinated MSs |
| for $(n = 0; n < Nr1; n++) $ { | Ξ | _ |
| Relay burst length | 16 bits | Relay burst length (in unit of byte) |
| 1 | | |
| If (Length $> 3 + 2Nr1$) { | | |
| No2 | 8 bits | The first IE number in associated R-MAP the |
| <u>Ns2</u> | | RS shall relay in the DL Relay Zone |
| <u>Nr2</u> | 8 bits | Number of IEs following the Ns2-th IE for RS transmitting to subordinated RSs |

| for (n = 0; n < Nr2; n++) | _ | Ξ. |
|---------------------------|----------------|--------------------------------------|
| Relay burst length | <u>16 bits</u> | Relay burst length (in unit of byte) |
| <u>}</u> | | |
| 1 | | |