Estimation of Initial Interference Matrix

IEEE 802.16 Presentation Submission Template (Rev. 8.3)

Document Number:

IEEE S802.16j-06/148

Date Submitted:

2006-11-09

Source:

Wei-Peng Chen

Chenxi Zhu

Ching-Fong Su

Jonathan Agre

Voice: +1 408 530 4622

E-mail: wei-peng.chen@us.fujitsu.com

Fax:

Fujitsu Laboratories of America

1240 E. Arques Avenue, M/S 345,

Sunnyvale, CA 95051, USA

Venue:

IEEE 802.16 Session #46, Dallas, USA

Base Document:

IEEE C802.16j-06/148 and URL http://ieee802.org/16/... C80216j-06_148.pdf>.

Purpose:

For discussion and approval of inclusion of the proposed text into the P802.16j baseline document.

Notice:

This document has been prepared to assist IEEE 802.16. It is offered as a basis for discussion and is not binding on the contributing individual(s) or organization(s). The material in this document is subject to change in form and content after further study. The contributor(s) reserve(s) the right to add, amend or withdraw material contained herein.

Release:

The contributor grants a free, irrevocable license to the IEEE to incorporate material contained in this contribution, and any modifications thereof, in the creation of an IEEE Standards publication; to copyright in the IEEE's name any IEEE Standards publication even though it may include portions of this contribution; and at the IEEE's sole discretion to permit others to reproduce in whole or in part the resulting IEEE Standards publication. The contributor also acknowledges and accepts that this contribution may be made public by IEEE 802.16.

IEEE 802.16 Patent Policy:

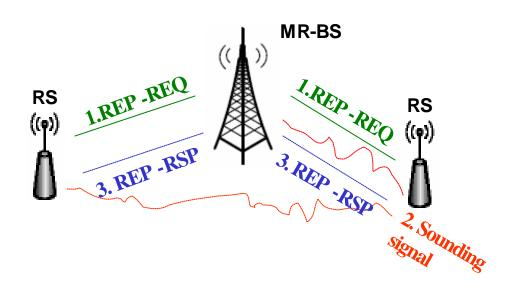
The contributor is familiar with the IEEE 802.16 Patent Policy and Procedures http://ieee802.org/16/ipr/patents/policy.html, including the statement "IEEE standards may include the known use of patent(s), including patent applications, provided the IEEE receives assurance from the patent holder or applicant with respect to patents essential for compliance with both mandatory and optional portions of the standard." Early disclosure to the Working Group of patent information that might be relevant to the standard is essential to reduce the possibility for delays in the development process and increase the likelihood that the draft publication will be approved for publication. Please notify the Chair mailto:chair@wirelessman.org as early as possible, in written or electronic form, if patented technology (or technology under patent application) might be incorporated into a draft standard being developed within the IEEE 802.16 Working Group. The Chair will disclose this notification via the IEEE 802.16 web site http://ieee802.org/16/ipr/patents/notices>.

Introduction

- Goal: Take advantage of resource reuse while mitigating interference
 - Resource reuse enhances system capacity, but causes potential interference
 - Resource reuse group could include combinations of access links and relay links
- Definition of "resource": one region in timefrequency 2D domain

Interference Measurements between RSs

- Step 1: MR-BS sends REP-REQ to RSs
- Step 2: Each RS sends Sounding signal sequentially
- Step 3: RSs send REP-RSP to MR-BS



Step 1: MR-BS Sends REP-REQ to RSs

• MR-BS sends a REP-REQ message to all RSs inside the same MR-cell

• When an RS receives REP-REQ, it expects to hear the Sounding zone allocation IE in the subsequent frames

((1)) MR-BS

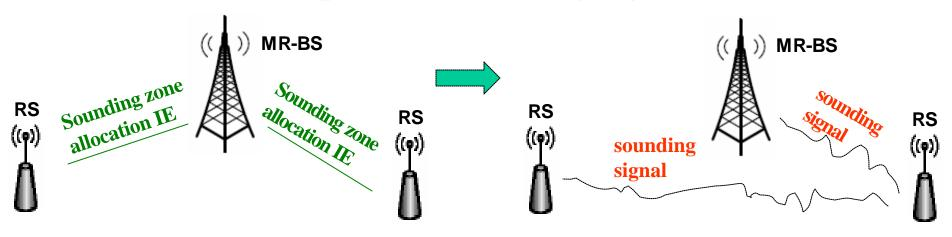
RS

REP-REQ RS sounding TLVs

Name	Type	Len	Value	
RS sounding #	1.9.1	1	RSs #, N _{RS} , participating in RS sounding measurement	
RS CID	1.9.2	N _{RS} *2	$RS(1) \dots RS(N_{RS})$ basic CID	
Report period	1.9.3	1	RS sends REP-RSP after the number of frames since receiving the REP-REQ	
RS sounding zone- specific RSSI request	1.10	1	Bit #1: RS reports RSSI on either all or partial subcarriers Bits #1-4: in multiples of 1/16 (range is [1/16,16/16])	


Step 2: RSs Send RS Sounding Signal

- MR-BS allocates a Sounding zone allocation IE (an exclusive transmission period) for an RS to send an RS sounding signal
- If the last bit (RS Sounding zone) in the Sounding zone allocation IE is enabled, one RS (indicated by its basic CID) transmits a sounding signal. All other RSs listen to the signal.
- MR-BS uses UL_Sounding_Command_IE to instruct RS how to compose RS sounding signal



Step 3: RSs send REP-RSP to MR-BS

- RSs send measurement results in REP-RSP to MR-BS after the report period (indicated in REP-REQ)
- Measurements include CINR (default) and RSSI (optional)



Name	Type	Len	Value
RS Sounding CINR Report	2.6	N _{RS}	CINR for each RS
RS Sounding RSSI Report	2.7	N _{RS}	RSSI ranging from –40 dBm (encoded 0x53) to –123 dBm (encoded 0x00)