| Project           | IEEE 802.16 Broadband Wireless Access Working Group <a href="http://ieee802.org/16">http://ieee802.org/16</a> >   |
|-------------------|---|
| Title             | Handover Optimization   |
| Date<br>Submitted | 2007-11-04  |
| Source(s)         | Shashikant Maheshwari, Yousuf<br>Saifullah, Haihong Zheng, Giovanni<br>Maggi, Aik ChindapolVoice:<br>E-mail:<br>  |
| Re:               | In response to LB26   |
| Abstract          | This contribution proposed bandwidth efficient HO optimization procedure to reduce HO interruption time.  |
| Purpose           | Accept the proposed specification changes on IEEE P802.16Rev2/D1.   |
| Notice            | <i>This document does not represent the agreed views of the IEEE 802.16 Working Group or any of its subgroups.</i> It represents only the views of the participants listed in the "Source(s)" field above. It is offered as a basis for discussion. It is not binding on the contributor(s), who reserve(s) the right to add, amend or withdraw material contained herein.  |
| Release           | The contributor grants a free, irrevocable license to the IEEE to incorporate material contained in this contribution, and any modifications thereof, in the creation of an IEEE Standards publication; to copyright in the IEEE's name any IEEE Standards publication even though it may include portions of this contribution; and at the IEEE's sole discretion to permit others to reproduce in whole or in part the resulting IEEE Standards publication. The contributor also acknowledges and accepts that this contribution may be made public by IEEE 802.16.  |
| Patent<br>Policy  | The contributor is familiar with the IEEE-SA Patent Policy and Procedures:<br><a href="http://standards.ieee.org/guides/bylaws/sect6-7.html#6">http://standards.ieee.org/guides/bylaws/sect6-7.html#6</a> and<br><a href="http://standards.ieee.org/guides/opman/sect6.html#6.3">http://standards.ieee.org/guides/opman/sect6.html#6</a> .<br>Further information is located at <a href="http://standards.ieee.org/board/pat/pat-material.html">http://standards.ieee.org/guides/opman/sect6.html#6</a> .<br>Further information is located at <a href="http://standards.ieee.org/board/pat/pat-material.html">http://standards.ieee.org/guides/opman/sect6.html#6.3</a> .<br>Further information is located at <a href="http://standards.ieee.org/board/pat/pat-material.html">http://standards.ieee.org/guides/opman/sect6.html#6.3</a> . |

# **Handover Optimization**

Shashikant Maheshwari, Yousuf Saifullah, Haihong Zheng, Giovanni Maggi, Aik Chindapol Nokia Siemens Networks

## Introduction

In IEEE 802.16e-2005, different types of Handovers are defined: 1) Hard Handover 2) FBSS and 3) MDHO. WiMAX Mobile Profile only mandate Hard Handover support in BS and MS. Hard Handover is the simplest type of HO where MS disconnects from the serving BS and reconnects at the target BS. MAC Management messages are used to perform the BS switching. This process creates interruption for data transmission. Current specification defines many optimizations in order to reduce the HO interruption time. Even with all the HO optimization features for Hard Handover like

- Complete MS context transfer from Serving BS to Target BS
- Use of association levels for neighbor scanning
- Use of action time and dedicated allocation at the target BS using fast ranging IE

TargetBS and MS is still required to exchange RNG-REQ and RNG-RSP messages to complete the MS network entry and allocate new CIDs. Therefore, HO interruption time still could be higher. Figure 1 shows the full-optimized HO procedure as defined in IEEE 802.16e-2005.

#### IEEE C80216maint-07/058

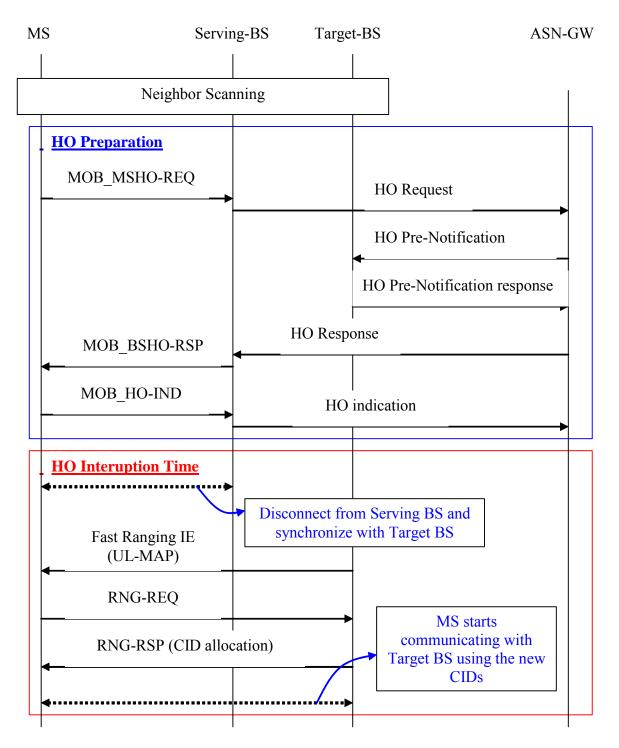


Figure 1: Fully optimized Handover procedure

This contribution proposed bandwidth efficient HO optimization procedure to reduce HO interruption time.

## **Proposed Remedy**

This contribution proposes to remove the exchange of RNG-REQ and RNG-RSP messages during the network re-entry when HO is fully optimized and action time and fast\_ranging\_IE are used. We propose performing

CID update for Basic CID through fast\_ranging\_IE and implicit CID mapping for remaining CIDs i.e primary, secondary and transport CIDs. Figure 2 described the message flow for the proposed scheme.

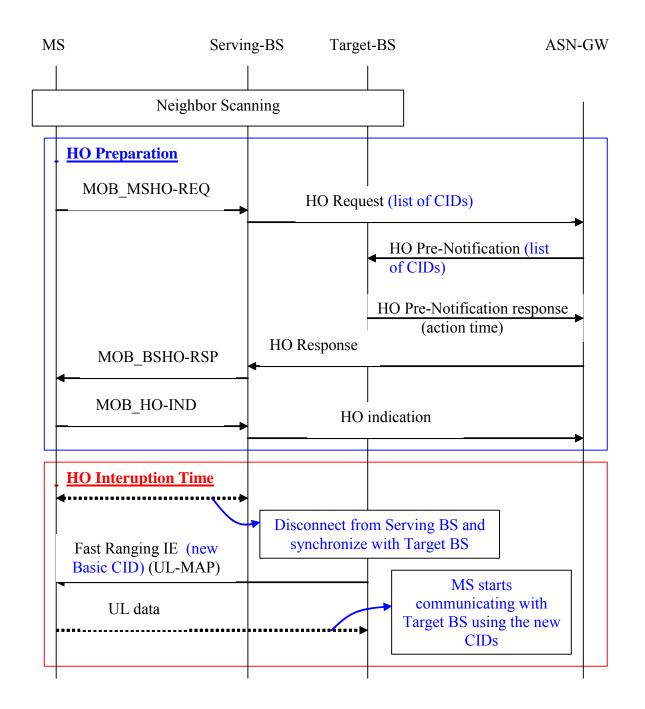


Figure 2: proposed Handover enhancement for Latency and overhead reduction

The proposed scheme is explained below:

- BS allocates contiguous range of CIDs to MS.
  - 16 bits CID is split into 12 bit and 4 bit region. That will give 16 CIDs for MS. First, second and third CIDs represents Basic, primiary and secondary CIDs and remaining CIDs are transport CIDs. BS allocate transport CID from the MS CID range. Basic CID consists of 12 bits + 4 bits

(which is all zeros).

- Basic CID allocation during Handover procedure
  - For a faster handover, Fast Ranging IE is sent anyway from the BS
  - Serving BS transfers the old CIDs along with the MS service flow context to Target BS.
  - Modify Fast Ranging IE to include 12 bit Basic CID assigned by the target BS.
    - Use reserved bits in the Fast Ranging IE to indicate the presence of the new CIDs for REV2 capable MS
    - When target BS does not receive the response in the allocation given by Fast\_ranging\_IE.
      Target BS can de-allocate CIDs. No additional timer or message is required.
- Implicit CID mapping
  - When MS receives the new Basic CID, it maps the other CIDs according to the offset it has with old Basic CID. Please see figure 3 for example.
- When MS receives the UL allocation using Fast\_ranging\_IE, MS start UL transmission using new CIDs allocated by fast ranging IE.
  - If MS has UL data to send, MS transmits encrypted UL data. The targetBS validates the MS identity when decryption of UL data is successful.
  - If MS does not have UL data to send or encryption is off, it sends the extended sub-header (defined in spec change section) that contain the HMAC/CMAC tuple. MS generates the HMAC/CMAC tuple on the MAC address and send only the HMAC/CMAC tuple in the extended sub-header.

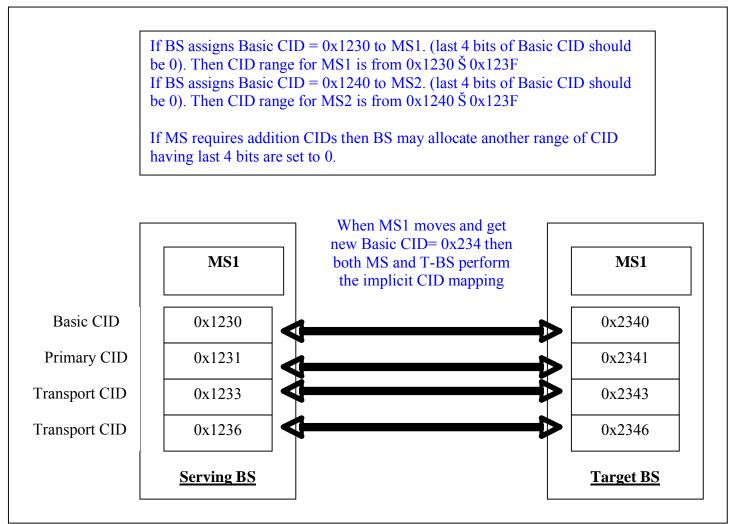


Figure 3: Implicit CID mapping

## Advantages:

- No need to assign CIDs except Basic CID, therefore CID update TLV is not required.
- No CID pre-allocation is required therefore reduces the size of HO messages,
- Propose to remove RNG-REQ and RNG-RSP messages therefore reduce the number of messages exchanges and increase the HO success probabilities.
- Reduced Overhead and HO latency.
- Basic CID is assigned using Fast\_ranging IE therefore more reliable.
- No timer or message is required to de-allocate the CIDs if MS is not handing over to target BS.

## Spec Changes

### [Insert the following para on Page 47 line 41 as shown below]

Implicit CID allocation may be done for each MS as shown in Table 598. An MS is assigned a basic CID, which serves as an index for allocating primary, secondary and transport CID. For example, if an MS is assigned a Basic=0x1000, then its primary CID, secondary and transport CID range will be 0x1001, 0x1002-0x100F.

### [Change the following text on Page 77 line 53 (Table 480) as shown below]

| Syntax         | Name                 | Extended subheader body | Description            |
|----------------|----------------------|-------------------------|------------------------|
|                |                      | size                    |                        |
| <u>5</u>       | <u>Authenticatio</u> | variable                | <u>See 6.3.2.2.7.9</u> |
|                | <u>n code</u>        |                         |                        |
|                | extended             |                         |                        |
|                | subheader            |                         |                        |
| <u>65</u> -127 | Reserved             | -                       | -                      |

## Table 480— Description of extended subheaders types (UL)

### [Insert the following para on Page 81 line 26 as shown below]

### 6.3.2.2.7.9 Authentication Code extended subheader

This subheader is sent from the MS containing CMAC/HMAC tuple as in Table 601/603. The CMAC/HMAC digest is calculated over the MAC address.

### [Insert the following para on Page 474 line 55 as shown below]

If all the MS service and operational context information are obtained over the backbone network, including CIDs, the target BS may skip all the re-entry management messages including RNG-RSP. The target BS may send new basic CID to the MS in the Fast\_Ranging\_IE (see 8.4.5.4.21). Using implicit CID allocation, the MS and target BS shall determine the primary and secondary/transport CIDs for the MS. If the target BS can allocate the same basic CID as was on the serving BS, it may not send new CID in the Fast\_Ranging\_IE. The MS shall skip sending RNG-REQ and send encrypted data in the allocation provided by the Fast Ranging IE. The ciphertext message authentication code (7.5.1.2) provides authentication of the MS. If the MS doesn't have any data, it sends authentication code extended subheader (6.3.2.2.7.9).

|                      |                                  | <u>Table 598 – CIDs</u>                     |
|----------------------|----------------------------------|---|
| Transport; Secondary | 2m+1 – <u>n<del>0xFE9F</del></u> | For the secondary management connection,    |
| Management           |                                  | the same value is assigned to both the DL   |
|                      |                                  | and UL connection.                          |
| Implicit CIDs        | <u>n – 0xFE9F</u>                | This range is used for implicit CID         |
|                      |                                  | allocation. MS is assigned a Basic CID that |

### [Change the table 598 on Page 1144 as shown below]

| serves as an index for allocating other CIDs. |
|---|
|---|

| [Change table 480 on Page 916]       |            |  |
|--------------------------------------|------------|--|
|                                      |            | FDMA Fast Ranging IE format                        |
| Syntax                               | Size (bit) | Notes  |
| Fast_Ranging_IE() {                  |            |  |
| Extended UIUC                        | 4          | $Fast_Ranging_IE() = 0x09$                         |
| Length                               | 4          |  |
| HO ID indicator                      | 1          | 0: MAC Address is present                          |
|                                      |            | 1: HO ID is present                                |
| Basic CID Included                   | 1          | 0: Basic CID is not included                       |
|                                      |            | 1: Basic CID is included                           |
| Reserved                             | <u>67</u>  | Shall be set to zero                               |
| if (HO ID indicator == 1) {          |            |  |
| HO ID                                | 8          |  |
| } else {                             |            |  |
| MAC address                          | 48         | MS MAC address as provided on the RNG-             |
|                                      |            | REQ mes-sage on initial system entry               |
| }                                    |            |  |
| UIUC                                 | 4          | UIUC $\neq$ 15. A four-bit code used to define the |
|                                      |            | type of UL access and the burst type associated    |
|                                      |            | with that access.                                  |
| Duration                             | 10         | In OFDMA slots (see 8.4.3.1)                       |
| Repetition coding indication         | 2          | 0b00: No repetition coding                         |
|                                      |            | 0b01: Repetition coding of 2 used                  |
|                                      |            | 0b10: Repetition coding of 4 used                  |
|                                      |            | 0b11: Repetition coding of 6 used                  |
|                                      |            |  |
| <u>If (Basic CID Included ==1) {</u> |            |  |
| Basic CID                            | <u>12</u>  |  |
| <u>}</u>                             |            |  |

#### [Change table 480 on Page 916 line 4 as shown below] ъ

### [Change the table in 11.7.25 (Page 1208, line 33) as shown below]

| _ <u>Bit 1</u> | 9: Authtentication code extended subheader |
|----------------|--|
| Bits           | <del>1920</del> –23: Reserved              |