Performance Evaluation of S-FBCH

IEEE 802.16 Presentation Submission Template (Rev. 9)

Document Number:

IEEE S80216m-09/2634

Date Submitted:

2009-11-18

Source:

Hwasun Yoo, Minho Jang, Voice: +82-31-279-4983

Samsung Electronics Co., Ltd E-mail: hwasun.yoo@samsung.com

Venue:

Session #64, Atlanta, USA

Re:

Letter Ballot Recirc #30a

Base Contribution:

IEEE C80216m-09/2634r1

Purpose:

To be discussed and adopted by TGm

Notice:

This document does not represent the agreed views of the IEEE 802.16 Working Group or any of its subgroups. It represents only the views of the participants listed in the "Source(s)" field above. It is offered as a basis for discussion. It is not binding on the contributor(s), who reserve(s) the right to add, amend or withdraw material contained herein.

Release:

The contributor grants a free, irrevocable license to the IEEE to incorporate material contained in this contribution, and any modifications thereof, in the crea tion of an IEEE Standards publication; to copyright in the IEEE's name any IEEE Standards publication even though it may include portions of this contribution; and at the IEEE's sole discretion to permit others to reproduce in whole or in part the resulting IEEE Standards publication. The contributor also acknowledges and accepts that this contribution may be made public by IEEE 802.16.

Patent Policy:

The contributor is familiar with the IEEE-SA Patent Policy and Procedures:

< http://standards.ieee.org/guides/bylaws/sect6-7.html#6> and < http://standards.ieee.org/guides/opman/sect6.html#6.3>.

Performance Evaluation Results for S-FBCH

November, 2009

Hwasun Yoo and Minho Jang

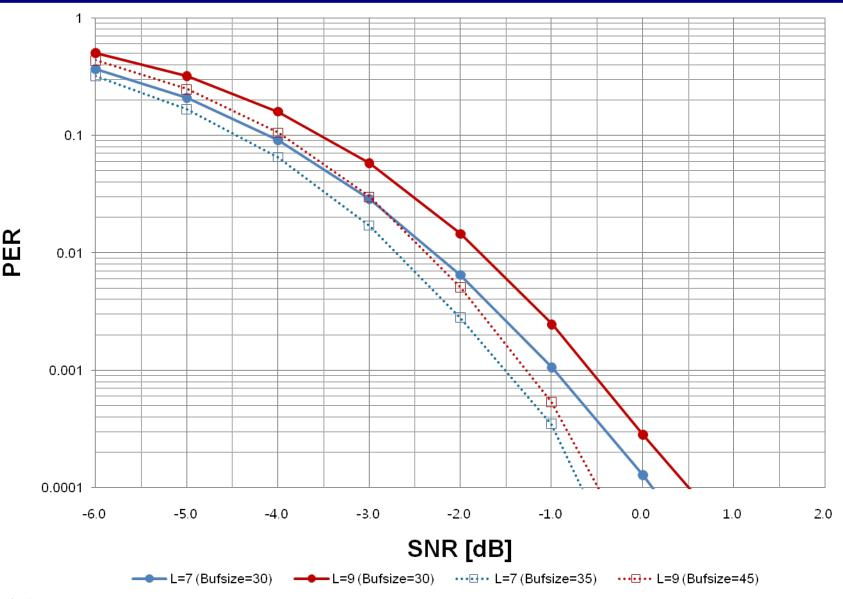
Samsung Electronics

S-FBCH Buffer Size

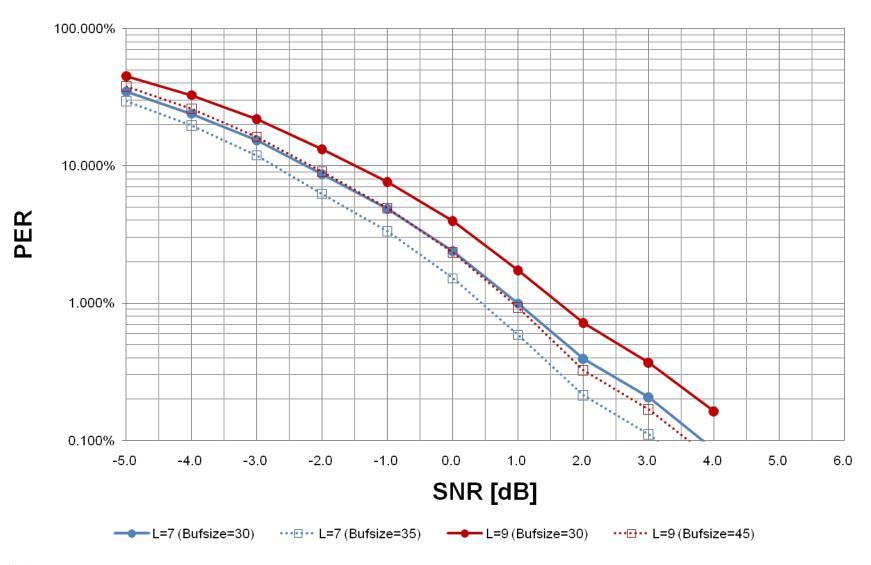
Motivation

- In D2 text, the mother code rate for TBCC is 1/5
 - K_{bufsize} is used to control its code rate
- S-FBCH's code rate is higher than 1/5
 - Generally, the coding gain is greater than the repetition gain
 - Need to find the proper value for $K_{bufsize}$
- The pilots for S-FBCH need to be boosted but their boosting level is not defined yet

Buffer Size Comparison (AWGN)

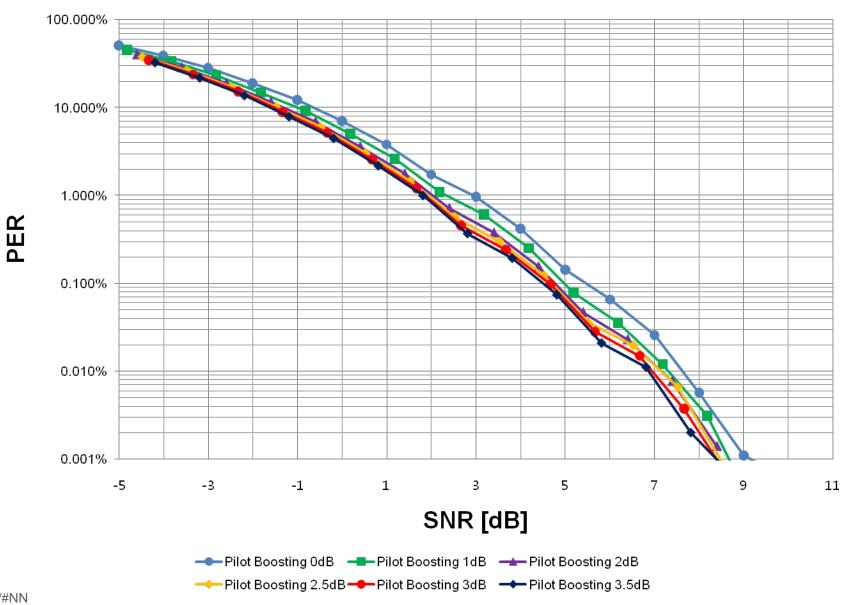


Buffer Size Comparison (Ped-B 3km/h)

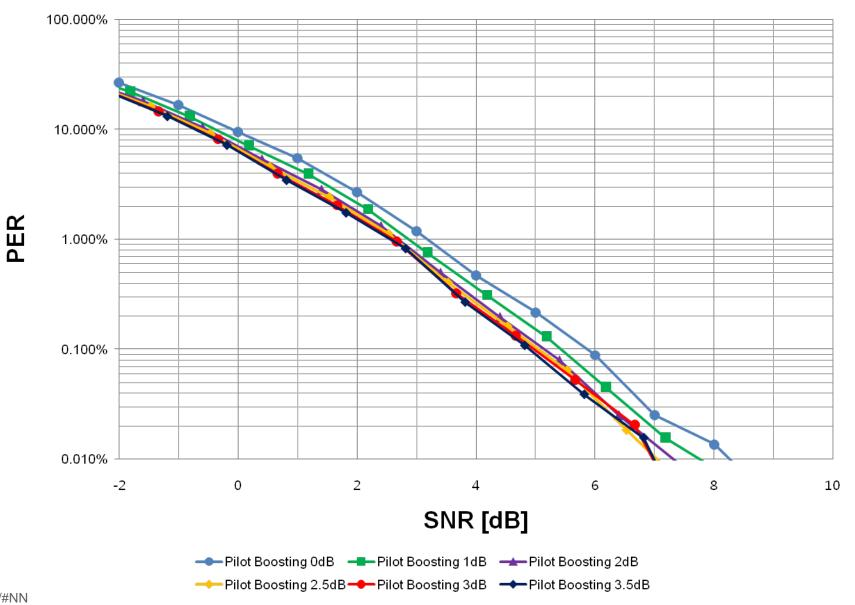


S-FBCH Pilot Boosting Level

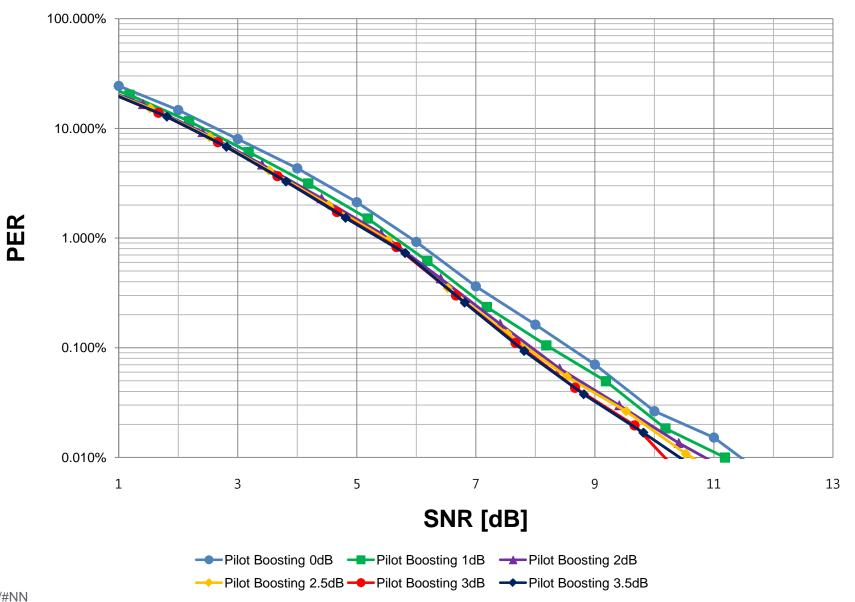
Pilot Boosting Level, L=7, Ped-B 3km/h



Pilot Boosting Level, L=12, Ped-B 3km/h



Pilot Boosting Level, L=24, Ped-B 3km/h



Conclusion

From the simulation results, we can conclude that

• In case of the small information size, $K_{bufsize} = 5L$

■ The pilot boosting level is given as 3dB

Simulation Environments

Parameter	Setting
S-FBCH	P802.16m / Draft 2
Channel Bandwidth	10 MHz
FFT Size	1024
Antenna Configuration	1 Tx / 2 Rx
Channel Model	AWGN / Ped-B 3km/h
Number of Information Bit	7 bits / 9 bits / 12bits / 24bits
Structure	3 distributed FMTs
Pilots allocated in Each FMT	2
Channel Coding	TBCC
Modulation	QPSK
TBCC Encoding Output	60
Pilot Boost	Variable (Default : 3 dB)

Text Proposal

15.3.9.2.1.2 Secondary fast feedback control channel

The SFBCH is comprised of 3 distributed FMTs with 2 pilots allocat ed in each FMT. Pilot sequence are modulated as [1 1 1 1 1 1] w ith <u>3dB</u> pilot boosting.

The SFBCH symbol generation procedure is as follows. First, the SF BCH payload information bits are encoded to *M* bits using the TBCC encoder described in <<15.3.12.2>>.

The values of parameters L and M are set to l and 60, respectively. The value of should be set as Equation (257)

$$K_{bufsize} = \begin{cases} 30 & (l = 7, 8, 9) \\ 5l & (l = 10, 11) \\ 60 & (12 \le l \le 24) \end{cases}$$

$$K_{bufsize} = \begin{cases} 5l & (7 \le l \le 11) \\ 60 & (12 \le l \le 24) \end{cases}$$